



The Listing Department,
BSE Limited,
Phiroje Jeejeebhoy Towers,
25<sup>th</sup> Floor, Dalal Street,
Mumbai – 400001

BSE SCRIP Code: 500112

CC/S&B/AND/2025-26/224

The Listing Department,
National Stock Exchange of India Limited,
Exchange Plaza, 5<sup>th</sup> Floor, C / 1, 'G' Block,
Bandra Kurla Complex, Bandra (East),
Mumbai – 400051

NSE SCRIP Code: SBIN

26.06.2025

Madam/Sir,

#### Sustainability Report FY25 with GRI logo Revised Business Responsibility and Sustainability Report (BRSR) FY25

In furtherance to our letter no. CC/S&B/AND/2025-26/123 dated 21.05.2025, we submit the revised Sustainability Report FY25 with GRI logo. Annexure submitted as under:

- 1. Changes in the revised BRSR Annexure A
- 2. GRI Content Index Annexure B.

This is for your information and record.

Yours faithfully,

(Aruna N Dak)
DGM (Compliance & Company Secretary)

Encl: A/a



### Sustainability Report 2024-25

# **VIKSIT BHARAT**

Resilient Sustainable Inclusive



### RESILIENT BUILDING BLOCKS




































#### Viksit Bharat - Resilient | Sustainable | Inclusive

Viksit Bharat 2047 is the vision to make India a developed nation by 2047, the 100th year of Independence. The vision encompasses various aspects of development such as economic growth, social progress, environmental sustainability and good governance. State Bank of India (SBI), the largest and oldest public sector Bank in India, has been instrumental in driving India's economic growth, supporting financial inclusion and empowering millions. SBI's commitment is deeply rooted in its mission to drive economic progress while ensuring that the benefits of development reach every corner of society.

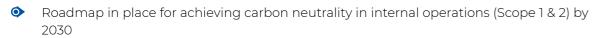
#### SBI's focus areas



The Government of India's vision of Viksit Bharat is built on four pillars – Garib (Poor), Yuva (Youth), Annadata (Farmers) and Naari (Women) – and SBI facilitates to empowering each of these groups through transformative initiatives that pave way for a sustainable, inclusive and resilient India.

#### Sustainable





- Green Club initiative to engage employees and stakeholders in its mission to achieve carbon neutrality
- Policy on financing Renewable Energy (RE) projects, sustainability-linked loans, green deposits and ESG Financing Framework
- 61,400 MTCO<sub>2</sub>e GHG emissions avoided due to Renewable Energy usage in FY 2024-25
- ₹ 76,736 crore of RE financed in FY 2024-25

Target to achieve Net Zero (Scope 1,2 and 3) by 2055

- Development of products and services which have positive environmental and social impact
- Paperless loan processing
- End-to-end digital loan products
- Annual targets for energy efficiency initiatives and resource management such as green building certification
- Prioritising financing renewable energy, clean technologies and sustainable agricultural practices

#### **Inclusive**

- Affordable loan and insurance schemes such as PMJDY, PMJJBY, PMSBY, APY to unbanked and lower income groups
- Skill development and training through Rural Self-employment Training Institutes
- OSR initiatives focussing on rural and slum area development, women empowerment and financial inclusion
- Financing Farmer Producer Organisations (FPOs), agri and agri-allied activities
- Schemes for women entrepreneurs such as SBI Asmita, Swayam Siddha Saral & Nari Shakti etc.
- Human capital strategy focusing on fostering inclusive and diverse workforce
- Deployment of ₹ 610.77 cr on community initiatives with ~65 lakh beneficiaries during FY 2024-25
- Support to MSMEs through financing and skill upgradation
- Ollateral free loans under Mudra to micro enterprises

#### Resilient



- Independent risk assessment, monitoring and control functions
- Robust sustainability governance structure
- Business Continuity and Operational Resilience Policy for ensuring seamless operations without disruptions
- Portfolio and investment diversification
- Strong capital base
- Investment in efficient and secure technology to improve operations and protect from cyber threats
- Customer data security and privacy
- Independent Compliance vertical and strong compliance culture
- Ethical lending practices ensuring transparency, fairness and customer centric policies





## **Table of Contents**

About the Report	6
Sustainability Highlights	8
Awards and Accolades	10
Leadership Insights	12
About the Bank and Manufactured Capital	20
Responsible Banking	26
Strategy	36
Approach to Governance	42
Value Creation Model	60
Stakeholder Engagement and Materiality Assessment	62
SBI's Contribution to UN SDGs	88
Financial Capital	90
Intellectual Capital	94
Natural Capital	110
Human Capital	124
Social Capital	146
Business Responsibility and Sustainability Reporting (BRSR)	188
Assurance Statement of BRSR Core	256
Assurance Statement of GRI and DJSI disclosures	263
Content Index - GRI, TCFD, SASB	268
Glossary of Abbreviations	280

### **About the Report**

State Bank of India is pleased to present its 10th Sustainability Report.

The report reflects SBI's continued commitment to responsible banking, environmental stewardship and inclusive growth integrating Environmental, Social, and Governance (ESG) factors across operations, portfolio, and value chain. With transparent disclosures & impactful actions, The Bankis committed to driving meaningful change, mitigating Climate risk, uplifting communities and aligning our operations with India's sustainability goals.

#### **Reporting Guidelines and Principles**

Our disclosures presented in this report are prepared in accordance with global standards and frameworks such as:

- GRI Sustainability Reporting Standards
- Integrated Reporting <IR> framework (part of the International Financial Reporting Standards (IFRS) Foundation)
- Sustainability Accounting Standards Board (SASB)
- United Nations Sustainable Development Goals (UN SDGs)
- Task Force on Climate-related Financial Disclosures (TCFD)

The Business Responsibility and Sustainability Report (BRSR) is included in this report which has been prepared in accordance with the updated SEBI guidelines, aligning with the nine principles of the National Guidelines on Responsible Business Conduct (NGRBC).

#### **Scope and Boundary**

The non-financial disclosures presented in this report cover SBI's activities and progress on a standalone basis for the reporting period FY 2024-25, i.e., April 1, 2024 to March 31, 2025. The report covers SBI's domestic and international operations, which include the Corporate Centre establishment in Mumbai and establishments in various geographies across India and 244 overseas offices. There are no significant changes to the organisation or its supply chain during the reporting period. For environmental KPIs [Greenhouse Gas

(GHG) emissions, energy, water, waste], the reporting boundary encompasses only the Bank's domestic operations.

#### Materiality

This report contains information on the key material issues that have a significant impact on the Bank's operations, are relevant to all its stakeholders and are relevant to its value creation process. The 15 ESG material topics for FY 2024-25 have been kept the same as the ones identified in the previous fiscal year as there has been no significant change in the internal/external activities or business relationships of the Bank.

#### **Approach of the Report**

The report focuses on SBI's key concerns, its strategy, risk management approach and governance structure within its operating environment. The same approach has been adopted as in the previous year highlighting various aspects of the Bank's business model, including its financial, manufacturing, intellectual, human, social, and natural capitals. Prepared by a collaborative, interdisciplinary team led by the Chief Sustainability Officer, the report consolidates contributions made by different business units and control and support functions across the Bank. The content of this report has been reviewed and approved by the Board of Directors.

#### Restatement

There were no restatements of information provided in this report for the reporting period.

#### **Assurance**

This report has obtained 'Reasonable Assurance' for 'BRSR Core' indicators by Rama K. Gupta & Co. (Bank's Statutory Central Auditor), an independent third party. Some of the select non-financial disclosures have been assured by M/s RGN Price & Co. under the 'Limited Assurance' category.

#### **Precautionary Principle**

SBI has a robust policy framework, including its Sustainability and Business Responsibility (BR) Policy, which guides its overall ESG initiatives. The Bank has implemented mechanisms to identify and manage significant risks. The Bank's approach to mitigating risks and managing its economic, environmental and social performance is also communicated to its stakeholders.

#### **Advisory Statement**

The report contains forward-looking statements that define SBI's plans and expectations, based on rational assumptions and previous performance. They depend on developments in the industry, changes in the macroeconomic conditions, government regulations, laws and other incidental factors. The statements must not be used as an assurance of the Bank's future performance, as the underlying assumptions may change significantly.

#### **Contact Us**

SBI maintains open channels of communication and welcomes feedback and suggestions from its stakeholders. For any queries, questions or information related to this report, stakeholders can write to the Bank at investor.complaints@sbi.co.in.



6

### Sustainability Highlights

#### **Manufacturing Capital**



22,937 Domestic branches

63,791

Total ATMs

(including ADWMs)



244 overseas

offices



New brick and mortar branches opened in FY25

422



36.10%

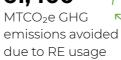
Domestic branches in rural areas

Green Channel Counter (GCC) terminals installed

12,346

For more information, please refer to Page 20

61,400



>46 MWp

Captive RE capacity

**Natural Capital** 



>38 GW

Capacity of renewable energy financed



61

IGBC-certified green buildings



>16 lakh

Trees planted in FY 2024-25

**Human Capital** 

65,148

Women in

workforce



₹ 76,736 Cr

Renewable energy financed portfolio

For more information, please refer to Page 110

#### **Financial Capital**



₹70.901 Cr



₹53,82,190 Cr



₹41,63,312 Cr





19.87% Return on Equity



₹79.44

Earnings per Share



60.21 hours

Average training hours per full-time employee

For more information, please refer to Page 124

2,36,226

Total workforce

(including employees

posted in foreign offices)



5.831 Employees with disabilities

99.82%

Employees covered

under medical benefits

100%

Retention rate

For more information, please refer to Page 90

#### **Intellectual Capital**



92.52 lakh

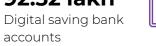
1.75 lakh

trained through

cybersecurity

e-lesson on IS and

Employees



>8.77 Cr Registrations on



98% Digital transactions





analytical leads

through



380.39 lakh

Number of pages saved through various paperless journeys

For more information, please refer to Page 94

#### **Social Capital**



₹ 610.77 Cr



52 Cr+







aspirational districts



95.97%

Customer Complaint Resolution Rate in FY25



Net Promoter Score at Bank Level (NPS)

94%

For more information, please refer to Page 146

### Awards and Accolades

SBI's enduring commitment to integrating economic, social and environmental considerations remains a cornerstone of its strategy, bolstered by the Bank's resilience amid evolving challenges. This unwavering dedication to sustainable excellence has been acknowledged through several distinguished awards, affirming the Bank's diligent efforts. As SBI continues to prosper, these recognitions will serve as an impetus, reinforcing the Bank's commitment towards a sustainable future.



SBI Awarded **"Best Digital Bank Award"** By FE India's Best Banks Awards 2024



Award for **"Contribution by enabling Institution"** at, Global Inclusive Finance
Summit, Delhi



**EASE 6.0 CITATION WINNERS** – Top PERFORMING Bank



SBI Ranked **4**<sup>th</sup> **Most Trustworthy Bank Globally** by Newsweek for the year 2024



**Best Bank in India 2024** by Global Finance Magazine



SBI Recognised among the **"World's Best Trade Finance Providers 2025"** by the Global

Finance Magazine, New York



9th DIGIXX Awards 2025; Brand of the Year – GOLD; Best Short Video Campaign – GOLD



SBI Ranked "5th Strongest Indian Brand 2024" by Brand Finance India 100 2024



SBI awarded with "Best Bank in MSME Lending"



SBI Awarded **"Best Bank- India"** in the Global Finance World's Best Bank Awards 2024

### **Leadership Insights**

### Message from the Chairman

#### Challa Sreenivasulu Setty

Chairman, SBI



Dear Stakeholders,

It is my privilege to present State Bank of India's Sustainability Report for FY 2024-25, which is our tenth report since 2015-16. SBI as an institution has been an epitome of trust, progress and nation-building for generations. In the present era of transformative changes, traditional focus areas such as shareholder value have been expanded to encompass broader environmental and social challenges so as to remain resilient.

At SBI we are committed to integrating environmental stewardship, social responsibility, and strong governance into our core business strategies, ensuring that our business activities result in empowering communities and drives development

supporting India in its journey towards an inclusive and sustainable Viksit Bharat, a comprehensive vision that recognizes the importance of economic growth, inclusion and sustainability in every sense of the word.

The report highlights our achievements, challenges and ongoing journey towards sustainability and resilience in our operations and reflects our dedication to creating lasting value for all our stakeholders. It has been prepared in alignment with the GRI Sustainability Reporting Standards, Task Force on Climate-related Financial Disclosures (TCFD), and Sustainability Accounting Standards Board (SASB) frameworks, as well as the Securities and Exchange Board of India's (SEBI) Business Responsibility and Sustainability Reporting (BRSR) guidelines,

showcasing our continued commitment towards transparency and leadership in ESG initiatives and disclosures.

As one of the fastest growing economies, India has to play a pivotal role in global efforts to combat climate change. The nation has set ambitious targets of achieving netzero emissions by 2070, balancing growth and sustainability. The Union Budget 2025-26 strongly supports India's clean energy transition with increased funding for flagship programmes such as the Pradhan Mantri Surya Ghar Yojana and Green Hydrogen, signaling a significant push towards transition to green energy.

Banks, as financial intermediaries, have a pivotal role to play in enabling sustainable transitions. SBI, India's largest bank, is cognizant of its responsibility in steering India towards sustainable development. The Bank has significantly enhanced its investments in the Renewable Energy sector, with an emphasis on solar, wind, and battery storage projects supported by key government policies aimed at facilitating the transition to a cleaner energy future. With climate finance in India on a transformative path, we have taken steps to enhance internal capacity for appraising and financing new age sectors such as transition finance and adaptation finance. We are also in the process of setting up a 'Centre of Excellence' dedicated to new age sectors, reinforcing SBI's leadership in new age technologies and Climate finance.

Bank has set an ambitious target to achieve a green portfolio of at least 7.5% in its domestic gross advances by 2030, underscoring its commitment to sustainable financing and has developed a comprehensive roadmap with year wise targets. Bank has also developed a roadmap with year wise emission reduction targets to achieve Carbon Neutrality in its internal operations by 2030. The roadmap focuses on implementation of initiatives for reducing energy consumption by transitioning to energy efficient technologies and increasing share of renewables in Bank's electricity consumption through on-site renewable energy installations and procuring green power. As on 31.03.2025, the Bank has installed 4,534 solar rooftops with a capacity of >31

MW in Bank buildings and ATMs across India. Bank has also switched to green power in 59 of its offices and 58 of our buildings have been certified by the Indian Green Building Council (IGBC) under different categories (Platinum/Gold/Silver) and 3 buildings have been certified Net Zero.

Bank's Financial inclusion schemes aim at promoting sustainable economic empowerment through affordable loans to the unbanked and lower income groups driving inclusive development and reducing economic disparities. Bank leverages its vast network of Business Correspondents and Customer Service Points to make available Government schemes - PMJDY, PMJJBY, PMSBY, APY- to serve weaker, vulnerable and underserved sections of the society.

This year, to commemorate the 76<sup>th</sup> Republic Day, all 153 RSETIs (Rural Self-Employment Training Institutes) of our Bank arranged vocational training exclusively for women, where 5,200 women across the country have been trained, thereby equipping them to be self-reliant. Swayam Siddha Saral and Nari Shakti, a new subproduct of Mudra loan, has been launched to provide support to the women entrepreneurs who are also part of SHGs promoted by NRLM (National Rural Livelihood mission). SBI Asmita, a product to support and facilitate women entrepreneurs in getting credit with ease, has also been launched.

Bank is committed to promoting the wellbeing of the larger society and making a meaningful impact on the lives of economically weaker and socially challenged sectors of the society. Bank's commitment extends beyond financial contributions, focusing on creating sustainable and responsive community support systems. The CSR activities of SBI aims to integrate economic, environmental, and social objectives to support national priorities such as education, green environment, Healthcare and sanitation, livelihood, rural and slum area development, skill development; empowerment of women,

youth and senior citizens, thereby making a significant positive impact on millions of lives throughout the country. With a deeprooted commitment to fostering resilient, self-reliant communities, the SBI Foundation, the Corporate Social Responsibility (CSR) arm of the State Bank of India, drives strategic and innovative CSR initiatives that work towards creating a sustainable future. Bank has deployed Rs 610.77 cr on community initiatives with approx. 65 lakhs beneficiaries during FY 2024-25.

At SBI, we recognize the transformative power of digitalization and have promoted digital adoption through different channels such as internet, mobile, UPI, YONO and Green channels. The share of alternate channels in Bank's transactions is 98% (approx.) which has largely helped in improving ease of banking. Bank is leveraging generative AI and digitalization to enhance operational efficiency and financial inclusion thereby reducing our carbon footprint and delivering innovative, eco-friendly solutions to our customers. We are in the process of launching, 'Only YONO - The New Digital Bank' (YONO 2.0) which will be omni-channel, hosted on new Tech Stack to ensure high availability, scalability, and robustness with state-of-the-art journey designs and supporting tech which will offer intuitive customer centric journeys in customer friendly languages. Through YONO Business, Bank provides seamless and sustainable digital financial services that cater to the evolving needs of our corporate clientele.

We are dedicated to enhancing customer experience by adopting digital transformation and personalized customer centric services to create seamless value driven experiences that strengthen customer relationships and drive long term success. New tools and techniques are adopted to assess the quality of customer

experience and satisfaction at various touch points and a new functionality has been developed wherein customers as well as non – customers can submit their feedback instantaneously on the Bank's services and products through QR code, placed at the branches/offices.

Our employees are our greatest asset. Our human capital strategy focuses on fostering a diverse, inclusive, and high performing organization while ensuring employee growth, well-being, and ethical leadership. We aspire to improve Employee Value Proposition and recognize the importance of aligning our strategies with the ever-changing aspirations of the workforce to increase efficiency, transparency and promote participative work culture in the organization. Our robust training infrastructure facilitates imparting essential skills, knowledge and attitudes to the employees which enable them to work efficiently and enhance their professional growth. The Bank has a consistent track record of maintaining attrition rate below 2% each year which is the result of our industry leading employee engagement and welfare practices.

As a key pillar to India's financial system, SBI continues to drive economic progress by fostering inclusivity, financial empowerment through digital Banking, MSME support, employment generation and supporting developmental initiatives, contributing to the goal of Viksit Bharat. I extend my gratitude to our customers, employees, partners, investors and all stakeholders for their unwavering support and trust in us. Together, let us strive to build a more sustainable and inclusive financial ecosystem and a resilient and prosperous future for all.

#### Challa Sreenivasulu Setty

Chairman State Bank of India

### Message from the Managing Directors



The global landscape is undergoing a profound transformation with climate change and sustainability taking centre stage. Balancing economic development with environmental stewardship, energy security with decarbonization, and financial growth with climate responsibility are the greatest challenges of our times.

The key lies in innovative policy initiatives, financing structures, and collaborative action to drive a sustainable and ambitious growth trajectory for India for achieving the aspiration of Viksit Bharat.

SBI is at the forefront of promoting green finance, providing innovative financial solutions to small and medium enterprises (SMEs) and large corporations, thus playing a key role in India's journey towards a low-carbon economy. Through its innovative financial solutions that promote green investments, renewable energy projects and responsible business practices, SBI aims to be a driving force for sustainable industry practices in

the corporate sector. We support industries in their decarbonization efforts through transition finance, including financing for low-carbon technologies and energy efficiency improvements thereby facilitating our clients to achieve their sustainability goals while delivering long-term value for all stakeholders.

As India's largest public sector bank, SBI is cognizant of its role in facilitating India's journey to a sustainable and Viksit Bharat. The Bank is incorporating ESG considerations in its investment decisions, and prioritizing businesses and industries that are addressing the most pressing social and environmental concerns facing the world.

While we align our suite of products and services with the diverse needs of our clients thereby supporting them in their journey towards financial success, we also remain committed to help them adopt sustainable business practices thus ensuring positive impact on the environment & society.





SBI, a Fortune 500 company and India's largest and most trusted public sector Bank, boasts a legacy that spans over two centuries. At SBI, we recognize the responsibility that comes with the trust placed in us and are committed to creating lasting value for our customers, communities, and the environment. Over the years we have made it our purpose to digitize customer journeys, optimize branch operations and promote Financial inclusion, thus making banking services oriented towards a holistic approach towards sustainability.

Further, with the growing global and domestic needs of our customers, our Bank is ever committed to support them to embrace efficient and sustainable ways of living. Many of our initiatives to encourage our customers to look at sustainability, are embedded in our products and many of these come with concessional interest rates, extended

repayment programme, ease of access, reduced processing time and last but not the least, reduced paperwork.

Our continued focus on customer-centricity has earned us recognition as one of the Top five Most Trustworthy Banks globally. Building on this foundation of trust, SBI remains committed to responsible growth, ensuring sustainability and resilience in our operations. We believe that by strengthening the partnership with our customers and communities, we can achieve enhanced value creation for all the stakeholders and build a better world for generations to come.

We also take pride in nurturing the values of Sustainability in our employees which is evident in our Value Statement i.e. STEPS, the last S representing Sustainability.





SBI has been consistently leading India's banking sector, earning the trust of its stakeholders, built on a legacy of resilience and unwavering commitment to financial stability and sustainable growth.

While facilitating India's rapid economic growth, robust risk management and strict regulatory compliance remain integral to our operations for long term stability. The Bank prioritises strong governance, risk and

compliance culture to ensure sustainable growth, financial stability and stakeholders'

At SBI, we regularly upgrade controls and security measures, including cyber security measures, to ensure avoidance or mitigation of various risks. The Bank has policies and procedures in place to identify, assess, monitor, and manage risks systematically across all its portfolios.

Bank has established a robust Risk Governance structure to effectively manage Risk enabling the Bank in its endeavour towards independent risk measurement, monitoring and control, along with adherence to regulatory requirements. The Risk Management Committee of the Board (RMCB) plays a pivotal role in overseeing riskrelated activities. To oversee, develop and implement strategies to mitigate and manage climate risks, ensuring alignment with regulatory requirements and industry best practices, Climate Change Risk management committee (CCRMC), reporting to RMCB, has

been constituted. The Bank has also initiated a risk assessment exercise encompassing both physical and transition risks. This assessment, along with a phased portfolio re-balancing in accordance with policy & regulatory guidance, will be vital in our journey towards achieving Net Zero by 2055.

SBI's robust governance, proactive risk management and forward-thinking strategies will drive continued leadership in risk management, compliance, and asset resolution, ensuring a secure and sustainable

Rama Mohan Rao Amara Managing Director - International Banking, Global Markets and Technology



The global banking landscape is undergoing a paradigm shift, shaped by evolving geopolitical challenges, regulatory frameworks, trade barriers and disruptive technologies. In this changing landscape, SBI remains focused on providing seamless banking solutions, supporting India's international trade ambitions, and expanding its presence in emerging and developed markets.

Sustainability and leveraging technology for enhancing ease of doing business continue to be core focus areas of the International Banking Group's (IBG) strategy and planning. In alignment with the Bank's domestic initiatives, Foreign Offices are also focusing on green lending, climate finance, sustainable development projects, renewable energy, etc. to augment Bank's efforts in ensuring sustainability of operations.

During the year, SBI continued to harness the power of digitalisation to deliver tailored services to meet the evolving needs of global markets such as expanding UPI based services globally, TAB based digital onboarding process for NRIs, seamless onboarding process to reduce turnaround time and upgrade customer convenience to ensure new standards in global banking accessibility, to name a few. Leveraging the Yono platform, Bank has made major upgrades to its e-Trade and e-Forex applications, offering a more seamless experience to the user.

Through our commitment to integrating Environmental, Social and Governance (ESG) considerations into our business operations, risk assessment, portfolio management, financial decisions and investment, we aim to drive long term financial performance while creating positive environmental and societal impact.

As we navigate the evolving landscape of international banking and global markets, SBI remains focused on innovation, resilience, and strategic growth.

### Message from the Chief Sustainability Officer

#### **Ashok Kumar Sharma**

Deputy Managing Director, Chief Credit Officer & Chief Sustainability Officer



Serving over 52 crore customers, SBI is more than a financial institution. It is a steadfast partner to the nation's growth story. Recognizing the responsibility that accompanies the privilege of being the largest Bank in India, SBI has adapted Sustainability as one of its core values to drive a sustainable financial eco system.

We are committed to leveraging our extensive reach, expertise, and financial strength to address economic and societal challenges, contributing to an inclusive and sustainable economy. Our efforts to integrate responsible banking principles into financial decisions making and investment strategies reaffirm our belief that sustainability and financial success go hand in hand. We are also cognizant of the fact that transition to a low-carbon economy presents both challenges and significant opportunities. Towards this end, Bank has consolidated its ESG and Climate Finance initiatives under a dedicated unit - the ESG & Climate Finance Unit (ESG & CFU), to steer the Bank's efforts in climate finance and to facilitate the achievement of the longterm goals of the Bank to achieve Carbon Neutrality in internal operations by 2030 and vision to achieve Net Zero, including financed emissions, by 2055.

As India's oldest and largest commercial bank, SBI is committed to playing a leading role in India's transition towards a green economy by stepping up transition finance to clean energy such as solar, wind, hydro, biomass,

and new age technologies. Bank has put in place relevant policies to leverage the myriad of opportunities in the green lending space such as Climate Change Risk Management Policy, Renewable Energy Policy, Sustainability Linked Loans, ESG financing framework. Bank has been developing financial instruments to support customers in implementing low carbon projects/initiatives and helping their transition towards climate resilient operations, as also harnessing the opportunities in this space.

Leveraging global partnerships, partners with various Development Financial Institutions (DFIs) and Multilateral Development Banks (MDBs) to mobilize affordable climate finance. Bank utilizes the Lines of Credit (LoCs) provided by multilateral agencies and DFIs to fund projects that help create a positive environmental and social impact. Acknowledging material impact of ESG parameters on the financial performance of corporates, Bank has also developed an inhouse model for rating corporate borrowers on ESG parameters.


In February 2025, SBI became a signatory to the Partnership for Carbon Accounting Financials (PCAF) ensuring that its reporting aligns with globally accepted standards, enhancing the credibility and acceptability of disclosures and reports.

Bank has also set an ambitious target to achieve a green portfolio of at least 7.5% in its domestic gross advances by 2030, underscoring its commitment to sustainable financing and has developed a comprehensive roadmap with year wise targets.

We are committed to transparent sustainability reporting in compliance with regulatory guidelines and promoting good governance practices. The Bank has also initiated various measures for furthering the Sustainability and Climate Finance Agenda, which includes an

internal medium-term target to enhance the greening of its domestic credit portfolio, and internal targets to reduce its carbon footprint.

We acknowledge that the journey towards sustainability is challenging and evolving. We appreciate the trust and confidence placed in us by our stakeholders. With the collective efforts of our employees, customers, partners, and regulators; we are committed to driving meaningful change and long-term value to all our stakeholders and actively contributing to India's dynamic growth trajectory.



# About the Bank and Manufactured Capital



State Bank of India stands as India's largest and most trusted public sector bank, boasting a legacy that spans over two centuries. As proxy to the Indian economy, the growth story of India has been SBI's growth story. As our nation marches towards Viksit Bharat, SBI is well positioned to play a key role in this journey. We are the nation's trusted banking partner with a customer base of more than 52 crore customers, built on a foundation of financial solidity and operational resilience. At the heart of our business lies an unwavering commitment to exceptional customer service. Our extensive presence through a vast network of branches, ATMs, joint ventures, subsidiaries, and trusted allies has been instrumental in driving business growth catering to individuals, businesses of various scales, public

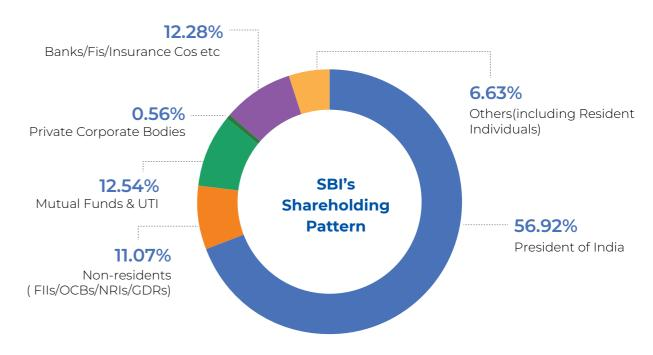
entities, institutional and foreign clients, reinforcing bank's commitment to inclusive and sustainable development.

Headquartered in Mumbai, SBI has been a pillar of India's financial landscape, serving generations with a strong commitment to trust, transparency, and customer-centric banking. The Bank is governed by the Banking Regulation Act, 1949 and the State Bank of India Act, 1955. It is listed on the National Stock Exchange (NSE) and Bombay Stock Exchange (BSE). The Bank offers a comprehensive suite of financial services, including retail and corporate banking, SME banking, agriculture banking, international banking forex services along with wide range of other products and services.

#### SBI at a glance

<b>₹66,76,053 crore</b>	<b>52 crore+</b>	<b>22,937</b>	<b>63,791</b>
Asset base	Customer base	Branches	ATMs/ADWMs
<b>₹892 crore</b> Paid-up capital	<b>62</b> Business Correspondents (BCs)	<b>77,251</b> Customer Service Points (CSPs)	29 countries across 6 continents Presence

#### SBI's Shareholding Pattern



#### SBI's Strategic Business Units (SBUs)

Retail Business and Operations (RB&O)

Corporate Accounts
Group (CAG)

Project Finance and Structuring (PF&S)

Commercial Clients Group (CCG) International Banking Group (IBG) Global Markets (GM) Government Business Services and Solutions unit

#### Comprehensive Banking Solutions: Services and Offerings

Personal Banking



Offering integrated Personal Banking services through a wide range of loan products, Savings Accounts, Current Accounts, Salary Packages, Digital Loan offerings, NRI Business and Wealth Management services, amongst others

Rural Banking



Addressing the needs of India's rural populace through financial inclusion, micro-credit and agricultural activities support

Corporate Banking



Bank's Corporate Accounts Group and Commercial Credit Group offer a diverse range of financial products and services to large and mid-size corporates of the country, including PSUs

International Banking



Supporting businesses across the globe through Overseas Branches, Overseas Banking Subsidiaries, Joint Ventures and Associates

SME Banking



Offering innovative financial solutions to the SME clientele, taking on the role of a leader in SME financing

Government Banking



Undisputed market leader in the government business, significantly contributing to support e-governance initiatives of the Government of India and playing a key role in developing e-solutions for both Central and State Governments

#### **Global network**

FY 2024-25

SBI continues to strengthen its domestic and global banking infrastructure with its strong network of branches and offices, domestic non-banking subsidiaries, overseas banking and non-banking subsidiaries, representative offices and Joint Ventures (JVs) spanning across 29 countries. The Bank is strategically well positioned with presence across all time zones which provides a competitive edge to evolving global landscape.



#### SBI's global footprint

Overseas network	FY25	FY24
Branches/sub-offices/ other offices	59	59
Foreign subsidiaries	176	172
Representative offices	5	5
JVs/associates/ managed exchange companies/investments	4	5
Total	244	241

#### Domestic network

The Bank has extensively scaled up its presence in the domestic market with the network of branches, ATMs and ADWMs. During the reporting year FY2024-25, Bank has initiated key infrastructure projects aimed at expanding accessibility and improving overall customer experience. The Bank has opened 422 new brick and mortar branches, with

38 branches opened in hitherto unbanked rural areas to improve financial access in underserved regions. Additionally, 96 Retail Asset Central Processing Centres (RACPCs), Retail Asset Credit Centres (RACCs), and Centralized Processing Cells (CPCs) were opened during FY 2024-25, to streamline credit operations and enhance customer service.

#### SBI's pan-India footprint

Geographical distribut	ion	Branches	ATMs and ADWMs
Rural areas		8,280	10,939
Semi-urban areas		6,643	20,002
Urban areas		4,108	17,927
Metro areas		3,906	14,923
Total		22,937	63,791
48	82	110	182
Metro	Urban	- Semi-urban	– Rural

**TOTAL NEW BRANCHES 422** 

#### **Inclusive banking at SBI**

SBI promotes inclusive banking with 92% of the branches been made accessible to Divyangjans as on 31.03.2025. The Bank also provides wheelchair facilities at approximately 4,753 branches, prioritizing branches with registered Divyangjan customers. Under Government's Panch Pran Goals, Bank has initiated facelifting of heritage building branches, in a phased manner with an intent to celebrate our heritage. This involves development of Heritage Galleries in the branches and illumination of outer façade of the heritage branches. As a pilot project, the Nagpur Main Branch, a designated Heritage Building, was upgraded during the year.

#### SBI's extensive reach

The Bank has 29% Market Share of ATMs / ADWMs installed across the country by banks in Indiaand handles ~33% of total cash dispensation in the country.



The Bank operates the largest ATM Networks in India, with 63,791 ATMs, including Automated Deposit cum Withdrawal Machines (ADWMs) as on March 31, 2025. Bank has its ATM presence throughout the length & breadth of country. These machines are operated even in remote & challenging locations such as, ATM at Nathula Pass, Indo-China Border (Sikkim) at ~14,140 feet, ATM lobbies at Tea Gardens of North-Eastern States, Islands of Andaman & Nicobar and Lakshadweep, Floating ATM at the Dal Lake in Srinagar.

SBI has deployed Mobile ATMs and ADWMs to ensure uninterrupted services during emergencies and natural calamities like floods, cyclones, lockdowns. These mobile ATMs / ADWMs are also sent to high demand areas such as Army units, Housing societies, Govt. Office locations, IT-Tech Parks, market areas (for cash deposits) etc. The Bank is investing in modernizing its ATM infrastructure and has replaced 17,469 machines with energy efficient models,during FY 2024-25 as part of an ongoing upgradation plan of 43,475 machines by FY 2025-26. The Bank is also in the process of development & deployment of Mobile app (OMS) for monitoring uptime performance of machines, recording & submitting ATM room visit report etc.



#### **Green Channel Initiatives**

### 12,346

### Green Channel Counter (GCC) terminals

Deployed at 10,811 retail branches pan India to promote voucherless green banking

GCC handles about 21 Lakh transactions per month

### 2,496

### Cheque Deposit Kiosks (CDKs)

Installed at 2,471 branches to facilitate easy cheque deposits; they process ~14 lakh cheques monthly

#### 20,137

#### Barcode Based Passbook Printing Kiosks (SWAYAMs)

Deployed in **17,685** branches for seamless passbook printing

Average 3.33 crore transactions handled monthly by the kiosks

~97% passbook printing transactions migrated

#### >1 crore

### Paperless transaction slips and Green Pin

Eliminated most of the paper-based ATM transaction slips for over 1 crore daily ATM transactions, replacing them with SMS alerts

Green Pin introduced for debit cards, eliminating the need for physical PIN mailers sent to customers



24

# Responsible Banking



Responsible banking is at the core of the SBI's operations, aligning with the vision of Viksit Bharat- a developed and self-reliant India. The Bank remains committed to supporting India's growth journey, with a focus on sustainability, inclusivity, and resilience. SBI continues to finance projects that contribute towards greener economy and promote financial inclusion towards resilient India.


#### Aligning profit with purpose

As country's leading bank, SBI recognizes that its role extends far beyond its operations. The Bank is cognisant of its responsibility to drive positive environmental impact through its product offerings across value chain. SBI recognises the importance of integrating responsible banking principles into financial decision making and investment strategies, which plays a crucial role in transition to more sustainable and resilient economy.

#### SBI's initiatives on responsible banking











#### **Green energy investments**

As India's oldest and largest commercial bank, SBI is committed to playing a leading role in India's transition towards a green economy by stepping up transition finance to clean energy such as solar, wind, hydro, biomass, and new age technologies. The Bank has set an ambitious target to achieve green portfolio of at least 7.5% of its domestic gross advances by 2030, underscoring its commitment to sustainable financing. To realize this goal, the Bank has developed a comprehensive roadmap with year wise annual targets and has developed tools to measure and monitor the growth of its green portfolio.

The Bank also supports industries in their decarbonization efforts through transition finance, including financing for low-carbon technologies and energy efficiency improvements thereby facilitating our clients to achieve their sustainability goals.

The Bank has taken proactive steps in capacity building for emerging sectors, including green hydrogen, battery storage and electrical mobility. The Bank is also in the process of setting up a "Centre of Excellence" dedicated to New Age Sectors, reinforcing SBI's leadership in project finance, sustainability finance and supporting India's commitment to achieve Net Zero by 2070.

### **Green/ESG borrowings Lines** of Credit

Leveraging global partnership, the Bank avails Lines of Credit (LoCs) from various Development Financial Institutions (DFIs) and Multilateral Development Banks (MDBs) to supplement sustainable financing activities.



State Bank of India and the Asian Development Bank (ADB) signed a USD 90.50 million loan agreement on December 20, 2024, to fund residential solar rooftop projects.



State Bank of India and the KfW German Development Bank signed a EUR 150 million loan agreement on October 24, 2024 to fund climate-friendly energy generation projects.

The Bank utilizes the LoCs provided by these institutions to fund projects that help create a positive environmental and social impact. As on 31.03.2025, the Bank has availed LoCs aggregating to approx. USD 3.07 billion. The Bank has raised green/social loan /bonds of USD 2,710 Million up to March 31, 2025 in accordance with green and sustainable finance guidelines and principles. The present outstanding as on March 31, 2025 is USD 1,855 Million. The proceeds of Green Bond

and Green Loan was deployed in financing/ refinancing of eligible green projects in the field of renewable and in accordance with ESG financing framework of the Bank. The Limited Assurance by DNV and Impact Reporting by Care Analytics and Advisory Private Limited (CAAPL) has been conducted for USD 250 million Green Bond. The Bank has also issued a social Loan, its largest inaugural Syndicated social Loan of USD 1 billion (\$500 million + Green Shoe of \$500 million) in March 2023, to showcase its continued commitment to ESG and social objectives. The Bank's KCC portfolio of small and marginal farmers of Delhi Circle and Maharashtra Circle as on March 31, 2023 has been mapped as per requirement of the syndicated social loan of USD 1 billion. Post Issuance Assurance on the use of proceeds of social loan of USD 1 billion has been obtained from DNV( Det Norske Veritas) Social impact assessment of the same has also been conducted by CRISIL.

#### Lines of Credit as on March 31, 2025

Lines of Credit as on March 31, 2025				
Lender	Category	Amount Sanctioned		
Agence Française de Développement (AFD)	( IIMATA FINANCA			
European Investment Bank (EIB)	Solar Photovoltaic (PV)	USD 214.30 million		
	Climate Finance (Solar / Wind / EV / Energy Storage)	EUR 200.00 million		
	MSME and Renewable Energy	EUR 200.00 million		
	Energy Efficient Residential Housing Projects	USD 277.00 million		
	Solar Photovoltaic (PV) – Phase 1	USD 177.33 million		
	Solar Photovoltaic (PV) – Phase 2	EUR 150.00 million		
KfW German Development Bank	Solar Photovoltaic (PV) – Phase 3	EUR 70.00 million		
	Affordable Housing	USD 274.00 million		
	Microfinance and Agri finance	USD 300.00 million		
	Climate Friendly Energy Generation Projects	EUR 150.00 million		
	Grid Connected Rooftop Solar	USD 620.00 million		
World Bank	Residential Rooftop Solar Program Supporting Grid Connected Rooftop Solar PV in Residential Segment	USD 165.00 million		
Asian Development Bank (ADB)	Solar Rooftop Investment Program (SRIP)	USD 90.50 million		

#### MoU with the Foreign Common Development Office (FCDO)

The Bank has also signed a non-binding MoU with Foreign Common Wealth and Development Office (FCDO), UK, for equity investment across evolving sectors of mutual interest such as sustainable development, climate adaptation and mitigation, deep tech & digital, social impacts and other technology-based sectors.



Solar Rooftop Investment Program – Advancing sustainable Energy Financing

SBI plays a lead role in India's renewable energy transition through its Solar Rooftop Investment Programme. A Line of Credit of USD 90.50 million has been signed with Asian Development Bank (ADB) on 20.12.2024, under USD 500 million multi-tranche financing facility. The Solar Roof top Investment program aligns with the national objective of solarizing 10 million residential projects and as the lead Bank, we have taken up the task of solarizing 4 million households by 2026-27.

SBI has also raised USD 165 million Line of Credit from World Bank in the year 2023 to support installation of Solar rooftop projects in the residential sector.

#### SBI-KfW Partnership-Climate Friendly Energy Generation Program

The Bank has signed EURO 150 million Line of Credit with KfW, Germany for financing Climate friendly energy generation projects in India. The line will be utilized mainly in the solar power projects where with the use of the innovative technologies and solar PV applications, land and resources usage might be reduced.

These initiatives enhance SBI's institutional capacity, strengthen the market infrastructure for solar projects, and supports India's clean energy transition.



Signing ceremony for KfW Line of Credit - Mr. Ashok Kumar Sharma, DMD (CCO & CSO), Ms.Jaicy Paul, CGM (ESG & CFU), Mr.KlausLiebig (KfW–Team Lead), Ms.LisaSchubert (KfW – Portfolio Manager)



Signing Ceremony for ADB Line of Credit Ms. Mio Oka (Country Director - ADB), Ms. Juhi Mukherjee (Joint Secretary (ADB)/ CAA&A), Ms. Jaicy Paul, CGM (ESG & CFU)

SBI recognizes the crucial role of sustainable infrastructure in driving India's long term economic growth while addressing climate change challenges. The Bank has significantly enhanced its investments in the Renewable Energy sector, supported by key government policies aimed at facilitating the transition to a cleaner energy future. The Bank is aligned with Government of India's policies, such as National Green Hydrogen Mission, Energy Conservation Act etc, to support in nation building and partners with industrial associations and government entities to finance and support renewable energy projects. With the Government's push to achieve 500 GW of renewable energy capacity by 2030, there has been a surge in solar and wind energy projects, supported by both domestic and international investments. Large public sector companies like ONGC, IOCL, BPCL, and HPCL have announced investments of around Rs. 5.4 lakh crores for projects in green ammonia, green hydrogen, and transitioning to less polluting fuels and gases. The ECB & Syndications department in coordination with Project Finance & Structuring BU team is engaging with corporates in the renewable energy sector to explore opportunities for Green Loans to fund renewable energy infrastructure projects and reduce carbon footprints.

### Policy on issuance and allocation of green deposits and green financing

RBI has issued guidelines as on April 11, 2023 regarding framework for acceptance of green deposits as part of mobilising funds for financing green activities and projects and developing green finance ecosystem in the country. To draw road map for Issuance and allocation of green deposits, in accordance with RBI's green deposit framework SBI has formulated policy on Issuance and Allocation of Green Deposits and Green Financing. The green deposit proceeds are to be used only to finance/ or to invest in the projects that fall under the eligible green activities/ projects prescribed by RBI which include renewable energy, energy efficiency, clean transportation,



SBI has conducted post
Issuance Assurance and
Impact Reporting for its Social
Loan of \$1 billion mapped to
its KCC portfolio of small and
marginal farmers in Delhi and
Maharashtra Circle.

climate change adaption, sustainable water and waste management, pollution prevention and control, green buildings, Sustainable Management of Living Natural Resources & Land Use and biodiversity conservation. Second party opinion on the Green Financing framework has also been provided by CRISIL Limited. Accordingly, the Bank has introduced SBI Green Rupee Term Deposit to mobilise deposits to support the Bank in financing green initiatives and comply with regulatory guidelines. The Bank has raised ₹ 128.31 crore through its Green Deposit products with outstanding of Rs 84.78 crore as on 31.03.25. The funds raised by the Bank from these green deposits up to 31.03.25 have been deployed for funding with the P-Segment Green Car Loan of Thiruvananthapuram Circle. Bank has also conducted Post-Issuance Assurance and Impact Reporting of Green Deposit amount of Rs.128.31 Cr raised during FY 2024-25, which was deployed in financing of green car loan of Thiruvananthapuram Circle.

### ESG Financing Framework and Sustainability Linked Finance

The Bank developed an ESG Financing Framework in 2023, a guiding document for issuance of Green, Social, or Sustainable instruments (Bonds and/or Loans) which is used for the financing or refinancing of eligible assets / projects with environmental or social benefits. The framework is in line with global standards, prioritising renewable energy, clean transportation, waste



SBI's Treasury
Management Group
(TMG) at International
Banking's Group (IBG) has
issued EUR 100 million
green loan in November
2024.

management, affordable housing, and employment generation, while excluding fossil fuels and harmful activities. The Bank's Sustainability Committee oversees project selection, fund allocation, and reporting, while second party opinion and impact assessment for the use of proceeds ensures transparency. The internal audits further validate the verification of use of proceeds under green classification for the Bank.

### Sustainability-linked Finance Policy Framework



In August 2024, the Bank has introduced Sustainability-Linked Finance Policy Framework, which serves as a set of guidelines for the issuance of Sustainability-Linked Bonds (SLBs), availing of Sustainability-Linked Loans (SLLs) and extending SLLs to the Bank's customers to achieve predefined Sustainability/ESG objectives, thereby reinforcing SBI's sustainability strategy and contributing to the sustainable development

of the Indian economy. The policy framework is aligned with:

- International Capital Market Association ("ICMA") Sustainability-Linked Bond Principles
- International Financial Services Centres Authority (IFSCA) guidance on sustainability-linked lending
- Loan Market Association (LMA), Asia Pacific Loan Market Association (APLMA) and Loan Syndications and Trading Association (LSTA) Sustainability-Linked Loan Principles

Disbursements under these instruments are governed by policy guidelines that emphasize well-defined Key Performance Indicators (KPIs) which are to be relevant, measurable, benchmarkable, and of strategic significance to the borrower's business. These KPIs are accompanied by Sustainability Performance Targets (SPTs) that are ambitious, go beyond business-as-usual practices, and are aligned with sustainability goals, with performance measured against past trends and peer benchmarks. The Bank may require periodic reporting from borrowers to monitor KPI performance and ensure ongoing relevance and ambition of the SPTs. Additionally, independent external verification of the borrower's performance against the agreed KPIs and SPTs may be sought to determine any modifications to the financial terms, as stipulated in the facility agreement.

#### Green energy products

SBI is at the forefront of promoting green finance, providing innovative financial solutions to small and medium enterprises (SMEs) and large corporations, thus playing a key role in India's journey towards a low-carbon economy. The Bank promotes innovative financial solutions that promote green investments, renewable energy projects, financial inclusion and responsible business practices.

#### **Surya Shakti Solar Finance**

As a green initiative, the scheme has been launched to provide finance to existing and prospective SME units having requirement for installation of solar rooftop/ground mounted grid connected systems. A dedicated Surya Shakti Cell has been created for quick loan processing and MOUs have been signed with reputed companies to finance solar PV systems. To ease the flow in sanction of captive solar power project loans under Surya Shakti Solar Finance, the product has been suitably modified permitting the SME Intensive Branches and SMECC to process the proposals in addition to the Surya Shakti Cell.

The Bank offers credit for setting up various biofuel plants mentioned in the 'National Policy of Biofuels 2018', along with financing for biomass suppliers and aggregators for setting up of biofuels extraction plant (including biomass/aggregators), including their storage and distribution infrastructure. The product has been suitably modified to facilitate the credit flow to the bio-diesel projects.

### Compressed Biogas under the SATAT (Sustainable Alternative Towards Affordable Transportation) Scheme

Under the scheme, finance is made available for setting up manufacturing facilities for compressed Biogas

#### **Finance to Solar Vendors**

We have launched a new product under PM Surya Ghar Yojna for vendors installing solar systems (₹10 lakh to ₹5 crore) This scheme provides for financing existing SME Business enterprises engaged as Solar vendors/ Channel Partners/Sub- Contractors registered with MNRE, handling execution of Residential and Commercial Solar Power Projects.

#### SBI EV Mitra: Finance to EV Public Charging Infrastructure

The scheme provides finance to business enterprises planning to set up Charging infrastructure for EVs at Public/ Private places under Franchise model / Standalone Model.

#### SBI Surya Ghar – Loan for Residential Solar Rooftop

After launching of PM Surya Ghar Yojana, for tapping the emerging opportunity for financing such projects in the Personal Segment. Bank has revamped the "Solar Roof Top Finance" product and renamed it as "SBI Surya Ghar Scheme for Solar Roof Top Finance" for Residential Sector upto 10 KW.

#### SBI Green Car Loan

The Bank offers finance for purchase of Electric/ Strong Hybrid vehicle with concession of 25 bps on applicable rate of interest for normal car loan and has extended repayment period to 8 years.

#### Pradhan Mantri Kisan Urja Suraksha evam Utthaan Mahabhiyaan (PM KUSUM)

PM KUSUM was launched by the Central Government to help farmers by providing solar energy solutions for irrigation and electricity needs.

#### PM – KUSUM Scheme (Component A)

Scheme for financing solar or other renewable energy-based power plants (REPP) of capacity 500 kW to 2 MW on Barren/ uncultivable land backed by PPA (Power Purchase Agreement) with Distribution Companies (DISCOM). Agricultural land is also permitted under the scheme provided that solar plants are installed in stilt fashion (i.e., raised structure for installation of Solar panels) and with adequate spacing between panel rows for ensuring that farming activity is not affected. The key objective is to encourage farmers to use their unused or wasteland for setting up solar power plants to promote renewable energy generation and provide additional income opportunities to farmers.

#### PM – KUSUM Scheme (Component B)

Finance for installation of standalone solar agriculture pumps. The aim is to help farmers reduce dependence on fossil fuels and grid electricity for irrigation.

#### PM – KUSUM Scheme (Component C)

Solarisation of 10 Lakh Grid Connected Agriculture Pumps on a pilot mode for one lakh grid connected agriculture pumps. It will be scaled up with necessary modifications based on the learnings. from the pilot phase. The aim is solarization of existing grid-connected agriculture pumps to help farmers use solar energy for irrigation while also allowing them to sell surplus power to the grid.

#### Financing renewable energy and sustainability

The Bank has put in place a Renewable Energy Policy and collaborates with industry associations and government entities to finance renewable energy projects, offering a 10-bps concession.

#### Renewable energy financing Projects as on March 31, 2025

Details of renewable energy projects financed (fund & non fund based)	Amount sanctioned (₹ Crore)	Capacity (MW)
Solar Power (rooftop and ground mounted)	45,305	27,440
Small Hydro/Hydro Power	9,496	6,141
Wind Power, Biomass & Others	21,935	4,515
Total	76,736	38,096

#### Sustainable Financing as on March 31, 2025

Details of sustainable projects financed (Fund based & Non fund based)	Amount sanctioned (₹ Crore)
Sustainable Transportation	11,563
Green Building	2,579
Energy Efficiency process, Waste management, Pollution Control and Others	6,416
Total	20,558

#### Impact due to Sustainable Financing

#### 76,078.8 GWh

Annual RE power generation

#### 38,096 MW

RE project capacity

### 55.3 million tons of CO<sub>2</sub>e

Estimated annual emission reduction

**Environmental, Social and Governance (ESG) framework for** 

Acknowledging material impact of ESG parameters of an entity on Sustainability of its operations,

the Bank has developed a framework for rating Corporate borrowers on ESG parameters. This

Partnership for Carbon Accounting Financials (PCAF)

In February 2025, SBI became a signatory to the Partnership for Carbon

Accounting Financials (PCAF) which will ensure that its reporting continues to align with globally accepted standards, enhancing the credibility and acceptability of disclosures and reports. Adoption of PCAF's standardized approach enhances the credibility of our reporting

on GHG intensity for business activities and foster greater transparency

for stakeholders which will enable more informed decision-making

and facilitate effective monitoring of the Bank's progress toward

rating borrowers on ESG criteria

Company's energy consumption

sustainability goals.

- Emission of GHG gases
- Water usage and disposal of toxic water
- Solid waste management
- Emission reduction initiatives

#### **Social** concerns

- CSR contribution
- Turnover rate of employees
- Employee skill development
- Inclusive growth
- Equitable development
- Privacy and data security
- Negative news such as strike, protests and lockouts
- Business Responsibility reporting

#### Governance concerns

- Composition of the company's Board
- Financial disclosures
- Adherence to regulatory guidelines
- Related party transaction disclosures
- Ethical standards
- History of fraud default

#### **Formation of Green Clubs**

Green Clubs have been introduced at select outfits as an empowering mechanism for Branches / Employees to adopt, participate and take up eco-friendly and sustainable activities and projects within the Bank which will help in reducing the carbon footprints in internal operations and to engage with and influence the neighbourhood communities for adoption of climate friendly and sustainable practices for a greener and cleaner planet. Various eco-friendly activities such as energy, paper and water saving initiatives, waste management, and awareness programs such as Green community outreach program may be undertaken by the branches/employees at select operating units. The performance of the Green Club Units is evaluated on various measurable and non-measurable parameters on a quarterly basis.

#### **Green Reward points**

The Bank also offers Green Reward Points to its customers, which can be redeemed for credit to SBI Green Fund, the proceeds of which is utilized for sustainable activities like tree plantation, installation of water harvesting units, construction of Bio-toilets, and Covid care activities etc.

#### SBI Green, a dedicated platform

SBI Green, a dedicated platform has been introduced on Bank's website, bank.sbi, to provide information on various products & services offered, enable one touch application for any specific Green digital product/ services, disclosure of reports, policies or any other green activities for better visibility.



#### Loans at foreign offices

Aligned with the Bank's domestic initiatives, Foreign Offices are also pursuing green lending, climate finance, sustainable development projects, renewable energy, etc, demonstrating their broad engagement with sustainable finance. Foreign Offices have integrated sustainable lending into their loan policies, in alignment with the Bank's guidelines, local regulations, and global market practices. Foreign offices are striving to reduce their carbon footprints in their lending portfolio. They play a vital role in supporting Indian corporates in their journey towards Net Zero by facilitating sustainable Finance in Foreign Currency through External Commercial Borrowings (ECBs). The ECB & Syndication department at IBG is continuously exploring opportunities for ESG loans within the Bank's approved framework.

Foreign Offices are actively participating in Green Loans, Social Loans, and Loans with Sustainability-linked pricing. Foreign Offices have extended 76 loans with an outstanding amount of USD 1,724 million under sustainable finance.

#### Types of loans extended by Foreign Offices

Type of Loan	Number of Loans	Outstanding Amount (USD million)
Green & Social	22	170.16
Sustainability-linked Pricing	54	1,553.63
Total	76	1,723.79



## Strategy



SBI aims to embed Sustainability into its Business Strategy, managing risks, seizing new opportunities and creating long term value for all its stakeholders. Emphasising on advanced technology, inclusive growth, empowering clients and communities, the Bank is well positioned to achieve business excellence for a sustainable future. The approach combines a thorough understanding of market dynamics and fundamentals, enabling the Bank to better navigate against diverse risks and position itself for long term success.

At State Bank of India sustainability is at the core of the Banks long term strategy in creating value for its stakeholders while ensuring responsible growth. The Bank aligns its growth aspirations to its strategic pillars by integrating Sustainability into its business model, focusing on green financing, responsible lending, and operational efficiency. The Bank recognises the growing importance of Environmental, Social and Governance (ESG) factors in the corporate sector from an ethical, financial and regulatory perspectives. In response, it has incorporated key ESG material topics into its strategic business areas, integrating responsible practices into its operations.

#### SBIs Strategy Document 2026-30

Strategy Document is a medium-term rolling document that outlines the Bank's strategy over the next five years and lays down the 5-year outlook on key performance indicators of the Bank. To determine the strategic endeavours and rationale of the projections for FY26-30 period, the Document is guided by the following:

- a) Outlook on the Banking Sector and the economy for upcoming years.
- b) The bottom-up view from all the Business Units and Departments concerned.
- c) The risk thresholds and risk appetite as reflected in the Risk Appetite Framework.

#### **Review of Efficiency Parameters and Business Indicators**

Being a rolling 5-year document, the Strategy Document is reviewed and updated annually. The estimates for 9M FY 2024-25 actual performance, comparison of the FY 2024-25 estimates and the projections from FY 2025-26 onwards vis-à-vis projections made in the previous Strategy Document are incorporated in Strategy Document.

#### **Salient Features of the Strategy Document**

The Strategy Document for the Bank begins with a commentary on the global outlook and the economic landscape followed by strategies for the next five years. In addition to that, a section on updates / status of major strategies laid out in the previous Strategy Document has also been included. The strategies have been divided into four segments a) Channels and Customer Experience b) Financial Performance c) Internal Organisation d) Human Capital and Learning. Some of the key focus areas covered are as follows

#### **Channels and Customer Experience**

#### **Central Areas**

• Digital Channel: Our digital platform is an integral part of the Bank's distribution channel and has become the preferred channel for our customers. This is evident from the fact that ~98% of transactions are being completed via digital mode. We would continue to invest, upgrade and revamp our digital platform (YONO). The Bank would also strive to maintain positive Net Gap (Acquiring – Issuing) transactions for our ATMs.

Branch Channel: The Banks extensive branch network across the country helps the Bank to provide last mile coverage of banking products and services. The Bank would continue to improve efficiency of its branches through initiatives like QMS, 'Grahak Mitra' and automation, among others.

Banking Correspondent (BC) channel:
Banking Correspondent (BC) is a costeffective delivery channel. It also helps in reducing the footfall at the branches and freeing manpower for productive purposes. The Bank aims to elevate the BC / CSP channel into a robust delivery platform, leveraging technology innovation to deliver state of art customer service in a risk mitigated way.

- Doorstep Banking: The Bank is extending Doorstep Banking Services (DSB) to senior citizens of more than 70 years of age and differently abled persons at all branches. The Bank would look to extend DSB services through PSB Alliance.
- Contact Centre: Contact Centre will leverage its capabilities for business generation, collections, recovery and fulfilling customers' requirement within the overall ambit of compliance besides engaging in Life Cycle Management for different customer segment.
- Customer Experience Enhancement:
  Continue to engage in listening to the
  Banks customers, digitalizing the Banks
  processes, and further enhancing the
  Banks capabilities to ensure customer
  delight

#### Capitals Impacted











#### **Linkage with Material Topics**

- Brand Image and Management
- Customer Satisfaction
- Data Security and Customer Privacy
- Financial Inclusion and Community Development
- Product Innovation with ESG Impact

#### **Financial Performance**

#### **Central Areas**

**Deposits**: Focus will be on increasing market share, reducing cost of deposits by increasing share of low-cost deposits i.e. CASA by

- improving value proposition of CA products,
- onboarding Salary package and high value premier banking customers,
- leveraging synergy between corporate and retail business units,
- focussing on SME and start-ups,
- utilizing liability hubs,
- collaborating with ecosystem to target potential segments like Hotels, Hospitals,

- Educational Institutions, Religious Institutions (HHEIR) & Trust, Associations Societies and Clubs (TASC),
- activating stagnant / attrite and inoperative accounts and increasing engagement level with the customers

Advances: Aim is to strengthen the Banks leadership position and book quality advances in RAM as well as corporate segment while also catering to the GYAN (Garib, Yuva, Annadata and Naari) segment which can contribute significantly towards 'Viksit Bharat'.

In retail segment the Banks approach would include acquisition of new

customers, retention of existing customers and increasing digitalisation of Processes/Product Journey

#### In Agri, our focus would be

- Re-composition and De-risking of loan book by diversifying from Production Credit to Commercial Agri
- Digitization of Processes/Product Journeys

In MSME, emphasis is on cash-flow based lending, financing the entire supply chain ecosystem and clusterbased approach

#### **Capitals Impacted**





### Key priorities for Corporate Credit would be

- a) Tapping the entire eco-system of the corporates to transform from 'Corporate Lender' to 'Corporate Banker'
- b) Minimizing concentration risk of exposure & broad-base corporate customers

**Foreign Office Advances**: The Banks advances growth would be guided by global developments, geopolitical events, interest rates and inflation. The Bank would manoeuvre its book swiftly to safeguard the Bank's interest.

• Profitability: Increase profitability by utilizing all avenues to grow fee income, rationalizing the operating expenses, and improving employee productivity.

#### **Linkage with Material Topics**

- Financial Inclusion and Community Development
- Sustainable Business Strategy
- Economic Performance

#### **Internal Organisation**

#### **Central Areas**

- Using Technology as Business Enabler: Vision for the Banks IT function is to build secure, robust, and adaptive technology foundation to empower digital and automation aspirations of the Bank. In the near term the Bank intends to float & implement some crucial projects whose execution will be prioritized.
- Strengthening the Assurance Functions via Robust Risk Framework, Governance and Management, Promoting Zero–Tolerance compliance culture across organization and re-engineer and improve audit functions.
- Ensuring sustainability through creating pathway for Net Zero Scope 1, 2 & 3 Emissions, facilitating green advances and promoting ethical behaviour and culture.

#### Capitals Impacted













#### **Linkage with Material Topics**

- Brand Image and Management
- Customer Satisfaction
- Data Security and Customer Privacy
- Financial Inclusion and Community Development
- Product Innovation with ESG Impact

#### **Human Capital and Learning**

#### **Central Areas**

Focus is on making learning a part of the business DNA and preparing future ready human capital by relevant and role specific trainings, enabling employees to acquire new skills and contribute to the organization's success, Brand Building for attracting Best Talent (Preonboarding), Revamping of Career Progression, Creating Future Leaders pool, Revamping of Performance Review System etc.

#### **Capitals Impacted**







#### **Linkage with Material Topics**

- Employee Engagement
- Training, Leadership and Succession Planning

#### **Enhanced Access and Service Excellence (EASE) 7.0**

EASE 7.0 a reformative initiative by Department of Financial Services, Ministry of Finance/Indian Banking Association (IBA) was launched with an emphasis on enabling the Banks to drive national priorities, maintain a strong customer service orientation, managing operational risks effectively and capitalising new age capabilities built. The focus of EASE 7.0 is on five key themes:

- Banking towards Viksit Bharat
- Excellence in Customer Service
- Adoption of New Age Technology and Other Advance Capabilities
- Effective Risk/ Fraud Management and Recovery
- Developing Employees for Emerging Banking Priorities

IBA has published Bank wise rankings under EASE index for Q3 FY25 with State Bank of India securing top position. SBI has remained amongst the top 3 PSBs in each EASE reforms index since inception.

For the last two consecutive EASE indexes (EASE 5.0 (FY 2022-23) & EASE 6.0 (FY 2024-25) SBI has got top position.

SBI has been ranked 1st consecutively in all three quarters in EASE 7.0



#### **Enhanced Access and Service Excellence (EASE) 8.0**

EASE 8.0 is being launched with an emphasis on enabling banks to drive national priorities aiming to improve performance by focusing on areas like risk assessment, NPA management, financial inclusion, digital transformation, and customer service. This initiative also includes supporting emerging segments such as start-ups, gig workers to support in nation building. EASE 8.0 is built on four major pillars Risk & Resilience, Innovation, Socio-Economic Impact (Viksit Bharat Pillar) and Excellence (RISE).



40

# Approach to governance



#### **BRSR Principles**

P1: Businesses should conduct and govern themselves with integrity, and in a manner that is ethical, transparent, and accountable.

P7: Businesses, when engaging in influencing public and regulatory policy, should do so in a manner that is responsible and transparent.

#### **SDG Impacted**











#### **Material Topic Impacted**

- Corporate Governance & Ethics
- Regulatory Compliance

#### **Key Performance Highlights**

- Independent Risk Assessment, monitoring and Control Functions
- 05 Independent Directors on Board
- Ensuring a safe and inclusive workplace for women through the 'Garima' Policy

At SBI, strong governance is the foundation of responsible banking ensuring transparency, accountability and ethical decision making- key pillars to drive long term value creation for stakeholders and support environmental and social commitments. The Bank's Board of Directors, having rich and diverse experience, skill sets & competency, provides strategic oversight, guiding the Bank towards financial resilience, contributing to nation's sustainable growth. A robust and independent risk management framework enables the Bank to proactively identify and mitigate financial, operational, and climate related risks, ensuring stability and resilience, safeguarding the Bank's financial health. The Bank remains committed to complying with regulatory guidelines, fostering trust among customers, investors, and policymakers.

Focus of SBI's corporate governance principles

- Providing strong and visionary leadership
- Protecting and enhancing shareholder value
- Safeguarding the interests of all stakeholders, including customers, employees and the
- Upholding transparency, integrity and accessibility to accurate, clear information
- Driving excellence in performance and customer service at all levels

#### **Central Board**

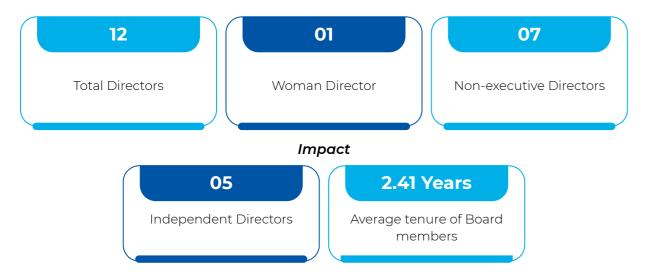
SBI's Board of Directors (hereafter referred as, The Central Board) serves as the highest governing body of the Bank. The Central Board is headed by the Chairman and comprises the, Managing Directors, Shareholders' Directors and Directors nominated by the Central Government. All the Directors, except for the Shareholders' Directors, are appointed or nominated by the Central Government. For the election of Directors, the Nomination and Remuneration Committee of the Board carries out necessary due diligence and arrives at the 'fit and proper' status of the candidates in accordance with the norms prescribed by the RBI and those laid down in the SBI Act and Regulations, 1955. The Central Board plays a crucial role in overseeing the operations, setting strategic direction and ensuring accountability to shareholders and all stakeholders.

#### **Composition of the Board**

As on March 31, 2025, the Central Board comprises 12 Directors out of which five are Executive Directors including Chairman with diverse educational backgrounds, experience levels, skill sets and competencies. The Central Board's collective expertise spans finance, technology, risk, cyber security, audit and corporate governance, with extensive experience in the banking and financial services industry. Please refer to the Annual Report of FY25 for detailed profiles and skill matrix of the Board.



#### Key highlights of the Board's composition



#### **Enhancing Board governance and performance excellence**

#### Performance evaluation of the Board

With an objective to continuously improve corporate governance practices, the Bank has engaged an external consulting firm to support the Bank in laying down parameters for performance evaluation of individual Directors, the Chairman, Board-level Committees and the Central Board as a whole. This partnership has resulted in the development of comprehensive performance evaluation frameworks. The Nomination and Remuneration Committee of the Board (NRC) reviews and approves the evaluation framework and criteria. These criteria are meticulously aligned with the relevant SEBI regulations and guidelines, including the SEBI (Listing Obligations and Disclosure Requirements) Regulations, 2015 and the SEBI Guidance Note on Board Evaluation, 2017. For the year FY 2024-25 performance evaluation of the Board has been conducted, reaffirming the Board's competence. The process also showcased the strong synergy and collaboration between the Board of Directors and top management.

#### **Board-level Committees**

The Central Board has constituted various Board Level Committees for efficiently conducting its business and ensures compliance with the regulatory and statutory requirements of the RBI and SEBI (Listing obligations and Disclosure Requirements) Regulations, 2015, among others. The Bank has an Executive Committee of the Central Board (ECCB) that manages issues falling within the Central Board's authority. In terms of the provisions of SBI Act and General Regulations, 1955 and Govt./ RBI/SEBI guidelines, the Central Board has constituted other nine Board Level Committees for Board oversight in crucial areas. The Bank aims to guarantee a high degree of independence in the composition of the Board Committees.

Committee Name	Key Responsibilities	Composition of Independent/ Non-Executive Directors	ESG Oversight Role
Audit Committee of the Board	Oversees the Bank's audit functions, financial reporting, risk management, IS audit policies, and accounting standards.	Executive - 0 Non-executive - 4 (Independence: 75%)	Ensuring ethical, transparent, and accountable governance
Risk Management Committee of the Board	Supervises policies and strategies for managing credit, market, and operational risks.	Executive - 2 Non-executive - 3 (Independence: 60%)	Systematic approach to climate-related risk management
Stakeholders Relationship Committee (SRC) cum Customer Service Committee (CSCB)	Addresses concerns of shareholders and investors, including share transfers, annual report distribution, and dividend-related issues.	Executive - 2 Non-executive -4 (Independence: 66.67%)	Ensuring stakeholder engagement and satisfaction
Special Committee of the Board for Monitoring of Large Value Frauds	Monitors and reviews significant fraud cases, identifies systemic deficiencies, oversees investigation progress, and recommends preventive measures.	Executive - 2 Non-executive - 4 (Independence: 66.67%)	Strengthening compliance, anti-corruption, and anti-money laundering measures

44

Key Responsibilities	Composition of Independent/ Non-Executive Directors	ESG Oversight Role
Oversees strategic IT planning, budgeting, risk assessment, and IT performance monitoring.	Executive - 2 Non-executive - 3 (Independence: 60%)	Upholding customer data privacy and cybersecurity
Evaluates and monitors the Bank's CSR initiatives in alignment with its Corporate Social Responsibility policy.	Executive - 2 Non-executive – 3 (Independence: 60%)	Promoting inclusive growth and equitable development
Conducts due diligence for the selection of Shareholder Directors, ensuring alignment with regulatory norms.	Executive - 0 Non-executive - 5 (Independence: 100%)	Enhancing leadership effectiveness and governance
Supervises loan recovery processes and ensures strategic interventions for non-performing assets.	Executive – 5 Non-executive – 5 (Independence: 40%)	Promoting sustainable and responsible financing
Reviews and assesses cases of wilful defaulters and non-cooperative borrowers to uphold financial discipline.	Executive – 1 Non-executive – 2 (Independence: 66.67%)	Strengthening ethical credit practices and financial accountability
	Oversees strategic IT planning, budgeting, risk assessment, and IT performance monitoring.  Evaluates and monitors the Bank's CSR initiatives in alignment with its Corporate Social Responsibility policy.  Conducts due diligence for the selection of Shareholder Directors, ensuring alignment with regulatory norms.  Supervises loan recovery processes and ensures strategic interventions for non-performing assets.  Reviews and assesses cases of wilful defaulters and non-cooperative borrowers to uphold	Responsibilities  Oversees strategic IT planning, budgeting, risk assessment, and IT performance monitoring.  Evaluates and monitors the Bank's CSR initiatives in alignment with its Corporate Social Responsibility policy.  Conducts due diligence for the selection of Shareholder Directors, ensuring alignment with regulatory norms.  Supervises loan recovery processes and ensures strategic interventions for non-performing assets.  Reviews and assesses cases of wilful defaulters and non-cooperative borrowers to uphold  Directors  Executive - 2  Non-executive - 3  (Independence: 60%)  Executive - 0  Non-executive - 5  (Independence: 100%)  Executive - 5  (Independence: 40%)

These Board-level committees help SBI in fostering value for its stakeholders and advancing a sustainable future. This commitment is reflected in its comprehensive sustainability strategy, which integrates social, environmental, and economic considerations in alignment with the Bank's Vision, Mission, and Values.

#### Sustainability governance structure

SBI is deeply committed to creating long-term value for its stakeholders while fostering a sustainable future. Aligned with its Vision, Mission, and Values, the Bank has adopted a holistic sustainability approach that integrates social, environmental, governance and economic considerations into its business strategy. To drive this agenda, SBI has set up a centralized Environment, Social, Governance & Climate Finance Unit (ESG & CFU). This unit is the nodal department for facilitating

delivery of Climate Finance by the Bank. It handles activities related to raising of funds including green LoCs, domestic green bonds/loans, sustainability linked instruments, green deposits etc. as well as ensures deployment of these funds by coordinating with various internal departments within the Bank. The unit reports to the Deputy Managing Director (Chief Credit Officer), who is also designated as the Chief Sustainability Officer of the Bank



#### Vision

To Lead India and the World in Climate Finance with a Pathway to Net Zero (Scope 1, 2, 3) for the Bank by 2055, Centenary year of SBI Formation.



#### Mission

#### By 2030, SBI aims to:

- Achieve **Net Zero** in Scope 1 and 2 emissions.
- Ensure that **7.5%** to **10%** of its domestic gross advances qualify as green advances.
- To achieve by 2030:
  - Net Zero in Scope 1 & Scope 2 emission
  - Facilitate at least 7.5% of domestic gross advances to be Green Advances
  - 25% of these green advances to be funded by green Lines of Credit from Multilaterals & DFIs/green bond/sustainability-linked instruments/green loans/domestic green deposits etc.

#### ESG and CFU roles and responsibilities

- To act as Nodal Unit for facilitating achievement of climate finance goals in the Bank.
- To coordinate with various national & international agencies for continuously striving to improve ESG rating of the Bank.
- End to End oversight for Green portfolio(liability/asset) of the Bank.
- To collate and showcase ESG initiatives taken by the Bank to demonstrate the Bank's commitment towards ESG.
- To engage with various regulators and Govt. of India for matters related with climate finance and its reporting.
- To coordinate with different BUs for channelizing new green/ climate focused products and building a strong pipeline to strengthen the Bank's green portfolio.
- ESG & CFU is perceived as a "Horizontal Business Unit", leveraging on the expertise of the various departments within the the Bank, making it the first of its kind within the Bank.



The Corporate Centre Sustainability Committee (CCSC), highest governance body on Sustainability, is chaired by the DMD, (CCO & CSO) of the Bank. The CCSC comprises of members from some of the core functions and business units of the Bank, which have a critical role to play in the Bank's sustainability initiatives. The committee conducts a quarterly review of the Bank's sustainability performance. The CCSC is entrusted with the responsibility of taking forward the Bank's sustainability agenda, with the help of the 17 Circle-level Sustainability committees.

The Circle Sustainability Committee (CSC) is chaired by the CGM of the Circle. The CSC monitors the progress in achieving the sustainability targets allotted to circles, implementation of the Bank's Carbon Neutrality roadmap, reporting on the progress against the targets allotted to circles for procurement of renewables and energy efficient equipment along with other roles.

#### Compliance

### Strengthening Compliance Culture for Sustainable Growth

The Bank is committed to cultivating and upholding a robust compliance culture, ensuring strict adherence to Regulatory and Statutory requirements for sustainable business growth. The Bank's governance function ensures that Central Board and the Top Management are informed of any Regulatory events that might impact the Bank. The Compliance Risk Management Committee

comprising of Senior Executives from various business verticals and support functions, maintains oversight on all compliance matters. The compliance status of the Bank is reviewed quarterly by the Central Board and its Audit Committee. The Bank conducts regular compliance training sessions for staff at all operational levels, including new hires, to emphasize the importance of complying with the Bank's internal systems, procedures, and KYC/AML/CFT guidelines. Mandatory courses are provided for all employees, including top executives, requiring them to complete e-lessons on KYC-AML/Compliance. The Bank is steadfast on instilling and fortifying a 'Compliance Culture' throughout the organization and is committed for preventing the misuse of its banking channels for money laundering and terror financing activities. A strong compliance culture is the foundation of responsible banking, ensuring ethical conduct, risk mitigation, and long-term sustainability. The Bank prioritizes regulatory excellence and data protection, ensuring adherence to evolving legal frameworks while upholding the highest standards of transparency and security.

Further, Compliance Department has also initiated steps for implementation of Digital Personal Data Protection Act, 2023 (DPDPA, 2023) in the bank. This exercise involves identifying obligations arising from the Act and putting in place necessary policies & guidelines for implementation in the bank. It also includes setting up necessary IT infrastructure to handle consent, Data principal rights request, grievance etc. in the bank. To bridge the knowledge gaps among

the operating functionaries and instil the importance of adherence to compliance, Compliance Awareness Meetings (CAMs) are being conducted across all Branches, 14285 such CAMs were held in FY 2024-25.

In order to enhance compliance within the Bank, a distinct team of compliance officials has been established at every level, including the LHO, Administrative Offices and Regional Business Offices. Compliance & risk officials at circles visit branches to assess and guide operating officials to bridge knowledge gaps. To ensure compliance at operating levels, a checklist of 16 designated roles have been shared with the branches as a ready reckoner.

Rigorous Testing of compliance with RBI Master Directions, Advisories and other directions and the Bank's internal policies and guidelines are carried out at Corporate Centre, Administrative Offices and at Branches and Processing Centers across the Bank.

#### **Monitoring of AML/CFT activities**

As required under PML Act 2002, AML-CFT Cell is monitoring the transactions with the help of AMLOCK software and filing suspicious transaction reports with FIU-IND. Transaction monitoring is strengthened on ongoing basis by implementing various developments in AMLOCK software thereby providing necessary tools to Case Analysts for making decision. AI/ML Engine has been implemented in AMLOCK which assigns risk score to an alert which helps a case Analyst to prioritize an alert. The AI/ML model has been recalibrated in October 2024 with enhanced attributes. The new emerging ML-TF risks observed by AML-CFT Cell are shared by way of typology with FIU-IND. AML-CFT Cell is compiling ML-TF Risk Assessment Report on annual basis. The report also contains actionables for owner BUs/Departments in the Bank for mitigation of ML-TF Risk. The report, after approval of RMCB is submitted to RBI. Customer risk Categorization, a fully automated process, is done by AML-CFT Cell on half yearly basis

To safeguard the Bank's channels from being misused for Money Laundering, AML-CFT Cell is sensitizing the operating units on issue of Money Mule and risk mitigants. To enable the AML-CFT framework of Regional Rural Banks,

AML-CFT Cell has conducted online workshop for 14 Regional Rural Banks during FY 2024-25.

#### **Ethical Conduct**

The Bank's Compliance Function, including its AML-CFT cell is also ISO 9001:2015 certified.

Ever since inception, the Bank has earned an impeccable reputation when it comes to upholding the highest standards of integrity and conduct. The Bank continuously endeavours to integrate its ethical principles into the operational framework. We are the first organization in the Indian Public Sector space to start an independent Ethics Department. The core idea is to strengthen the moral framework of the organization and upholding the highest standards of ethics, integrity and business conduct. To facilitate greater empowerment and faster decision making at all levels, the Bank has in place a 'Code of Ethics', woven around the values of STEPS (Service, Transparency, Ethics, Politeness & Sustainability).

The Code not only spells out expectations of the Bank from staff members but also guides on how to apply them in the daily conduct. The Bank has taken several other strategically important initiatives including formulation of Anti-Bribery & Anti-Corruption Policy, Conflict of Interest Policy, Staff Accountability Policy, Whistle Blower Policy and Gift Policy to further fortify the ethical framework and align the conduct of its employees with the Bank's values. The Bank has also centralized disciplinary authority structure with the implementation of first-of-its-kind Disciplinary Proceedings Management System (DPMS) which serves as a central database and repository for all disciplinary cases significantly enhancing transparency and strengthening the discipline management system within the Bank.

The Bank is committed towards nurturing an inclusive, secure, and safe environment for its women employees to unleash their full potential. The Bank has a dedicated 'Garima' Policy for implementation of Sexual Harassment of Women at Workplace (Prevention, Prohibition and Redressal), Act 2013. Garima (POSH) covers the entire process on matters relating to gender sensitivity

/I Q

and sexual harassment. The Bank regularly conducts webinars on 'Overview of Ethics & Garima POSH' for employees at all levels to ingrain ethical conduct into their personality. The Bank also conducts workshops for Internal Committees, to apprise them on the guidelines of the Bank's Garima Policy. The Bank has revamped its Garima portal to a fully digital portal which will provide a user-friendly

interface, streamlined submission, automated

notifications, Centralized Database, real time

analytics, and maintaining confidentiality. The

Bank has zero tolerance policy against sexual

harassment at workplace.

The Bank takes various initiatives to uphold and foster ethical values in the Bank. Some of our initiatives are daily broadcast of quiz series "How Ethical Are You?", with the intent to make ethical decision making as a reflex action for our employees. Department has recently started weekly series of "GARIMA: How Aware Are You?" to create awareness on Garima Policy among employees. Other broadcast series such as 'Talk the Walk', 'Ethics Beyond Work', 'Integrity in Action', 'Leadership@Byte', monthly ethics tutorials etc., are streamlined and have become a regular broadcast feature.

The Bank has also launched a new initiative "SBI way: Reflection of our action" which will provide a platform to employees to share their experiences, highlighting how they embraced the SBI way by overcoming ethical dilemmas in challenging situations.

The Bank conducts "Ethical Audit Survey" for the staff members to assess employee awareness of the Bank's ethics related policies, their perception of the organisational culture, and their alignment with the Bank's vision, mission, and values.

During the FY 2024-25, in an effort to create more awareness among the employees and enhance their understanding on the code of ethics and related policies, the Bank has expanded the reach through workshops and webinars, conducted online guiz for staff members on ethics and related policies, and reviewed staff accountability policy and conflict of interest policy.

Ethics & Business Conduct Department has conducted total 63 deliberations of workshops and webinars on Ethics/Garima Policy in FY 2024-25 for employees of different cadres.

#### **Policies and Framework**

The Bank maintains a comprehensive set of policies and frameworks that serve as the foundation for its systems and procedures. These policies are regularly reviewed and updated to align with evolving best practices and regulatory requirements, providing clear guidance to staff and ensuring compliance with regulatory standards. SBI's commitment to upholding the nine principles of the National Guidelines on Responsible Business Conduct (NGRBC) is reflected through proactive initiatives. These policies and documents are accessible at SBI's official website.

#### Policies and Framework



Policy on Doorstep Banking for Retail Customers



ESG Financing Framework



Policy on Issuance and Allocation of Green Deposits





#### **Strengthening Vigilance for Transparency and Integrity**

The Vigilance Department at SBI is led by a Chief Vigilance Officer (CVO) of MD rank, appointed by the Government of India in consultation with the Central Vigilance Commission (CVC). Reporting directly to the Chairman, the CVO plays a key role in formulating and overseeing the Bank's vigilance policies. To enhance vigilance oversight across Circles, Verticals, and Subsidiaries, six Additional Chief Vigilance Officers (Addl. CVOs) have been appointed

SBI organized training initiatives reaching over 27,000 officers and 41,000 Customer Service Points (CSPs), strengthening vigilance awareness.

on deputation. This structured vigilance framework ensures strict adherence to ethical banking practices and regulatory compliance.

As part of its efforts to foster a culture of integrity, the Bank observed Vigilance Awareness Week (VAW) from October 28 to November 3, 2024, promoting the theme "Culture of Integrity for Nation's Prosperity; across all communication channels, including ATMs, social media, and internet banking.

Awareness programs were extended to schools, colleges, and rural areas through Gram Sabhas. Additionally, the CVC's threemonth campaign on capacity building focused on procurement as a critical area, culminating in a two-day workshop at the State Bank Staff College, Hyderabad, attended by senior officials from CVC and SBI leadership. Training initiatives reached over 27,000 officers and 41,000 Customer Service Points (CSPs), strengthening vigilance awareness. The Vigilance Department conducted 1,326 preventive vigilance programs and 107 training sessions, while AI/ML-based monitoring helped identify high-risk branches for proactive investigations.

#### **Internal Audit and Control**

Internal Audit is an independent, objective assurance and advisory service, designed to add value and improve an organization's operations. Internal Audit function of the Bank operates as an independent entity with adequate authority and standing within the Bank. The Internal Audit Department (IAD), headed by Deputy Managing Director, functions under the guidance, supervision of the Audit Committee of the Board (ACB).

The Bank's internal audit function collaborates closely with the Risk Management and Compliance Departments to assess the effectiveness of controls, ensure adherence to internal processes and procedures and evaluate compliance with established standards. As part of Risk Focused Internal Audit, Internal Audit Department conducts various audits, viz. Risk Focused Internal Audit (RFIA) of domestic branches (offsite & onsite), Audit of Corporate Centre Departments [including Global IT Centre (GITC) Departments] involving Risk Focused Internal Audit, Validation Audit, Thematic Audit, Veracity Check, Control Testing, Process Audit, Special Audit, Studies, etc., Risk Focused Credit Audit (offsite & onsite), Legal Audit, Early Review of Sanctions, Information Systems Audit, Cyber Security Audit, Home Office Audit (of Foreign Offices), Concurrent Audit, Foreign Exchange Management Act (FEMA) Audit, Audit of Outsourced Activities (IT & Non-IT), Expenditure Voucher Audit, Compliance Audit and Management Audit.

#### **Key initiatives undertaken**

- Overage of Audit through hybrid mode of Audit with the guiding principle "more of offsite audit and less of onsite audit".
- Introduction of "Circle Heat Map" which empowers Circle Authorities to drive business improvements by bolstering compliance and addressing key operational gaps with precision and focus.
- Focus on exploring enhanced use of Artificial Intelligence (AI)/Machine Learning (ML) initiatives in internal audit process.
- Audit Bot "DIA", a utility for guidance to Branches on Credit Audit.
- Web Portal of all non-IT outsourced activities (other than Customer Service Points) rolled
- Automation of self-audit process in Risk Focused Internal Audit Modular Online Audit Report Processing System
- All India Webinar on Internal Audit conducted on 03.12.2024 (4539 officials have participated).
- External Assessment of Adequacy of Internal Audit Function is conducted by external audit consultant during FY 2024-25 to ensure that the Bank's Internal Audit function is in line with the Global Best Practices
- As part of sustainability/green initiative, IAD has introduced in its campus, compost machines, solar panels, harvesting pits and fountains.

#### Key achievements of the Internal Audit Department (IAD)

- Brihaspati Award for Excellence 2025: The Internal Audit Department (IAD) has been conferred with the prestigious "Brihaspati Award for Excellence 2025" by the Institute of Internal Auditors (IIA), India- Bombay Chapter, which is a mark of distinction, technical expertise intellectual and moral leadership.
- Quality Management System (QMS): The Bank's Internal Audit Department (IAD) has been awarded ISO 9001:2015 certification for QMS, benchmarking with the global best practices.

The Bank is committed to maintaining its impartiality and non-partisanship in political matters. It does not endorse political contributions or engage in sponsoring or funding political activities. SBI advocates for the use of only legal and ethical means to acquire competitive information and intelligence, which aims to promote fair competition, protect customers and ensure the integrity of the financial system. The Bank ensures fair trade practices in its business operations.

#### **Risk Management System**

#### Risk Management Approach

#### **Risk Management Process**

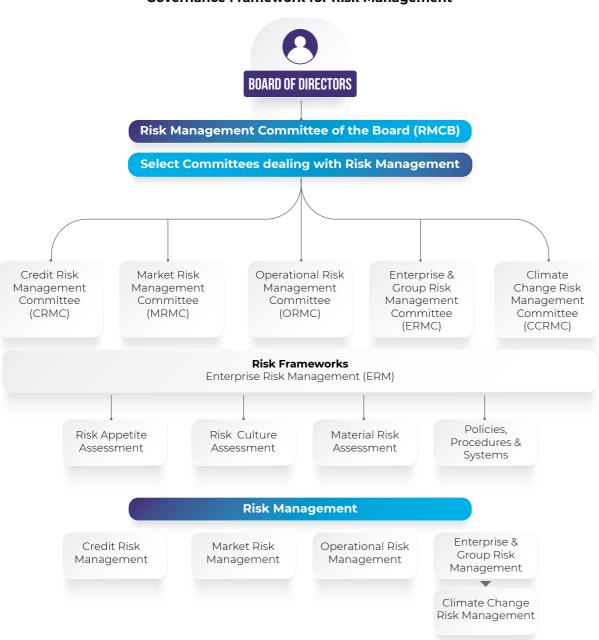
Independent risk measurement, monitoring and control functions are crucial aspects of ensuring the stability and soundness of a financial institution. The banking sector is exposed to several systemic risks, which have the potential to cause cascading impacts on the overall socioeconomic landscape. As the largest bank of the country, SBI has a critical role in the Indian economy. Recognising the significance of the Bank's role in the financial system, regulators have identified the Bank as a Domestic-Systemically Important Bank (D-SIB). This designation highlights the institution's importance and the need for robust risk management practices.

#### Risk Governance

To effectively manage risk, the Bank has established a robust governance mechanism. The Risk Management Committee of the Board (RMCB), led by an Independent Director, plays a pivotal role in overseeing risk-related activities Several executive-level committees are established to work on various thematic risks such as Credit Risk, Market Risk, Operational Risk, etc. Such robust governance mechanisms enable the Bank in its endeavour towards independent risk measurement, monitoring and control functions, along with its adherence to regulatory requirements and robust reporting structures. Furthermore, the Risk Management Department is certified by ISO 9001:2015. Presentations on various Risk Management topics are being presented regularly, in addition to periodic risk reporting to Board/Committees. The Internal Audit function undertakes systematic periodic review of the Risk Management processes and policies to ensure their effectiveness and compliance.



#### **Governance Framework for Risk Management**



The Bank has Risk governance framework with 3 lines of defence (LoD):

• First LoD: This line, consisting of operational management and business unit managers, is responsible for identifying, assessing, and managing risks within their respective areas, as well as implementing and maintaining internal controls. They are the primary risk owners. It includes frontline employees and dedicated operational roles such as Business unit heads, risk managers, relationship managers, branch

heads / credit officers, credit support functions who own and manage risks.

**Second LoD**: This line, comprising risk management and compliance functions, provides oversight and challenge to the first line, setting policies, defining risk tolerances, and ensuring compliance with regulations and internal controls. It includes committees at senior management and executive level, for setting control standards and oversee compliance.

• Third LoD: This line, consisting of internal audit, provides independent assurance to senior management and the board, that the first and second lines are operating effectively and that risks are being managed adequately.

The three lines of defence model ensures a robust and layered approach to risk management, with clear roles and responsibilities to prevent and mitigate risks effectively.

#### SBI's Comprehensive Risk Management Framework

#### **Market Risk Management**

#### **Policies**

- Investment Policy
- Trading Policy
- Market Risk Management Policy
- Market Risk Limit Policy
- Hedging Policy

#### **Capitals Impacted**









#### **Focus Areas**

- Identification and measurement of risks, control measures, monitoring and reporting systems
- Simulating various market risks scenarios to measure stress losses and initiate remedial measures
- Monitoring risk in the Bank's trading portfolio. Daily computation of stressed VaR for market risk and enterprise level VaR
- Risk Adjusted Performance Analysis of domestic and overseas portfolio
- Assessment, measurement, monitoring and mitigation of Model Risk
- Quarterly stress testing
- External validation of models used for market risk management are being performed every year

#### **Operational Risk Management**

#### **Policies**

- Operational Risk Management Policy
- Business Continuity and Operational Resilience Policy
- Loss Data Management Policy
- IT Risk Management Policy

#### **Capitals Impacted**











#### **Focus Areas**

- Ensuring that the Bank's operations can continue without any disruptions, even in the face of natural calamities
- Moving towards becoming Operationally resilient over a much longer horizon, rather than just recovering from short spells of disruptions
- Boosting confidence of all stakeholders
- Shifting from Branch/Business Unit BCP to the Bank Level Resilience
- Quarterly KRIs are monitored to ensure that risk remains within accepted thresholds.

- Credit Risk Mitigation and Collateral Management Policy
- Credit Risk Model Validation Policy
- Risk Rating Policy
- Country Risk Management Policy
- Policy on stressed sector identification
- Stress Test Policy
- IRB Asset Categorization Policy

#### **Capitals Impacted**











#### **Focus Areas**

**Credit Risk Management** 

- Framework to ensure quarterly monitoring and strengthening business opportunities and ESG risks
- Evaluation of borrower-specific Credit Risk IT platform for credit appraisal processes on Retail Loan Management System / Loan Lifecycle Management system (RLMS/LLMS) with CIBIL/CIC and RBI defaulters' lists
- Biannual Stress Tests on Credit Portfolios in line with RBI guidelines, industry best practices and changes in macroeconomic variables
- Openity Digitalisation of the customer-level Risk-Adjusted Return on Capital (RAROC) calculation and periodic risk-return analysis of critical portfolios
- Assessing borrowers on ESG criteria for identification of ESG risks associated with projects above a certain threshold
- Credit Risk Training: Credit risk assessment for employees dealing in any segment
- Quarterly exposure reviews in relation to internal and regulatory limits, industry risks, portfolio quality etc.
- External validation of various policies, tools, models etc. at various periodicity defined in terms of materiality framework.

#### **Enterprise and Group Risk Management**

#### **Policies**

- Enterprise Risk Management Policy
- Enterprise Model Risk Management Policy
- ICAAP Policy
- Policy on Bank's disclosures under pillar 3
- Group Risk Management Policy
- Group Liquidity Risk Management Policy

#### **Capitals Impacted**











#### **Focus Areas**

- Risk Appetite, Risk Culture Assessment, Reputational Risk. Strategic Risk and Material Risk Assessment Frameworks
- Preparation and reporting of regulatory returns such as Group LCR, Group NSFR, FINCON etc.
- Preparation and validation of annual **ICAAP** Document

#### **Climate Change Risk Management**

#### **Policies**

Climate Change Risk Management Policy

#### **Capitals Impacted**









### 

#### **Focus Areas**

- O Climate Change Risk Management Policy as a guidance for a transition towards low carbon and climate resilient operations and investments
- Identifying, assessing and managing the Climate related financial risks and devise mitigation plans
- O Committed to integrate climate-related risks into the centralised enterprise risk management programme

#### **Enterprise Risk Management Process**

Enterprise Risk Management (ERM) represents a proactive approach aimed at aligning and managing risk with strategic objectives at the enterprise level. This process incorporates globally recognized best practices, including the establishment of a Risk Appetite Framework, a Risk Culture Assessment Framework, and a Material Risk Assessment Framework.

In line with the bank's vision to integrate the role of risk to that of a strategic function, the Board has in place an ERM Policy. This policy encompasses the Risk Appetite Framework, which delineates limits for significant risks and includes corresponding monitoring parameters. To uphold the safety and stability of its operations, the bank has devised strategies to methodically measure, evaluate, monitor, and manage risks across its various portfolios. These frameworks are developed in accordance with international best practices.

To foster a robust risk culture, the bank has instituted a Risk Culture Assessment Framework. Furthermore, the Material Risk Assessment Framework conducts periodic analyses of risk-related parameters pertaining to Credit Risk, Market Risk, Operational Risk, and Liquidity Risk, among others. The findings are subsequently presented to the Enterprise and Group Risk Management Committee (EGRMC) and the Executive Committee of the Central Board (ECCB). The bank employs a comprehensive four-step approach to risk management.



#### **Factoring in Risk Assessment into ICAAP**

State Bank of India conducts a comprehensive Internal Capital Adequacy Assessment Process (ICAAP) on an annual basis to evaluate the adequacy of capital under both normal and stressed conditions at individual and group levels. Throughout the ICAAP, new and emerging risks are identified and rigorously analysed. The assessment encompasses Credit Risk, Market Risk, Operational Risk, Liquidity

Risk, Interest Rate Risk in the Banking Book (IRRBB), Credit Concentration Risk, and other relevant risks. Based on the assessment capital is allocated as necessary. The identification and discussion of new and emerging risks during the ICAAP reflects a proactive approach that ensures the bank is well-prepared to confront any potential challenges

#### **Business Continuity and Operational Resilience Policy**

To ensure that the Bank's operations can continue without any disruptions, even in the face of natural calamities, a comprehensive Business Continuity and Operational Resilience (BC & OR) Policy and Manual has been implemented. By adhering to industry-leading best practices, complying with ISO 22301:2012, and regularly reviewing and evaluating the Business Continuity Plan, the Bank is well-prepared to navigate any potential disruptions and maintain its operational resilience.



#### **Integration of Climate Risks into Risk Management Process**

The State Bank of India (SBI) is dedicated to enhancing its resilience in light of emerging climate risks. The Bank has instituted a high-level executive body known as the Climate Change Risk Management Committee. This Committee provides strategic guidance and oversight to ensure the integration of

climate considerations within the Bank's risk management framework. Furthermore, the Bank has developed a Climate Change Risk Management Policy aimed at mitigating risks while capitalizing on growth opportunities. The climate change risks encountered by the Bank can be classified into two primary categories:



Which arise from direct and observable alterations in the climate system, can lead to economic and financial losses. These risks are further categorized as acute risks, which are event-driven and stem from extreme weather phenomena such as floods, heatwaves, cyclones, or wildfires, and chronic risks, which emerge from long-term changes in climate patterns, such as rising temperatures, alterations in precipitation, and sea level rise.



Which emerge from changes in policies, technologies, and market dynamics necessary to address climate change and facilitate the shift towards a low-carbon economy. This category encompasses policy and legal risks, technological risks, market risks, and reputational risks.

The Bank is engaged in the process of developing methodologies and frameworks pertaining to climate risk in accordance with regulatory expectations and the Bank's climate-related aspirations. This will enhance the understanding of transition and physical risks associated with portfolios by measuring financed emissions and evaluating decarbonization pathways on a portfolio and sectoral basis.

The Bank aims to assess the potential impact of climate change risks on its portfolio by employing a Climate Risk Score Card consisting of both quantitative and qualitative metrics. Additionally, the scorecard will assist the Bank in engaging with borrowers regarding the material climate risks they face and their respective management plans for adaptation and mitigation.

Furthermore, the Bank has conducted an analysis of the potential vulnerabilities associated with physical risks affecting the locations of its domestic branches, offices, and ATMs. This comprehensive evaluation aims to enhance business continuity and bolster operational resilience, ensuring that the institution can effectively withstand and respond to various challenges that may arise.

#### Climate-related Risk Scenario Analysis

The utilization of scenario analysis offers insights into potential long-term pathways for the future, illustrating the relationship

between human activities, greenhouse gas emission concentrations, and global temperature changes. The Bank recognizes that climate change risks may adversely affect its portfolio. At the portfolio level, the Bank is in the process of establishing a framework to identify climate-related risks and develop mitigation plans for such risks. Efforts are ongoing to measure financed emissions, with subsequent scenario-based assessments intended to create roadmaps for integrating climate sustainability into the portfolio. The Bank will be closely following global and Indian regulatory developments/guidance in this regard

#### Building Risk Culture -Sensitising Employees on Risk Management

The Bank has implemented a RMCB-approved framework to assess risk culture among staff. To create an effective risk culture, the Bank provides continuous training, conducts annual surveys, sets up specific assessment groups, encourages active risk identification and reporting, promotes risk reporting and whistleblowing, and integrates risk culture into human resource processes. The Bank has conducted Risk Culture Survey in the current year with active participation of the eligible officials. It was observed that there is strong awareness on Risk Management practices and policies, across all levels of the staff.

### Special Trainings and Seminars on Climate Change Risk Management

• A webinar, "Train the Trainer", on Climate risk, was conducted for faculty members of the Bank's training institutes further to transmit the knowledge to the Bank's employees to implement a comprehensive approach for mitigation/adaptation of climate risk in the Bank.



• A series of webinars were also conducted for credit officials for decarbonisation pathways for various sectors/industries for better customer engagement. This will help manage climate risk by actively engaging with customers for mitigation/corrective steps, which will also help provide the required finance while driving the portfolio towards a low carbon emission.

**CREATION** 

**FACTOR INFLUENCING LONG-TERM VALUE** 

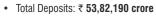
**EXTERNAL** 

#### **INPUT**

#### **MANUFACTURING CAPITAL**

- ATMs and ADWMs: 63.791
- New branches: 422
- New rural branches: 182
- BCs: **62**
- CSPs: >77,251
- 6 ATIs and 51 SBLIDs

#### **FINANCIAL CAPITAL**



- Total advances: ₹ 41,63,312 crore
- Market Capitalization: ₹7,13,970 crore

#### **INTELLECTUAL CAPITAL**

- Responsible Al and Al/ML model governance framework
- · Registered users on Retail Internet Banking: >13.9 crore
- · Digital transactions: 98%
- · Transforming the Future of Digital Banking: YONO 2.0
- · Launched eco-friendly financial products as a part of digital transformation
- · Use of Generative AI paradigm

#### **HUMAN CAPITAL**

- Existing workforce: 2,36,226
- Employee well-being
- Focus on diversity and inclusion

#### **NATURAL CAPITAL**



- Commitment to carbon neutrality by 2030
- · Robust sustainability governance structure
- · Climate Change Risk Management Policy
- · Green energy initiatives and products
- · Financing infrastructure initiatives
- ESG Financing Framework
- Integrating due diligence in credit rating
- · Sustainable business strategy
- · Building with green tariff
- STPs installed: 30

#### **SOCIAL CAPITAL**



- RSETI: 153
- . CSR Expenditure: ₹ 610.77 Cr
- Customer base: >52 crore
- Support to government schemes: PMJJBY, PMSBY. APY. PMJDY
- . Loan portfolio of SME: ₹ 5.06 lakh crore
- · Strengthening agri start-ups
- · Supporting sustainable farming practices

#### **OUR PURPOSE**

Vision: Be the Bank of Choice for a Transforming India



Committed To Providing Simple, Responsive and Innovative Financial Solutions

#### **Strategic Areas**



Risk

Financial Performance Governance

Learning

FOCAL POINT PRODUCTS & SERVICES



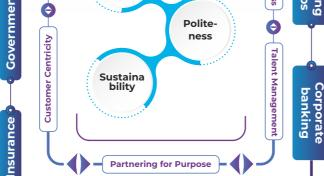


0 Service Transparency

Secui rities trading dealerships

0





**Partnering for Purpose** 

Merchant banking

**Key Enablers** 

**YONO 2.0** Range of products catering to diverse segments Diverse & talented workforce

Green Initiatives - SWAYAM kiosks, Paperless, Cardless Transaction, Green Channel Counters

End to end digital loan products

Verticalization & Specialisation for efficiency

#### **Material Topics Impacted**

- · Customer Satisfaction and Experience
- · Brand Image and Management
- · Employee Engagement
- · Financial Inclusion and Community Development
- · Economic Performance
- Data Security and **Customer Privacy**
- · Digital Leadership
- · Product Innovation with ESG Impact
- · Brand Image and Management
- · Employee Engagement
- · Training, Leadership Development, and Succession Planning
- · Climate Action
- · Natural Resource Management
- · Customer Satisfaction
- · Data Security and Customer Privacy
- · Financial Inclusion and Community
- · Value Chain Management

#### **Outputs**

#### **MANUFACTURING CAPITAL**



- · Total branches: 22.937
- Disability-friendly office premises
- ATMs with solar power backup: 3,534
- Branches opened in FY 2024-25: 422

#### **FINANCIAL CAPITAL**



- Net Profit: ₹ 70.901 Cr
- Net Interest Margin: 3.09% (whole Bank)
- Return on equity: 19.87%
- . Dividend per share value: ₹15.90
- Earnings per share: ₹79.44

#### **INTELLECTUAL CAPITAL**



- ISD is 27001:2022 certified
- · SBSOC for real-time monitoring and incident management
- · Suite of innovative digital offerings
- YONO registrations: >8.77 crore
- Employees trained for IS and cybersecurity through e-lessons: 1.75 lakh

#### **HUMAN CAPITAL**



- . Women in workforce: 65.148
- · Differently abled employees in the workforce: 5,831
- · More inclusive workforce
- Turnover rate: 4.5%
- Employee health benefits coverage: 100%

#### **NATURAL CAPITAL**



- . Amount sanctioned for RE projects: ₹ 76,736
- Trees planted: >16 lakh
- · Pages saved through YONO: 380.39 lakh
- · GHG emission monitoring and reporting
- Total RE consumption: 3,04,044 GJ • Total water consumption: 15,67,890 kL
- · Existing IBGC certified assets: 61

#### SOCIAL CAPITAL



- E-Mudra App for SME loan processing
- Shareholding in PMJJBY: 47%
- · Lending under agriculture and allied activities: ₹ 3.48.524 crore
- No. of PMJJBY beneficiaries: 7.13 crore
- No. of PMJDY beneficiaries: 15.11 crore
- CSR spend in aspirational districts: ₹16.50
- Basic saving bank accounts: 18.07 crore
- No. of PMSBY beneficiaries: 14.65 crore
- Aspirational districts covered: 61

#### **Outcomes**

#### MANUFACTURING CAPITAL



- · Highest customer touchpoints across India, including remote areas
- · Market share of installed ATMs and ADWMs: 29%
- Number of rural branches: 8,280
- National coverage: 28 states and 8 Union Territories
- Global coverage: 29 countries across six continents

#### **FINANCIAL CAPITAL**



- Long-term value creation
- Cost to income ratio: 51.64%
- Return on asset: 1.10%
- Return on Equity: 19.87% • Dividend per share value: ₹ 15.90
- Earnings per share: ₹ 79.44

#### INTELLECTUAL CAPITAL



- ISO 9001: 2015 Certification to
- Risk Management Department Inspection and Audit Department
- AML-CFT Department
- Incidents related to data breaches: Zero
- Digital advancement drives operational efficiency and personalised customer experience and strengthens financial inclusion

#### **HUMAN CAPITAL**



- Average Employee Training Hours: 60.21 · Dedication to gender inclusivity, equal employment
- opportunities, and culture of inclusion
- Retention rate: 99.82% Absentee rate: 1.41%

#### NATURAL CAPITAL



- · Total e-waste disposed through authorized vendors: 168.7 MT
- Emission reduction in Scope 1 and 2: 8.25% Sustainable projects financed: ₹ 20,558 crore

Emissions avoided through RE: 61,400 MTCO₂e

RE portfolio financed: ₹ 76,736 crore

#### **SOCIAL CAPITAL**



- Outsourced service providers trained:
- SME portfolio growth: YOY 16.86%
- FLC participants: 11,79,033
- . Digital loan disbursed: ₹ 3.91 lakh CSR Beneficiaries: >65 lakh
- · Aspirational districts covered: 94
- 1st Ranking in DSB Abhiyaan and DSB Digital Life
- Training to outsourced service providers: 55,857

# Stakeholder **Engagement** and Materiality **Assessment**



In today's complex and interconnected environment, the significance of engaging with stakeholders is more crucial than ever. SBI prioritizes clear and transparent communication and interaction with both internal and external stakeholders to foster sustainable growth and create long-term value. Engaging with stakeholders ensures aligning business practices and strategic goals with their expectations and build relationships that contribute to mutual success. This engagement also contributes to efficient and prompt risk management while addressing social, environmental and aovernance issues.

#### Stakeholder Engagement at SBI

SBI is committed to extending exceptional banking services to its stakeholders by promoting inclusion, forming strategic collaborations, and establishing impactful partnerships. Continuous stakeholder engagement enhances trust and transparency and ensures collaborative approach to challenges, development of innovative solutions thus enhancing value for its stakeholders. The Bank strives to provide enhanced customer experiences through

innovative and digital financial products and supports communities and society through financial inclusion & CSR activities. The Bank fosters supportive and inclusive work environment for its employees and ensures fair and ethical procurement practices for its suppliers and business partners. The Bank ensures compliance with legal and regulatory frameworks, long term profitability and sustainable financial returns for its shareholders & investors.

#### **Key Purpose of Stakeholder Engagement**

Through its engagement with stakeholders, the Bank identifies critical material topics that could impact (both positive and negative) the Bank along with strategically leveraging the opportunities and identifying potential risks for effective mitigation. SBI ensures meaningful and regular engagement with stakeholders by utilizing diverse communication channels and structured feedback mechanisms to understand and address the stakeholder concerns. The Bank also ensures transparency through regular reporting of different stakeholder groups and concerns.

SBI ensures information dissemination through accessible channels including digital platforms, community meetings, online/ offline surveys, feedback meetings etc. using clear and multilingual communication mode to cater to diverse stakeholder groups for a barrier free, inclusive, and culturally sensitive engagement. The stakeholder feedback is analysed by the respective business units and senior management to integrate the same in the Bank's strategic and operational planning.

#### Our Stakeholder Engagement Process and Framework

**Discussions to** determine kev stakeholders:

The Corporate Centre Sustainability Committee (CCSC), highest governance body for sustainability matters oversees the process

#### 2. **Prioritising for Excellence:** Stakeholders are prioritized on

impact

Engagement with the basis of their key stakeholders activities, business through appropriate channels for relationships and identification of material topics

**Engage to** 

**Collaborate and** 

Inspire:

#### Aligning **Expectations for Optimal Outcomes:**

Strengthening the relationship by addressing concerns and meeting the expectations of the stakeholders

#### Identification of Stakeholders

The Bank through consultation with the management, identified important internal and external stakeholders basis their influence, representation, dependency, responsibility and potential impact. Stakeholders have been assessed based on how much they affect or are affected by the Bank's decisions and activities. The stakeholders identified were prioritised basis their level of influence and interest.

The Bank proactively interacts with stakeholders to understand their concerns and expectations, which subsequently shapes the Bank's strategy towards identification of material topics. The key internal and external stakeholders of the Bank are highlighted below along with the stakeholder engagement framework depicting the mode of engagement, needs and expectations of stakeholders, and SBI's efforts towards enhancing stakeholder partnerships.

#### **EMPLOYEES**

Frequency of Engagement: Annual / Continuous

Vulnerable Group: Yes, especially employees with special abilities





#### **Mode of Engagement**

- Performance appraisal process
- Regular meetings with the management and leaders
- Online surveys
- Engagement Surveys



#### **Needs and Expectations of Stakeholders**

- Advancement in career, skill enhancement, and professional training opportunity
- Employee wellbeing and satisfaction
- Equal opportunities for specially-abled
- Gender equality
- Grievance redressal and timely response



Efforts of SBI for enhanced stakeholder engagement

- Employee engagement and welfare initiatives
- Timely Employee grievance redressal
- Employee satisfaction surveys and taking necessary initiatives through insights
- Online/offline training programmes for learning and development
- Training to visually and/ or hearing-impaired employees



#### **CUSTOMERS**

FY 2024-25

#### Frequency of Engagement: Continuous

**Vulnerable Group:** Yes, Pensioners, Women and Senior Citizens, People with disabilities (PWD) and beneficiaries of social security schemes





#### Mode of Engagement

- Customer feedback mechanismsOnline/Offline
- Oustomer satisfaction surveys
- One-on-one meeting with corporate customers



#### **Needs and Expectations of Stakeholders**

- Customer needs for centric solutions
- Enhanced customer service, experience and reduced turnaround time
- Financial literacy and awareness of products and digital banking
- Enhancing access to products and services for PWD/ senior citizens
- Timely redressal to customer grievances/complaints



Efforts of SBI for enhanced stakeholder engagement

- Customer Relationship Management (CRM) engages with customers and record feedback and grievances
- Net Promoter Score to measure customer satisfaction and loyalty
- Inclusive infrastructure, services, and digital offerings
- Doorstep Banking Services
- Banking Correspondent Customer Service Points to include underserved areas into banking sector and increase disposable income of people

#### INDUSTRY ASSOCIATIONS

Frequency of Engagement: Need-Basis

Vulnerable Group: No





#### **Mode of Engagement**

- Memberships and Association meetings
- Conferences and Seminars
- Communication emails
- Industry event partnership



#### Needs and Expectations of Stakeholders

- Collaboration for policy advocacy and growth
- Remain informed about market trends and industry developments
- Peer learning



Efforts of SBI for enhanced stakeholder engagement • Collaborating with reputed organizations on banking, ESG and identified industry-specific issues

Frequency of Engagement: Quarterly **Vulnerable Group:** No





#### Mode of Engagement

- Webcasts and audio calls
- Investor conferences
- Annual General Meetings



#### Needs and Expectations of Stakeholders

- Financial Performance Transparency
- Operational Performance with focussed growth
- **O** ESG Performance and Integration
- Declaration of dividend
- Claim-related concerns



Efforts of SBI for enhanced stakeholder engagement

- Ethical and transparent business conduct
- Strong credit risk evaluation and management
- Management of Non-performing Assets
- Portfolio and investment diversification and strong creditworthiness
- Financial stability



#### LOCAL COMMUNITIES

Frequency of Engagement: Monthly **Vulnerable Group:** Yes



#### **Mode of Engagement**

- Community consultations
- Welfare programmes
- Project assessment
- CSR activities



#### **Needs and Expectations of Stakeholders**

- Promoting socioeconomic transformation through new areas of intervention
- Job-creation
- Better quality of life
- Creating sustainable and responsive community systems



Efforts of SBI for enhanced stakeholder engagement

- OSR activities to support national priorities
- Implement CSR initiatives through CSR arm of the Bank SBI
- Support national initiatives and policies through grants
- Financial literacy programmes through FLCs
- Non financial support through CFL



Frequency of Engagement: Need-Basis **Vulnerable Group:** No



#### **Mode of Engagement**

- Social media interactions
- Press releases



#### **Needs and Expectations of Stakeholders**

- Understanding overall socioeconomic requirements of the nation
- Promote social inclusion
- Financial literacy and inclusion



Efforts of SBI for enhanced stakeholder engagement Timely communication of initiatives, their impact and way forward

#### **REGULATORY BODY**

Frequency of Engagement: Need-Basis **Vulnerable Group:** No



#### **Mode of Engagement**

- Meetings to discuss mandates or regulations
- Annual filings with regulators



#### **Needs and Expectations of Stakeholders**

- Onsultation and feedback for public policy development
- Compliance and disclosures
- Implementation of social schemes



Efforts of SBI for enhanced stakeholder engagement

- Ompliance and ethics-oriented culture, related policies and framework
- Contribution to government schemes
- Contribution to development of policies and regulatory frameworks

66

#### **SUPPLIERS & VENDORS**

Frequency of Engagement: Continuous/ Annual performance review

Vulnerable Group: Yes, including MSMEs and Women-owned organizations



#### Mode of Engagement

- Vendor meets
- Orievance Redressal Mechanism



#### Needs and Expectations of Stakeholders

- Oovernance and ethical practices
- Ensuring quality checks and compliance
- On-time payments
- Operational efficiency
- Local procurement
- Standardised procurement



Efforts of SBI for enhanced stakeholder engagement

- Regular trainings and awareness programmes of value chain partners
- Board approved outsoursed policies
- Abide by government -accepted selection processes for vendor ophoarding.
- Regular audits for outsourced activities from non-IT vendors

#### **Materiality Assessment**

The Bank operates in a complex financial ecosystem influenced by a wide array of ESG factors. A materiality assessment enables banks to identify and focus on the ones most relevant to their stakeholders. The Bank identifies, assesses the impacts and evaluates the factors that are most significant to its business operations and have a potential influence on its stakeholders, on an ongoing basis, prioritizing the crucial ESG material topics and must be addressed in its operations and value chain.

# Approach & methodology of materiality assessment conducted by the Bank

SBI conducted a comprehensive materiality assessment exercise in FY 2022-23 in alignment with GRI Sustainability Reporting Standards. The Bank through engagement with critical internal and external stakeholders, identified through the process, as detailed

above, conducted this exercise.

- The first step was identifying ESG material topics through an overview of the Bank's own activities, activities undertaken by business relationship partners, type of products & services offered, peer review and stakeholder engagement. These topics were evaluated for impact on the Bank's business, its importance to stakeholders and impact of the Bank on environment & society (double materiality). A comprehensive list of 27 ESG topics was developed through this process.
- Suitable stakeholder engagement methods were employed to gather feedback from the identified stakeholders on potential material issues. The Bank collected feedback from internal (employees) and external stakeholders (retail customers, wealth customers, local community representatives and investors) through customised questionnaires. The questions were designed to assess the likelihood, magnitude and impact of risks

and opportunities associated with each material topic. Mitigation measures were suggested for negative impacts identified. Also, potential positive impacts were identified for leveraging the opportunities.

- The Bank assessed the relative significance of identified impacts (through qualitative and quantitative analysis) to prioritize and take appropriate measures to address the impacts. The material topics were subsequently prioritized based on perspectives from both the management and stakeholders.
- The significance of the impact was evaluated by establishing threshold to identify very high priority, high priority, and medium priority material topics. The findings were reviewed by Corporate Centre Sustainability Committee (CCSC), highest governance body on sustainability. This ensures alignment with the Bank's strategy, risk appetite and reporting goals.



SBI's Corporate Centre Sustainability
Committee (CCSC) is the highest
governance body for sustainability in the
Bank that oversees the process, reviews,
approves and provides sign-off on the ESG
material topics.

A materiality assessment refresher exercise was conducted by the Bank in FY 2023-24 to capture any emerging requirement and changes in the material topics of the Bank. The exercise included review of peer practices, ESG standards and frameworks and leadership discussions. An impact analysis was carried out through internal consultations and discussions with the leadership. It included identifying

major business risks and opportunities together with functional leaders, mapping relevant KPIs and targets with the Bank's operations. The business implications of ESG risks were evaluated through leadership survey and the findings were analysed alongside the previous year's stakeholder survey to update the materiality matrix. The exercise led to the identification of three (3) new material topics for addition in the Bank's key material topics, i.e., Digital Leadership, Economic Performance, Climate Action. The CCSC approved the addition of the three key material topics crucial to the business, making the total list of 15 key material topics for the Bank.

The 15 ESG material topics for FY 2024-25 have been kept the same as identified in the previous fiscal year as there has been no significant change in the internal/external activity or business relationships of the Bank and has also been approved by the CCSC committee.

#### Materiality Matrix

### Material Topics: Grasping Their Importance and Influence Across ESG Metrics

Materiality matrix serves as a vital tool for SBI in identifying and prioritizing the environmental, social, and governance (ESG) issues that are most relevant to its stakeholders and business operations. By analysing these material topics, SBI aims to integrate sustainability into its strategic decision-making, ensuring that it addresses key concerns while fostering long-term value creation and promoting responsible business practices.

The Bank has identified 15 material topics which are of strategic relevance to its operations. The topics are evaluated on two dimensions: impact on SBI's business and importance to the relevant stakeholders and external environment.



68

FY 2024-25

### **Materiality Matrix**

# environment and society business operations

$\overline{}$		
읈		
ř		
D		
_		
$\equiv$		
$\equiv$		
I		

70

### **High Priority**

- Brand Image and Management
- Data Security and Customer Privacy
- Employee Engagement
- Product Innovation with ESG Impact

### **Medium Priority**

- Natural Resource Management
- Training, Leadership Development and Succession Planning
- Value Chain Management

### **Very High Priority**

- Climate Action
- Customer Satisfaction and Experience
- Digital Leadership
- Economic Performance
- Financial Inclusion and Community Development

### **High Priority**

- Orporate Governance and Ethics
- Regulatory Compliance
- Sustainable Business Strategy

### Impact on SBI's business

Material Topic	Mapped Capital	Linkage with GRI Standards and disclosures
		<ul> <li>GRI 201: Economic Performance 2016</li> </ul>
Climate Action	Natural Capital	<ul> <li>GRI 302: Energy 2016</li> </ul>
		• GRI 305: Emissions 2016
Customer Satisfaction	Social Capital	<ul> <li>GRI 416: Customer Health and Safety 2016</li> </ul>
and Experience		ORI 418: Customer Privacy 2016
		<ul> <li>GRI 201: Economic Performance 2016</li> </ul>
Digital Leadership	Intellectual Capital	<ul> <li>GRI 417: Marketing and Labelling 2016</li> </ul>
		ORI 418: Customer Privacy 2016
Economic	Financial Capital	<ul> <li>GRI 201: Economic Performance 2016</li> </ul>
Performance		GRI 202: Market Presence 2016
Financial Inclusion and Community Development	Social and Relationship Capital	GRI 413: Local Communities 2016

Material Topic	Mapped Capital	Linkage with GRI Standards and disclosures
Brand Image and Management	Intellectual Capital, Manufacturing Capital	<ul><li>GRI 417: Marketing and Labelling 2016</li></ul>
Data Security and Customer Privacy	Intellectual Capital	<ul><li>GRI 410: Security Practices 2016</li><li>GRI 418: Customer Privacy 2016</li></ul>
Employee Engagement	Human Capital	<ul> <li>GRI 404: Training and Education 2016</li> <li>GRI 405: Diversity and Equal Opportunity 2016</li> </ul>
Product Innovation with ESG Impact	Intellectual Capital, Manufacturing Capital	GRI 201: Economic Performance 2016
Corporate Governance and Ethics	Social and Relationship Capital	<ul> <li>GRI 205: Anticorruption 2016</li> <li>GRI 206: Anticompetitive Behaviour 2016</li> <li>GRI 406: Non discrimination 2016</li> <li>GRI 407: Freedom of Association and Collective Bargaining 2016</li> <li>GRI 408: Child Labor 2016</li> <li>GRI 409: Forced of Compulsory Labor 2016</li> </ul>
Regulatory Compliance	Stakeholder and Relationship Capital	<ul> <li>GRI 205: Anticorruption 2016</li> <li>GRI 206: Anticompetitive Behaviour 2016</li> <li>GRI 405: Diversity and Equal Opportunity 2016</li> <li>GRI 411: Rights of Indigenous People 2016</li> <li>GRI 417: Marketing and Labeling 2016</li> </ul>
Sustainable Business Strategy	Intellectual Capital	<ul> <li>GRI 2: General Disclosures 2021</li> <li>GRI 2-12: Role of the Highest Governance Body in Overseeing the Management Impacts</li> <li>GRI 2-22: Statement on Sustainable Development Strategy</li> </ul>


Material Topic	Mapped Capital	Linkage with GRI Standards and disclosures
Natural Resource Management	Natural Capital	<ul><li>GRI 303: Water and Effluents</li><li>GRI 304: Biodiversity</li></ul>
Training, Leadership and Succession Planning	Human Capital	<ul> <li>GRI 401: Employment</li> <li>GRI 404: Training and Education</li> <li>GRI 405: Diversity and Equal Opportunity</li> <li>GRI 406: Non discrimination</li> </ul>
Value Chain Management	Social and Relationship Capital	<ul> <li>GRI 204: Procurement Practices</li> <li>GRI 308: Supplier Environmental Assessment</li> <li>GRI 414: Supplier Social Assessment</li> </ul>

### Material topics and corresponding risks and opportunities

The Bank comprehends the impact of each identified material topic to develop sustainable strategies and long-term value creation. Matrix below outlines the nature of identified material issues and their impact on the business. It also includes outcomes from stakeholder engagement and materiality exercise. It presents the key material topics identified through assessment process,

highlighting actual and potential impact of identified material topics and the areas where SBI focuses its efforts to drive sustainable value creation.

Out of the 15 material topics, 9 have been identified as opportunities and remaining 6 have potential to pose risks to the Bank's operations.





Legend to the below matrix: Risk Opportunity

Material Issues Identified	Rationale for Identifying as Risk/ Opportunity	Financial Implication / Impact	Affected Stakeholders	Mitigation for Risk Commitment/ Policies for Opportunity	Targets/Performance for FY 2024-25
Enhancing the Bank's brand image by building rust, incorporating ethics & ransparency in operations	Brand management shapes the Bank's reputation and customer trust. A strong brand attracts clients, fosters loyalty, enhances credibility and enhances sustainable growth.	Potential Positive Impact	<ul><li>Investors</li><li>Customers</li></ul>	<ul> <li>Marketing &amp; Communication         Policy guides marketing and         communication strategies to         strengthen the brand keeping in         view the Bank's vision, mission, and         customer centricity.</li> <li>Marketing &amp; Communication         Department collaborates to align         brand and product messaging         with design aesthetics for variety of         stakeholder groups.</li> <li>The Bank invests in community         development programs to develop         positive brand image and trust         among local community.</li> <li>Emphasizing effective and positive         communication by leveraging media         channels.</li> </ul>	<ul> <li>Maintain its position to be top Bank and most trusted Bank in India and globally.</li> <li>Increase the Bank's social media engagement by 20% annually.</li> <li>Increase brand value.</li> <li>Performance FY 2024-25</li> <li>Brand Value 2025- USD 9.6 billion, 6th Most valuable brand in India as ranked by Brand Finance Report 2025.</li> <li>Best Bank in India for the year 2024 by Global Finance Magazine.</li> <li>4th Most Trustworthy Bank Globally by Newsweek for the year 2024.</li> <li>5th Strongest Indian Brand 2024 by Brand Finance Indial00 2024.</li> <li>24th Global Rank in 2024 Brand Finance Global 500 list of the world's strongest brands.</li> <li>Website traffic increased by 12%.</li> <li>Increased digital media engagement by 9%.</li> <li>SBI won Silver medal for best use of social media in Brand Activation in 9th DigiXX 2025 awards.</li> </ul>
Climate Action  Addresses operational risks arising due to extreme climate events/ natural disasters.  -Compliance to regulations on climate action	Climate change can pose disruptions caused due to natural disasters and may interrupt the operations of the Bank, resulting in losses. Climate change poses physical and transition risk for the Bank.	Potential Negative Impact	<ul> <li>Investors</li> <li>Customers</li> <li>Investee         <ul> <li>Companies</li> </ul> </li> </ul>	<ul> <li>Comprehensive Business Continuity and Operational Resilience (BC &amp; OR) Policy and Manual to ensure continuity of the Bank's operations during disruptions including natural calamities restore business during disruptions.</li> <li>Climate Change Risk management policy addressing climate change concerns by identifying and managing climate related risks and opportunities.</li> <li>The Sustainability and Business Responsibility Policy determines the Bank's efforts to adapt and operate efficiently in an environment filled with risks and opportunities.</li> <li>ESG &amp; Climate Finance Unit to act as a nodal unit for climate finance and monitoring the Bank's carbon footprint and development &amp; implementation of roadmap to achieve Bank's Carbon neutrality (scope 1 &amp; 2) target by 2030.</li> <li>The Bank is in the process of measurement of financed emissions and evaluating decarbonisation pathways on a portfolio and sectoral</li> </ul>	<ul> <li>Targets</li> <li>Target to achieve at least 7.5% of domestic gross advances to be Green by 2030.</li> <li>Target to be carbon neutral (Scope 1 and 2) by 2030.</li> <li>Target to be Net zero target (Scope 1, 2 and 3) by 2055.</li> <li>Implement 100% renewable energy usage across Bank's corporate offices and ATMs by FY 2029-30.</li> <li>Achievements (up to March 31, 2025)</li> <li>March 31, 2025 the outstanding Green Advances was 1.56% of the Bank's total advances.</li> <li>Roadmap in place for achieving Carbon Neutrality in international prevails of the service of the service</li></ul>

FY 2024-25

Material Issues Identified	Rationale for Identifying as Risk/ Opportunity	Financial Implication / Impact	Affected Stakeholders	Mitigation for Risk Commitment/ Policies for Opportunity	Targets/Performance for FY 2024-25
Corporate Governance and Ethics  Practicing corporate governance, ethical and transparent practices through strong corporate governance practices anchored in transparency, integrity and accountability	Lack of strong governance can result in regulatory penalties, legal issues, financial and reputational loss, and loss of investors/ stakeholder trust. It can also impact market position and may impact profitability.	Potential Negative	<ul> <li>Board and KMPs</li> <li>Investors</li> <li>Customers</li> </ul>	<ul> <li>A diverse Board with varied expertise and strong financial oversight ensures regulatory compliance and implementation of ethical practices.</li> <li>Comprehensive policies and procedures to ensure accountability and transparency on compliance, ethical conduct, cyber security data privacy, anti-corruption, and money laundering, etc.</li> <li>Regular inspection and audits to ensure compliance.</li> <li>9 Board level committees for oversight on crucial areas.</li> <li>Independent Ethics department to uphold the highest standards of</li> </ul>	<ul> <li>Performance for FY 25</li> <li>Performance evaluation of the Board was carried out in FY 2024-25 reaffirming the Board's confidence in Bank's Governance values.</li> <li>More than 1.76 lakh of employees trained on Code of Ethics through e-learning modules.</li> <li>Ethical Audit Survey have been completed in two circles namely Thiruvananthapuram and Jaipur Circle in FY 2024-25.</li> </ul>
Customer Satisfaction  Delivering exceptional customer service that exceeds expectations and build lasting relationships	Customer satisfaction directly impacts customer trust and loyalty.  It leads to enhanced brand reputation, customer retention, business prospects and profitability	Actual Positive	<ul><li>Customers</li><li>Employees</li><li>Investors</li></ul>	<ul> <li>integrity and conduct.</li> <li>The Bank complies with Customer Rights, Grievances Redressal and Compensation Policy, mandated by RBI, ensuring protection of customer rights and improvement in overall Banking experience.</li> <li>Integrated CRM solution for enhanced customer engagement across all touchpoints.</li> <li>Round the day (24*7*365) contact centre with IVR and toll-free numbers</li> </ul>	Targets  Target to achieve a NPS of 75%.  Performance for FY 25  Bank achieved 1st rank in promoting Doorstep Banking Services across multiple campaigns.
				<ul> <li>available in regional languages for easy customer complaint resolution.</li> <li>Continuous monitoring of customer satisfaction through metrics including CSAT, NPS and CES.</li> <li>The Bank hired an external agency to conduct lacconity visits to 3100+</li> </ul>	BRANCH CHANNELS BANK LEVEL CHANNELS  CSAT  (Out of 4) 3.92 3.55 3.59
				to conduct Incognito visits to 3,100+ branches.  Calling Dissatisfied Customers (Branch Channel).  Feedback submission through QR Code by Customers / Non -Customers.	NPS (Out of 100%) 95.24% 92.82 % 94.00%

Material Issues Identified	Rationale for Identifying as Risk/ Opportunity	Financial Implication / Impact	Affected Stakeholders	Mitigation for Risk Commitment/ Policies for Opportunity	Targets/Performance for FY 2024-25
Data Security and Customer Privacy  Focusses to protect the Bank's assets, customer's personal and financial information from unauthorized access, breaches, and misuse. This involves implementation of robust cybersecurity measures, adhering to data protection regulations and strict Information Security protocols.	Cybersecurity may pose a risk due to regulatory non-compliance with data protection regulations. Also, data breaches may lead to customer distrust, impacting customer retention.	Potential Negative	<ul> <li>Customers</li> <li>Employees</li> <li>Investors</li> <li>Value chain partners</li> </ul>	<ul> <li>The Bank has implemented policies and plans, including the Boardapproved Cyber Security Policy &amp; Standards v7.0, Cyber Security Audit Policy, Group Cyber Security Policy and Cyber Crisis Management Plan.</li> <li>The Bank has robust cybersecurity framework to safeguard customer data.</li> <li>The Bank conducts periodic internal and third-party audits to ensure compliance with Privacy Policy and uphold the highest standards of data protection.</li> <li>Customers receive detailed information on privacy matters and, including data collection, usage, and their rights. Customers can consent for opt out for data processing.</li> </ul>	<ul> <li>Targets</li> <li>Ensuring zero successful hacking incidents.</li> <li>Achieve 100% coverage of the concerned employee training on data security.</li> <li>Performance in FY25</li> <li>Employees trained on IS and cybersecurity: 1.75 lakh</li> </ul>
Pocusses on the Bank's ability to leverage digital technologies to transform its operations, fostering a culture of constant digital evolution and be future ready Bank	Digital Leadership can enhance customer acquisition, improve customer experience, enable datadriven decision-making, ensure agility and competitive advantage in digital era resulting in increased market share.	Actual Positive	<ul><li>Employees</li><li>Customers</li><li>Investors</li><li>Regulators</li></ul>	<ul> <li>The Bank leverages cutting-edge technology and innovative solutions to deliver seamless and efficient banking experiences.</li> <li>The Bank leads digital banking space with constant technological innovations across digital, mobile, and card services.</li> <li>The Bank's multi-channel model offers customers a wide array of operational convenience.</li> <li>The Bank also collaborates with fintech companies and financial institutions that enable the Bank to innovate and provide cutting-edge solutions to its customers.</li> </ul>	<ul> <li>Targets</li> <li>Achieve 10% increase in YONO app registrations y-o-y.</li> <li>Increased savings accounts opening through YONO</li> <li>Achieve more than 90% Digital adoption by customers (Includes Digital, ATM + CDM, BC Channel).</li> <li>Performance in FY 25</li> <li>Achieved 18.21% (1.35 Cr) increase in YONO Registration y-o-y.</li> <li>Average daily logins to YONO-1.29 Cr+</li> <li>64% of saving accounts opened through YONO in FY25</li> <li>&gt;98% transactions through alternate channels</li> </ul>

Material Issues Identified	Rationale for Identifying as Risk/ Opportunity	Financial Implication / Impact	Affected Stakeholders	Mitigation for Risk Commitment/ Policies for Opportunity	Targets/Performance for FY 2024-25
Economic Performance  The Bank's economic performance and financial support contributes to job creation and overall development of the country.	Strong Economic Performance can lead to long term success and resilience against economic fluctuations.	Actual Positive impact	<ul><li>Investors</li><li>Customers</li></ul>	The Bank is focusing on diversifying investment portfolios, enhancing risk management practices, digital leadership and fostering innovation in financial products and services.  These actions aim to bolster resilience against economic fluctuations, ensure sustainable growth and optimise returns for stakeholders while minimising associated risks.	<ul> <li>Targets</li> <li>Achieve Net Interest Margin of 3.58% (domestic) and 3.35% (whole Bank).</li> <li>Achieve Return on Assets of 1.10%</li> <li>Attain Return on Equity of 20.50.</li> <li>Performance in FY 25</li> <li>Net interest margin Domestic: 3.22 % and Whole Bank: 3.09%</li> <li>Net profit: ₹ 70,901 crore</li> <li>RoA: 1.10%</li> <li>RoE: 19.87%</li> </ul>
Employee Engagement  Fostering an inclusive work culture that enhances job satisfaction, collaboration, positive work environment, career growth and prioritises physical and mental wellness of employees.	Engaged employees remain motivated and committed to their work leading to higher productivity and efficiency. A high level of employee engagement reduces the turnover rate ensuring high employee retention	Actual Positive	<ul><li>Employees</li><li>Customers</li><li>Regulators</li></ul>	<ul> <li>The Bank conducts an annual employee survey to track employee metrics related to job satisfaction, stress levels, purpose, and happiness.</li> <li>The Bank has implemented several health and wellness initiatives implemented to support employee's physical and mental well-being leading to higher productivity.</li> <li>The Bank maintains a gender-equal compensation philosophy, ensuring pay parity between female and male employees.</li> <li>The Bank provides several benefits for employees including parental leave, medical care and post-retirement benefits.</li> </ul>	<ul> <li>Targets</li> <li>Ensure 100% accessibility to differently abled employees and customers.</li> <li>Performance in FY 25</li> <li>Abhyuday 2.0 survey, conducted in FY 2024-25 not only for measurement of employee satisfaction but also about ensuring sustained growth, consistency and resilience within our workforce.</li> <li>Major initiatives introduced post-survey: Employee Happiness Survey, LEAP (Leveraging Engagement &amp; Achieving Persistently), Employee Contribution Score Dashboard, Implementation of Super.</li> <li>100% gender pay parity.</li> </ul>

Material Issues Identified	Rationale for Identifying as Risk/ Opportunity	Financial Implication / Impact	Affected Stakeholders	Mitigation for Risk Commitment/ Policies for Opportunity	Targets/Performance for FY 2024-25
Financial Inclusion and Community Development  Enhancing financial literacy and inclusivity through accessible services and digitalisation of products & services. Community development initiatives to promote economic and social wellbeing of the communities	Empowering underserved communities and expanding financial reach stimulates growth, increases inclusivity, reduces poverty and enhances financial stability, fostering an increased customer base.	Actual positive impact	<ul> <li>Customers</li> <li>Local community</li> <li>Regulators</li> </ul>	<ul> <li>Expanding affordable financial services and promoting financial inclusion through range of financial products &amp; services to underserved groups.</li> <li>The Bank reaches underserved populations through a large network of branches, digital offerings and through Business Correspondents (BCs) and Customer Service Points (CSPs).</li> <li>It offers affordable microinsurance (PMJJBY and PMSBY) and pension schemes (APY) for social security in the unorganised sector for unbanked and low-income group.</li> <li>The Bank provides non-financial support through 595 nationwide Centres for Financial Literacy (CFLs), nationwide offering free financial education, credit counselling and promoting electronic payments, aligned with RBI directives to enhance financial literacy in rural areas.</li> <li>Skill development and training through 153 Rural Self Employment Training Institutes (RSETIs) across 29 States &amp; Union Territories.</li> <li>Social upliftment through Bank's CSR activities, which include healthcare, education, livelihood, etc.</li> </ul>	<ul> <li>Performance in FY 25</li> <li>Conducted 28,097 Financial Literacy camps (FLC) and 2,05,734 camps through Centre for Financial Literacy (CFL).</li> <li>Achieved PMJJBY cumulative enrolments 7.13 Cr</li> <li>Achieved PMSBY cumulative enrolments 14.65 Cr</li> <li>Achieved APY cumulative enrolments: 1.73 Cr</li> <li>Number of Basic Saving Bank Deposit (BSBD) accounts opened: 18.07 crore.</li> <li>8,280 branches in rural areas.</li> <li>Deployment of ₹610.77 crore on community initiatives with approx. 65 lakh beneficiaries during FY 2024-25.</li> </ul>
Matural Resource Management  Minimizing environmental impact by reducing emissions in the Bank's internal operations and implementing sustainable practices	Indiscriminate use of scarce natural resources can result in environmental degradation having long-term negative effects on the Bank's operations and ESG goals. This can also pose operational, regulatory, and reputational risks for the Bank.	Potential negative	<ul><li>Investors</li><li>Customers</li><li>Employees</li></ul>	<ul> <li>Sustainability and Business         Responsibility policy outlines the         Bank's commitment to adapt and         operate efficiently and sustainably.</li> <li>Target to achieve carbon neutrality         in Scope 1 and Scope 2 emissions         by 2030 through a comprehensive         approach involving increased usage         of energy efficient technologies and         share of renewable energy in the         Bank's internal operations.</li> <li>End to end digital product offerings         along with digitalization of internal         operations. The Bank's flagship         digital app, YONO, enhances business         operations, enriches customer         experience and substantially reduces         paper usage.</li> </ul>	<ul> <li>Targets for FY25</li> <li>Shifting to 100% renewable energy for Bank's operations by 2030.</li> <li>Target to be carbon neutral in internal operations by 2030.</li> <li>Performance in FY 25</li> <li>Savings of over 380.39 lakh pages through YONO journeys.</li> <li>61,400 MTCO<sub>2</sub> e emissions avoided.</li> <li>Plantation of more than &gt;16 lakh trees.</li> <li>Installed 542 rainwater harvesting systems to conserve water at its facilities.</li> <li>30 STPs for treatment of wastewater.</li> </ul>

Material Issues Identified	Rationale for Identifying as Risk/ Opportunity	Financial Implication / Impact	Affected Stakeholders	Mitigation for Risk Commitment/ Policies for Opportunity	Targets/Performance for FY 2024-25
Product Innovation with ESG Impact  Developing and delivering innovative financial products and services that not only meets the diverse needs of the customers but also promote positive ESG outcomes across various sectors	Product innovation with ESG impact enhances competitiveness and customer appeal, enhances sustainability and risk management contributing to long-term growth.	Actual positive	<ul><li>Customers</li><li>Investors</li><li>Employees</li><li>Regulators</li></ul>	<ul> <li>Digitalisation- The Bank integrates innovation &amp; technological advancements for improved digital products, processes &amp; journeys which not only improves customer experience but enhances operational sustainability.</li> <li>YONO the Bank's mobile banking comprehensive digital banking platform, caters to a wide spectrum of customers providing seamless transactions, significantly reducing environmental impact &amp; promoting financial inclusion.</li> </ul>	<ul> <li>Performance in FY 25</li> <li>Introduction of new digital journeys in YONO</li> <li>Development of innovative financial products that deliver measurable ESG impact</li> </ul>
Regulatory Compliance Ensuring regulatory compliance across operations, including accounting, taxation, labour laws fraud prevention, KYC, SEBI guidelines on BRSR, etc	A dynamic regulatory landscape can pose risks of noncompliance, which can in turn impact the Bank with higher costs, penalties and constraints, causing operational disruptions, effecting the Bank's reputation, and stakeholders' confidence.	Potential negative impact	<ul> <li>Directors</li> <li>Employees</li> <li>Customers</li> </ul>	<ul> <li>Policy on Know Your Customer         (KYC) Standards and Anti Money         Laundering (AML) / Combating of         Financing of Terrorism Measures.</li> <li>Anti-Bribery &amp; Anti-Corruption Policy</li> <li>The Compliance Risk Management         Committee, comprising senior         executives, oversees compliance         matters.</li> <li>The Corporate Centre's Compliance         Department including AML CFT         department is ISO 9001:2015         compliant.</li> </ul>	<ul> <li>Performance in FY 25</li> <li>Meticulous compliance of regulatory guidelines.</li> <li>Regular audits of branches.</li> <li>All employees, including top executives, completed the KYC/AML-CFT e-lesson.</li> </ul>
Involves integrating ESG principles into operations of the Bank to promote long-term growth, reduce environmental impact, and enhance stakeholder value while mitigating the risks.	Integrating Sustainability in business operations ensures long-term growth and resilience, boosts reputation, attracts investors, mitigates risks, fosters profitability and aligns with regulatory expectations.	Potential positive	<ul> <li>Investors</li> <li>Customers</li> <li>Employees</li> <li>Regulators</li> </ul>	<ul> <li>The Bank has adopted a         Sustainability and Business         Responsibility Policy.</li> <li>A dedicated ESG-CFU has         been established to strengthen         governance.</li> <li>ESG financing framework for the         Bank's issuance of Green, social and         sustainable instruments.</li> <li>CCSC committee to steer the Bank's         sustainability vision.</li> <li>Policy for issuance and allocation of         Green Deposits in compliance with         RBI guidelines.</li> <li>ESG framework for rating borrowers         on ESG criteria.</li> </ul>	<ul> <li>Targets</li> <li>Achieve Carbon Neutrality in Scope 1 and 2 emissions by 2030.</li> <li>Facilitate at least 7.5% of domestic gross advances to be Green by 2030.</li> <li>Performance in FY25</li> <li>8.25% reduction in Scope 1 and Scope 2 GHG emissions.</li> <li>As on 31.03.25 Green Advances portfolio was 1.56% of the Bank's total advances.</li> </ul>

Material Issues Identified	Rationale for Identifying as Risk/ Opportunity	Financial Implication / Impact	Affected Stakeholders	Mitigation for Risk Commitment/ Policies for Opportunity	Targets/Performance for FY 2024-25
Training, Leadership and Succession Planning  Developing talent for leadership roles through comprehensive training and development programmes	Training, leadership, and succession planning ensure strategic development.  Comprehensive and well-developed training infrastructure not only focuses on cultivating the right skills and attitudes but also plays a crucial role in achieving the Bank's overarching goals.	Actual positive	<ul> <li>Employees</li> <li>Customers</li> </ul>	<ul> <li>The Bank's Employee Training         Lifecycle ensures continuous learning         from induction to retirement.         Initial training includes institutional         training, branch assignments,         e-lessons and certifications.</li> <li>Ongoing education encompasses         e-lessons, webinar and classroom         training and mandatory in-house         and role-based certifications.         Reimbursements are provided for         external certifications.</li> <li>SBI's Sankalp initiative focused on         enhancing employee performance         through structured development         programs, fostering skill growth and         career progression.</li> <li>SBI is committed to empowering         women leaders by providing targeted         leadership training, mentorship, and         career advancement opportunities.</li> </ul>	<ul> <li>Ensure 100% of employees complete mandatory training as per role assigned.</li> <li>Inclusion of training on ESG in all training programmes of 3 days and above.</li> <li>Performance</li> <li>Specialized Training Programme (STP) for Top Management officials.</li> <li>Dedicated Training programmes on ethics, cyber security, health and safety and human Rights.</li> <li>Training on ESG &amp; Climate Finance included in all training programmes of 3 days and above.</li> <li>60.21 average training hours in FY 2024-25.</li> </ul>
Value Chain Management  Embedding ESG criteria into the Bank's lending and procurement and prioritising sustainable suppliers	Complexity of value chains, especially those associated with the portfolio, poses credit and market risks to the Bank.  Dependencies on external vendors and suppliers may pose risk of delays, quality issues, or financial instability	Potential negative	<ul> <li>Investors</li> <li>Customers</li> <li>Suppliers</li> </ul>	<ul> <li>The Bank collaborates with its value chain partners on ESG topics and conducts awareness programmes for outsourced vendors on responsible business conduct principles.</li> <li>The Bank has implemented Board approved Outsourcing policy providing guidance on hiring of outsourced activities and risk framework for monitoring and control purpose.</li> <li>The Bank's Code of Ethics for suppliers ensures that suppliers and other third-party partners use environment friendly products and are compliant of regulatory guidelines.</li> </ul>	Performance in FY 25  Over 13,000 Customer Service Point representatives engaged through training programmes.



### **SBI's Contribution to UN SDGs**

As India's leading financial institution, SBI remains committed to drive sustainable and inclusive growth in alignment with the United Nations Sustainable Development Goals. The Bank's increased efforts in green financing, digital empowerment, and community development reflect its commitments in creating long-term impact while fostering economic resilience.

### Svayam Siddha Saral & Nari Shakti

Extend finance to women entrepreneurs who are members of NRLM sponsored SHGs and ease out obstacles faced by financially illiterate members by waiving submission of project reports. quotations and IT returns.



### Retail loans: Financing of personal mobility vehicle for Divyangjans

For financing wheelchair with / without motor powered clip-on automated feature



### SBI Asmita - SME Loan for **Women Entrepreneurs**

To meet the financing needs of units operated by Women Entrepreneur





### **SBI EV** Mitra

To finance Business enterprises planning to set up charging infrastructure for EVs at Public/ Private places



SBI SuryaGhar

Loan product for financing

installation of rooftop solar system

for home loan customers with

individual houses having rooftop

rights

### **SME Business: Finance to Solar Vendors**

To provide effective credit linkage to Small and Medium Solar Vendors for capturing the emerging business opportunities





**PM Vishwakarma Scheme** 

Support artisans and craftspeople

in various trades to enhance their

skills, productivity, and market

access





### **SBI Green Rupee Term** Deposit

Scheme to attract Green Deposits for funding green projects and fostering development of green finance ecosystem.







### Stand Up India Scheme

Promotes entrepreneurship among Scheduled Caste/ Scheduled Tribe and women by providing collateral free loans







Surya Shakti Solar

**Finance** 

Providing financing

for solar loans to SME

units with capacities

up to 1 MW for captive

consumption.



### **Insta Plus Savings** Account

Video-based customer identification process for complete digitalization and significant paper reduction



### **PM SVANidhi-Street** Vendor Loan

Supports street vendors to improve their livelihoods after Covid-19 pandemic by offering collateral-free working capital loans.







### Student Loan

Loans granted to Indian nationals for perusing higher education in India or abroad, with 0.50% interest concession for female students



### YONO Krishi Safal Dairy Loan

Streamlined and pre-approved credit facility on YONO, to support dairy farming requirements through corporate partnerships





### **Finance for Biofuel Projects**

Addressing capital expenditure needs for substituting feedstock coal and other fossil fuels with biomass









### Sanjivani - SME Loan for **Healthcare Sector**

Loan to meet the credit needs of units involved in the medical oxygen supply chain



### Compressed Biogas (CBG) under **SATAT Scheme**

Providing loans for CBG plants under Sustainable Alternative Towards Affordable Transportation (SATAT) scheme, promoting largescale employment and sustainable industrialization









### **Green Car** Loan

Financing purchase of green cars to encourage cleaner mobility, with extended repayment periods and concessional interest rates





### Skill Loan Scheme

Encouraging equal opportunities for everyone by assisting individuals in skill development and improving their livelihoods





### **PM Kusum Scheme**

Providing funds for purchase of solar water pumping systems under PM Kusum Yojana to support sustainable livelihoods for farmers and reduce environmental impact.





### **Financing Polyhouse**

Financing polyhouse farming projects to boost yields and advance progress towards Sustainable Development Goals





### Home Loan

Provide home loans to assist individuals in realizing their dream of homeownership



### F-Rickshaw Scheme

Encouraging use of cleaner fuels and enhancing environmentally friendly practices





SBI e-Mudra

Offering digital term loans

to microentrepreneurs meet

business needs, thereby boosting

employment opportunities.

### **Grid-Connected Rooftop Solar PV Projects**

Financing rooftop solar PV projects and promoting RE in commercial and industrial buildings with limited roof space.







### Self Help Group (SHG) Financing

Providing funding to self-help groups (primarily women) to create sustainable livelihoods and promote gender equality.









### **Digitalisation of Retail Loans**

Leveraging YONO for paperless, real-time processing of retail loans, reducing branch visits and improving customer experience



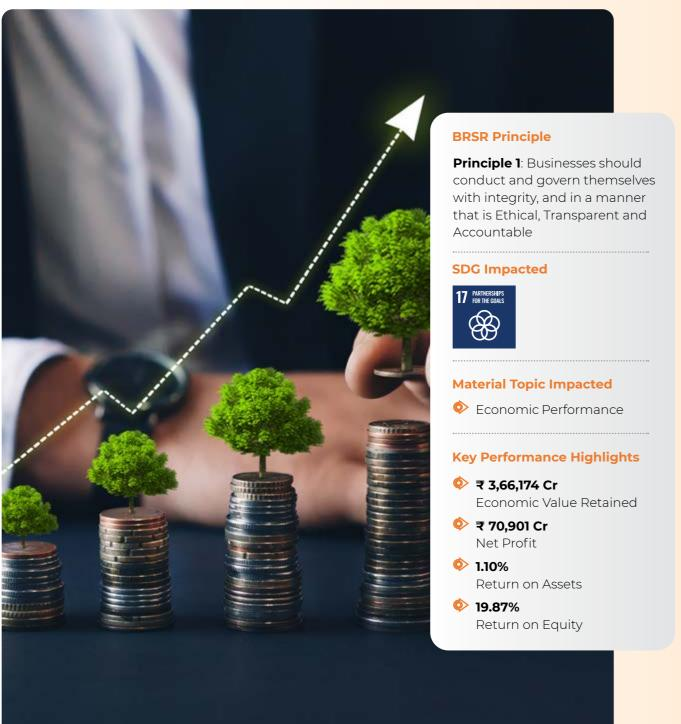




Products added in FY 24-25 Products added in FY 24-25 contributing to Social Pillar contributing to Environment Pillar

# **Financial Capital**

Driving India's Economic Progress
Through Robust Financial
Stewardship



SBI, firmly believes that strong financial performance and sustainability are intrinsically linked forming the foundation of the Banks mission to foster a resilient & inclusive future. By maintaining financial resilience, the Banks able to invest in long-term environmental initiatives, support social development, and drive economic progress while delivering consistent returns to its investors and shareholders.

The Indian economy is regaining its growth momentum driven by recovery in consumption demand and overall investment. State Bank of India demonstrated remarkable resilience, delivering a revenue of ₹5,24,172 Crore and a net profit of ₹70,901 Crore in FY 2024-25, a testament to the Bank's business strategies and unwavering focus on sustainable growth. The Bank's strategic initiatives, underpinned by digital innovation, prudent management, operational resilience, and strategic investments ensure sustained value creation for the Bank's investors and shareholders. SBI is firmly positioned for facilitating a stronger economic growth and financial stability, guided by a commitment to excellence & culture of adaptability.

# **Economic Value Generated, Distributed and Retained**

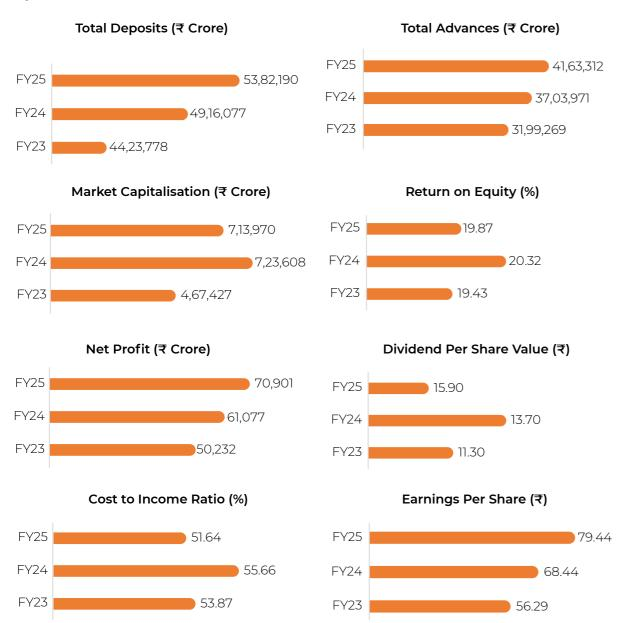
In FY 2024-25, SBI maintained a strong Capital Adequacy Ratio of 14.25% demonstrating its financial resilience and regulatory compliance. In this reporting period, the Banks revenue increased by ₹42,859 Crore. In FY 2024-25, SBI's total deposits have crossed ₹53 trillion with more than 52 crore customers registering a growth of 9.48% YOY. SBI continues to report Return on Assets & Return on Equity greater than 1% & 19%, respectively

SBI's Performance	FY25 (₹ Crore)	FY24 (₹ Crore)	FY23 (₹ Crore)
Ecor	nomic value genera	ted	
Total income	5,24,172	4,66,813	3,68,719
Econ	omic value distribu	ıted	
Operating costs (other than employee wages and benefits)	53,717	46,524	40,451
Employee wages and benefits	64,352	71,237	57,292
Payments to capital providers	14,190	12,227	10,084
Payments to government (net cash outgo on amount of corporate income tax)	25,128	25,173	12,677
Community investment	611	502	317
Total economic value distributed	1,57,998	1,55,663	1,20,821
Eco	nomic value retain	ed	
Total economic value retained	3,66,174	3,11,150	2,47,898
			Q1

### Financial Highlights FY 2024-25

Particulars	Domestic offices (₹ Crore)	YoY growth (%)	Foreign offices (₹ Crore)	YoY growth (%)
Advances	35,45,377	11.98	6,17,935	14.86
Deposits	51,66,864	9.26	2,15,326	12.30

### Key Indicators of Financial Performance



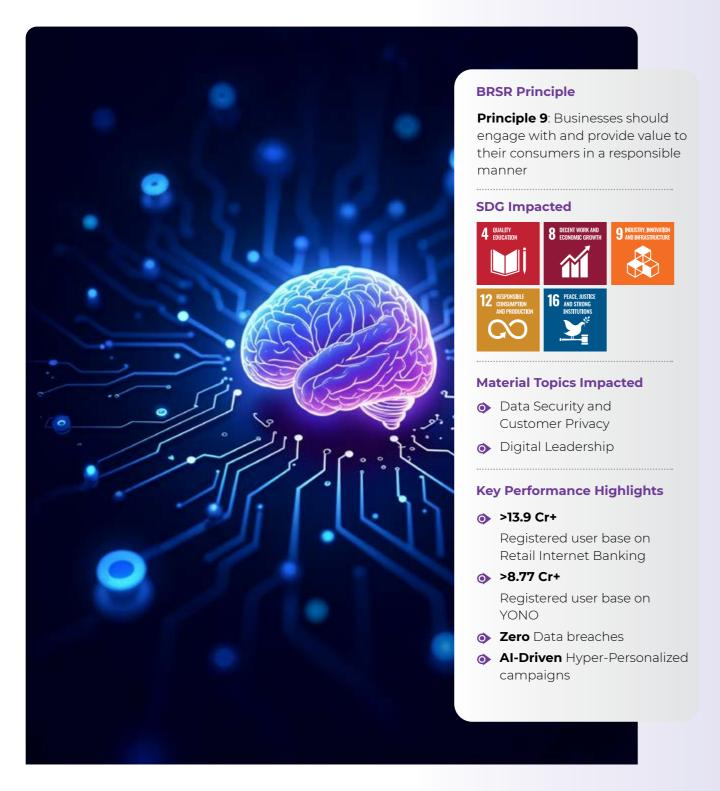
Financial Assistance received from the Government- Bank has not received any financial assistance from Government of India during FY25



Sustainability Report

# Intellectual Capital

### **Driving Innovation Harnessing Data**



Technological advancements and digital initiatives play a crucial role in banking industry today. SBI is at the forefront in adopting advanced technologies, data analytics & providing innovative solutions. The Bank is also leveraging technology interventions to automate repetitive tasks & functions. The Bank's emphasis on AI and data analytics enables informed decision-making, process optimization, and personalized customer service. With increased automation & data processing, robust cybersecurity becomes paramount. SBI has developed comprehensive multilayered security system to protect sensitive financial data.

### SBI's digital edge

SBI is continuously integrating innovative technology for delivering end to end digital journeys to stay ahead on innovation curve for improved customer service and realize productivity gains. SBI has taken several initiatives which have improved its digital interface and tech capabilities. The Global IT Centre (GITC) acts as the Bank's inhouse software development hub, spearheading the adoption of innovative technologies. The Banks digital platforms, YONO and Retail Internet Banking, have significantly contributed to improving ease of doing business, reducing transaction costs and easing branch congestion. With a strong adoption rate, these platforms now serve over 13.90 crore registered users on Retail Internet Banking and more than 8.77 crore users on YONO. Notably, 98% of transactions are now conducted digitally, underscoring widespread acceptance and efficiency of these channels.

WhatsApp Banking service enhances accessibility by offering 80+ customer-centric services across 21 user journeys in multiple languages, strengthening financial inclusion and customer convenience. This initiative primarily caters to rural and semi-urban (RUSU) customers, enabling seamless access to nonfinancial services.

# Artificial Intelligence & Machine Learning

The Bank's Analytics function is completely inhouse and comprises of 45+ laterally recruited data scientists and 145+ models live in production, which have generated significant business worth more than ₹1.24 Lakh Crore in FY 2024-25.

SBI has developed a diverse portfolio of models covering most functions of the Bank, including end to end digital loans, marketing leads, risk monitoring, operational efficiency and fraud prevention.

This is supported by a robust Next Generation Data Warehouse with a data lake which is cloud-native and integrated with operational systems of the Bank. SBI is also using emerging technologies including the revolutionary Generative AI Paradigm wherein two generative AI chatbots assist staff in customer service and compliance have already been deployed. Gen AI Ask SBI chatbot and deceased case chatbot have been launched for staff to help in resolving queries.

Further, the Bank has a robust Responsible AI and AI/ML Model Governance Framework in place. A comprehensive, annually updated vision/roadmap is also maintained to proactively leverage AI/ML in new areas, ensure collaborative monitoring and adoption of AI tools, etc.

Meghdoot, the Bank's private cloud, hosts over 350 applications, including critical services like UPI and DBT. It uses just 8% of the data centre footprint while hosting 76% of applications, reducing carbon emissions and supporting ESG initiatives. Meghdoot integrates with public cloud services, combining security and scalability. It drives digital transformation, Al capabilities, and operational efficiency, enhancing customer experiences and promoting sustainability.



SBIs WhatsApp Banking services are currently available in 5 languages: English, Hindi, Bengali, Tamil and Telugu.

### **Network Infrastructure Improvement**

The Bank has enhanced user experience through bandwidth improvements, architecture optimization, and cloud-based solutions, ensuring better service delivery. Security has been fortified with next-generation firewalls and a hybrid DDoS mitigation strategy.

### **Enterprise Short Messaging Services (SMS)**

The Bank's Centralized SMS gateway provides SMS services for domestic and international customers, enhancing transactional alerts, notifications, and two-factor authentication. It supports marketing campaigns and has registered SMS templates and headers using Distributed Ledger Technology (DLT) to prevent fraud and ensure transparency.

### Revamping Agri Loan Management System through technology innovation

The Bank is committed to providing Universal Access and Service Excellence to its customers. In line with sustainability goals, the Bank has embarked on a transformation journey to revamp its legacy Agri application. This initiative aims to create a scalable, robust, and modern Low code-No code architecture, ensuring efficient resource use and minimizing environmental footprint. The Bank is also developing a state-of the-art Agri Loan Management System which will replace the old Agri LOS application. In this regard, the Bank has onboarded M/s Newgen Software Technology Pvt Ltd. to build a state-of theart Agri Loan Management System which will replace the decade old Agri LOS application

### **Digital Solutions in Current Account Services and Cash Management Procedure**

There has been a paradigm shift in the marketing strategy and customer outreach, with focus on bundling of digital and transaction banking solutions and deepening engagement with high value customers. The pre onboarding journey is simplified and made seamless for a better customer experience. A paperless digital journey for opening of current accounts of all types of business entities through TAB banking is under development. End-to-end digital current account opening

for sole proprietor ship through video KYC has been launched. Additionally, partnerships with Fintech firms are helping us offer specialised financial tools to small businesses and MSMEs, especially those with limited tech infrastructure. Bank's network of 42 Transaction Banking Hubs and 58 Liability Hubs across top business cities—staffed by dedicated Relationship Managers—ensures that businesses receive end-to-end support and smart, bundled financial solutions.

SBI offers tech-enabled Cash Management Products (CMP) designed to meet the diverse needs of corporates, institutions, government

departments, autonomous bodies, and NBFCs. These solutions provide a dedicated platform for managing bulk transactions, along with

customised MIS and automated reconciliation, helping clients streamline and optimise their fund management.

### **SME Digital Business Loans**

To boost and support MSME business, the Bank has automated MSME loan assessments up to 5.0 Crores using Business Rule Engine (BRE). BRE fetches data from various sources, ensuring quick, precise, and unbiased evaluations, reducing risky loans and improving appraisal quality. This digital process minimizes human intervention, enhances ease of doing business for MSMEs, and aims to provide fastest and most intuitive lending experience.

### Other planned developments

SBI continues to invest in technology and operational enhancements to improve customer experience and streamline internal processes. In the near future, the Bank's Kiosk facial recognition for customer authentication through AePS, marking a significant step in secure digital banking. A channelagnostic platform, KaaS (KYC As a Service), is also under development to automate and

standardize KYC processes across channels, improving TAT and reducing manpower at LCPCs. Other key developments include the launch of a dedicated mobile app for FASTag, a new application for governmentrelated transactions, and the integration Banking Android application will feature of the corporate website with the Bhashini application to offer vernacular language translation. Furthermore, geolocation-based IP monitoring for Red Flag Indicators in the AMLCFT solution and the development of an Audit comprehensive dashboard are also in progress.

### Smarter Banking approach

Driving digital-first marketing for smarter customer engagement

### **Paperless Customer Engagement**

Shifted to digital marketing campaigns via WhatsApp, emailers, and SMS, reducing paperbased communication and supporting ESG goals

### Al-Driven Personalized Campaigns

Leveraging MarTech and Al analytics to send relevant, need-based communications, reducing spam while increasing engagement and conversions

### WhatsApp CRM for Sustainability

Centralized WhatsApp marketing to enhance efficiency, reduce redundancy, and improve customer satisfaction, aligning with ESG compliance

### **Digital Reputation & Local Outreach**

Strengthened SEO, Google My Business(GMB) integration, and hyperlocal marketing to address customer queries online, minimizing unnecessary branch visits and reducing carbon footprint

# Fortifying Cybersecurity and Data Privacy

SBI is committed to delivering seamless digital services while ensuring the highest standards of cybersecurity and data privacy. The bank has implemented a comprehensive Information Security (IS) framework that aligns with its business strategy to support organizational objectives. This framework is built on a foundation of regularly reviewed policies and standards, including the Information Security Policy & Standards, Cyber Security Policy & Standards. The Bank has a board approved Cyber Crisis Management Plan, which spells out the procedures for responding and acting in the event of a cyber crisis. The Computer Emergency Response Team – SBI (CERT-SBI) plays a crucial role in handling cyber crises, monitoring vulnerabilities, and suggesting remedial measures. The Computer Emergency Response Team – SBI (CERT-SBI) plays a crucial role in handling cyber crises, monitoring vulnerabilities, and suggesting remedial measures.

Technological controls are extensive and include physical security measures such as security guards, biometric devices, and CCTV surveillance. Network perimeter security is reinforced with next-gen firewalls, intrusion prevention systems, and secure web gateways. Application security is ensured through

rigorous testing, secure code reviews, and penetration testing. Endpoint security measures include disabling USB and CD drives, IT asset management, and integration with Security Operations Centres (SOC). Data security is maintained through multi-factor authentication, encryption, and data leak prevention.

General controls involve access management solutions, automated security review tools, and the implementation of Al/ML-based solutions. People-centric measures are also a key focus, with regular tabletop exercises, cyber drills, phishing awareness campaigns, and specialized training for technical roles to ensure preparedness and awareness among employees.

The Bank adheres to global information security best practices, including ISO 27001 for Information Security Management System (ISMS), ISO 22301 for Business Continuity Management System (BCMS), and PCI DSS for card information processing units. Additionally, the Bank has adopted the Cyber Security Framework issued by the Reserve Bank of India (RBI) and follows practices such as security by design, threat modelling, robust configuration management, and digital forensic readiness assessments. This comprehensive approach ensures a proactive and resilient stance against cyber threats, safeguarding the Bank's operations and infrastructure.

### **IT Governance Structure**

SBI has put in place a well-defined IT Governance Structure, the stakeholders of which include:

### **Organizational Framework**

Well-defined roles and responsibilities of Board and Senior Management are imperative, while implementing IT Governance. IT Governance Stakeholders include:

Senior Risk Management IT Strategy CGMs/CTO/ Board of Rusiness DMD (IT) Management and IT Directors CIO Teams Steering Committees Committees

### **Organization Structure**

Board Members: IT Strategy Committees have participation at the Board level. This

is to ensure that as part of the Corporate Governance initiatives, IT Governance is also addressed. Its responsibility includes strategic direction on IT and to review IT investments on Board's behalf. The strategies and policies related to IT, Information Assets, Business Continuity, Information Security, Cyber Security (including Incident Response and Recovery Management/ Cyber Crisis Management) are to be approved by the Board of Directors. Such strategies and policies are reviewed at least annually by the Board.

IT Strategy Committee: A qualified and an independent Board-level IT Strategy Committee is constituted ensuring:


- (i) Minimum of three directors as members.
- (ii) The Chairperson of the ITSC is an independent director and have substantial IT expertise in managing/ guiding information technology initiatives and
- (iii) Members are technically competent

The ITSC meets at least on a quarterly basis. The DMD (IT) is a permanent invitee of this committee, present at Board meetings to help IT strategy align with business goals. The key role of the committee is to ensure an effective

IT strategic planning process, IT Project Review, IT Related expenditure and IT Operation.

### **Information Security**

The Information Security Department (ISD) is headed by Group Chief Information Security Officer (Group CISO) who reports to the Head of Risk (i.e. DMD & CRO). ISD endeavours for the alignment of information security with business strategy to support organizational goals. Its core objective is to ensure the CIA triad i.e. maintaining the Confidentiality, Integrity and Availability of the IT systems of the Bank. It manages the performance of information security by measuring, monitoring and reporting the information security governance metrics to top management to ensure that the organizational objectives are achieved. ISD is responsible for implementing and maintaining organization-wide information security policies, standards, guidelines, and procedures to prevent, detect, document and counter threats to information assets. It is also entrusted to communicate and drive a common understanding of security initiatives and awareness amongst all group entities.



### **ISD Consists of Three Wings:**

**Security Operations** Information Security (IS) **Cyber Security Wing** Centre (SOC) IS Wing Safeguards Bank's Security Operations Cybersecurity Wing assets against external Centre identifies external performs ethical hacking to threats and unauthorized uncover vulnerabilities. threats and vulnerabilities and is ISO 27001:2022 intrusions. certified

- Identify and Protect Assets: Determine owned assets, threats, and risks, and safeguard them appropriately.
- Security Reviews: Conduct initial, periodic, and comprehensive security reviews of applications, including major changes.
- Configuration and Patch Management: Manage configurations, review firewall rules, port management, and patch updates.
- Vulnerability Testing: Perform periodic vulnerability analysis, penetration testing, and domain password sprays.
- Documentation: Prepare and release secure configuration documents annually.

- Detect threats and incidents of intrusions, breaches, and unauthorized access.
- Respond to a potential cybersecurity event and mitigation of risks.
- Recover from a cybersecurity event by restoring normal operations and services.
- Learn from the security incidents to reinforce the system and shares the learnings among IT Departments
- Threat Intelligence assimilation and usage
- Vulnerability
   Assessment and
   Penetration Testing

### Activities related to Public Facing assets

- Cyber Web Reconnaissance & Foot-Printing
- Internal Ethical & Hacking Red Team (IEHRT) to perform Ethical Hacking testing of Internet facing applications and Mobile Apps
- Perform Scanning of Internet facing IPs of the Bank for vulnerable web services and Ports
- Automatic Scanning of Network IP addresses, Internet Applications and Static Analysis of Bank's External Mobile Applications.

### Activities related to Internal Network assets

- Ethical hacking tests on intranet systems, applications, databases, and network devices.
- Manual scanning to identify high-impact vulnerabilities like SQL injection, privilege escalation, and open share drives.
- Monthly domain password spray to detect easily guessable passwords among AD users

# Incident Handling & Regular Risk Mitigation Exercises

- The Bank has developed a comprehensive incident management life cycle to handle security incidents effectively, which includes identifying AOs (Application/ Asset Owners) for incident assignment and establishing priority levels for different types of security incidents. Timelines for managing the incident life cycle are clearly defined, ensuring prompt response and resolution. An incident escalation matrix is in place to escalate Incidents as needed. The SOC also provides guidelines on the dos and don'ts for handling incidents, helping to maintain best practices. False positive incidents are clearly defined to avoid unnecessary actions, and the mean time to detect incidents is measured to improve detection efficiency. These measures collectively enhance the SOC's ability to manage and mitigate security incidents effectively.
- When an incident occurs in SBI, the CSIRT (Computer Security Incident Response Team) would handle the situation on the ground depending on the category and severity of the incident in collaboration with the affected IT Application Owners (AOs) to respond to the incidents.
- The IRT team members comprise of Threat hunters, Threat Intel officials, internal forensic experts with a Nodal incident responder from IR Team who would lead the investigations and coordinate with the CSIRT.
- containment is important before an incident overwhelms resources or increases damage. Most incidents require containment, so it is an important consideration early in the course of handling each incident. Containment provides time for developing a tailored remediation strategy. An essential part

- of containment is decision-making (e.g., shut down a system, disconnect it from a network, disable certain functions). Such decisions are much easier to make if there are predetermined strategies and procedures for containing the incident.
- After an incident has been contained, eradication may be necessary to eliminate components of the incident, such as deleting malware and disabling breached user accounts, as well as identifying and mitigating all vulnerabilities that were exploited. During eradication, it is important to identify all affected hosts within the Bank so that they can be remediated.
- In recovery, administrators restore systems to normal operation, confirm that the systems are functioning normally, and (if applicable) remediate vulnerabilities so as to prevent similar incidents.
- VAPT is being conducted for the information systems in the Bank periodically (quarterly) to identify vulnerabilities in IT systems, assessing the associated risks, and taking appropriate actions by IT AOs. This process provides the Bank with a continuous overview of vulnerabilities within the information systems and the associated risks.

# Robust IT and Data Security Governance

Strengthening IT governance and monitoring is crucial for continued success of our operations, and we have put in place the triad of Network Operations Centre (NOC), Security Operations Centre (SOC), and Resiliency Operations Centre (ROC) for the purpose. This integrated approach allows us to monitor and manage our IT infrastructure effectively, ensuring that we maintain high standards of performance, security, and compliance.

### **Resiliency Operations Center (ROC)**

The Bank has embarked on Technology Resiliency project in July 2023, identifying 11 internal and 13 RBI-mandated priorities.

- In Phase-1, the Bank implemented centralized monitoring for over 18 applications, formed an architecture review board, standardized incident management through an integrated SOP, and initiated automated DR migration drills.
- Phase-2, which commenced in July 2024, to focus on strengthening resiliency with nine targeted initiatives aimed at enhancing pre-emptive resiliency, fostering architectural and engineering excellence, and developing alternate operational pathways

These initiatives underscore SBI's proactive approach to building a secure, agile, and sustainable digital infrastructure.

Over recent years, the Bank has significantly improved Data Quality & Governance. The replication of its Data Governance Framework across all PSBs via the Indian Banking Association (IBA) highlights its maturity. The framework, extended to the branch level, supports digital transformation and regulatory compliance. Enhancements to the Data Quality Index (DQI) make it more inclusive and insightful, aiding decision-making.

# **Strengthening Cyber Security Awareness and Training**

SBI is committed to enhancing cyber security awareness and equipping its employees with the necessary knowledge to tackle evolving digital threats.

- To create awareness about the different online frauds relevant to banking industry, our ATI (Apex Training Institute), State Bank Institute of Innovation & Technology (SBIIT), Hyderabad conducts functional training programmes & webinars on digital banking and IS & cyber security for operating functionaries at branches on a regular basis. These programmes cover various aspects of online frauds, cyber security, and data governance in a detailed manner. Total 1,658 such programmes have been conducted covering 39,656 employees.
- Program on Enhancing Analytical Skills of Faculty: An online program on cutting edge Artificial Intelligence/Machine Learning techniques for 16 faculty members of ATIs was arranged by IIT, Mumbai.

- Micro-capsules in the form of short educative videos on Cyber Awareness have been curated by SBIIT on fortnightly basis to facilitate on-the-go learning of employees. 51 such videos have been created during the year.
- An in-house developed e-lesson on IS (Information System) & Cyber Security was mandatory for all employees in FY 2024-25. Nearly 1.75 lakh employees have read the e-lesson and cleared the associated exam.

### **Digital Products**

# Enhancing UPI Merchant Integrations & Digital Payments

SBI continues to drive seamless and innovative digital payment solutions through UPI integrations across various sectors. The Bank has enabled UPI Merchant Integration with self-donation kiosks at Tirupati TTD and Prayagraj Kumbh Mela, providing a convenient digital payment option for devotees. Additionally, UPI has been integrated with Automated Fare Collection (AFC) machines for Mumbai Metro Line 3, facilitating contactless travel payments.

The Bank has also enabled UPI Dynamic QR for the Department of Post to simplify fund collection and integrated UPI for Mumbai State Electricity Distribution Company Ltd (MSEDCL), allowing seamless bill payments. SBI has further expanded its reach by enabling itself as a Remitter Bank for UPI Global Merchant transactions, ensuring smoother cross-border payments.

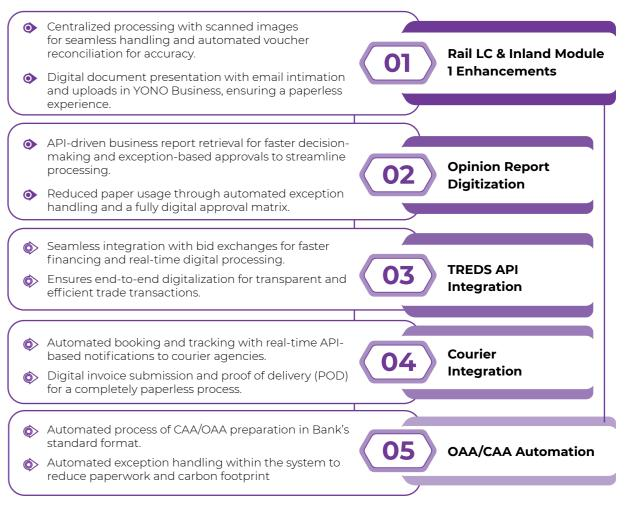
Innovations in digital cash transactions have also been introduced, including UPI QR Cash Withdrawal on YONO UPI, allowing customers to withdraw cash from ATMs without needing a debit card. UPI Lite with Auto Top-Up on BHIM SBI Pay ensures effortless small-value transactions by automatically reloading the UPI Lite account. SBI has also facilitated UPI payments through Rupay Credit Cards on YONO, eliminating the need to carry physical credit cards for merchant payments. In FY 2024-25, 164 enhancements have been linked with Rupay Credit Card.

The Bank has further enhanced Tap & Pay functionality with NFC-enabled merchant QR devices, allowing users to make instant payments through their NFC-enabled smartphones. Cross-border remittances have been simplified with Nepal FOR & FIR on BHIM SBI Pay, enabling quick money transfers to and from Nepal. Additionally, FASTag recharge through UPI on YONO now allows users to recharge FASTags issued by any bank seamlessly.

### **Enhancing Trade Finance**

Trade finance is transitioning from paper-based to digital processes using Al/ML, blockchain, and document digitization to enhance user experience. The TF revamp project centralizes trade finance processing at two Global Trade Finance Centres, upgrading Exim bills and e-Trade applications for seamless integration with internal and external systems. The customer-facing e-Trade portal now supports all trade finance journeys with ~100 Trade APIs for ERP integration.

The Bank is also actively participating in Government initiatives such as blockchain-based BG issuance. By implementing AI/ML technology for Inland BG vetting and planning for Forex LCs, the Bank aims to enhance its market share in trade finance and forex. These initiatives are designed to promote sustainable practices by leveraging advanced technologies to increase efficiency, reduce resource consumption, and minimize the Banks environmental impact.



### FY24 Trade Finance with Digital Innovation Initiatives

### **Aadhaar-Enabled Onboarding**

In line with its commitment to digital innovation, SBI has also enhanced customer onboarding for UPI by integrating Aadhaarenabled authentication. Customers can now seamlessly link their Aadhaar credentials for validation, adding an extra layer of security

with One-Time Password (OTP) verification. This initiative ensures a swift, secure, and frictionless onboarding experience, enabling hassle-free UPI transactions. By leveraging these digital advancements, SBI continues to redefine banking by enhancing customer convenience, security, and operational efficiency.

### YONO 2.0: REDEFINING BANKING, UNLOCKING INCLUSIVE GROWTH

# **Enhancing Digital Solutions for Businesses with YONO Business and YONO Retail and Agri**

YONO SBI, the Bank's mobile banking and lifestyle application, continues to evolve as a comprehensive digital banking platform, catering to a wide spectrum of customers—from individuals to businessmen, proprietors to large corporations, Agriculture to global customers. It is operational since November 2024, and one stop mobile banking solution for daily banking needs such as digital banking, financial investments and tracking, bill payments, lifestyle offerings and many more. By integrating a diverse suite of services such as retail banking, cash withdrawal, payments, trade finance, forex, API banking, cash management, and supply chain finance etc, the Bank aims to provide a seamless and one stop solution to all banking needs. With the increasing scale of YONO adoption, it became imperative to build the next version of YONO platform i.e. 'Only YONO - The New Digital Bank' (YONO 2.0) which will be Omni-channel in nature hosted on new Tech Stack to ensure high availability, scalability, and robustness. With state-of-the-art journey designs and supporting tech architecture, the Bank's customers can bank with confidence and in a more seamless manner.





### **Features of YONO2.0**

With 4.2 rating, YONO app is serving 86.2 million users and empowering the Bank's brand as New Generation Bank

### YONO Retail and Agri Platform

In line with the Bank's commitment to continuous digital innovation, several new developments and enhanced functionalities have been introduced under the YONO (Retail & Agri.) platform. These initiatives aim to further simplify banking processes,

improve accessibility, and support sustainable financial practices. These advancements cater to a diverse customer base, enabling hassle-free banking, investment, loan services, insurance, and digital transactions. These developments not only enhance operational efficiency but also contribute to our broader sustainability goals by promoting paperless banking, reducing transactional friction, and encouraging digital adoption across business segments.

### Key developments introduced in FY 2024-25

	-	
S. No.	Initiative	Key Features & Benefits
1	SBI Green Rupee Term Deposit	Customers can now open the SBI Green Rupee Term Deposit via the YONO app and the Branch portal, promoting sustainable banking investments.
2	Loan Against Mutual Funds with CAMS Integration	Customers can avail of loans against mutual fund units across various AMCs, ensuring quick and seamless access to credit.
3	Savings Bank Account Opening via bank.sbi Portal	Customers can open a Savings Account, including Salary Packages, through Video KYC, eliminating the need for branch visits.

S. No.	Initiative	Key Features & Benefits
4	Integration of Account Aggregator in existing Home Loans	Enables automated fetching of account statements from other banks to streamline loan processing in YONO.
5	Auto-Renewal of SBI Life Insurance Policies	Customers and branch staff can enable auto-renewal for SBI Life insurance policies, ensuring continuous coverage.
6	Digital Signing of Loan Terms & Conditions	Loan documents now include a digitally signed Terms & Conditions document in Insta Home Top up Loan, which is securely emailed to customers.
7	KYC Updation via YONO	Customers can update KYC digitally without visiting a branch, enhancing ease of compliance.
8	Introduction of 11 SBI Life Insurance Products on YONO	Customers can now avail SBI Life Insurance products seamlessly through YONO.
9	Launch of 6 SBI General Insurance Products on YONO	End-to-end access to SBI General Insurance policies is now available on YONO.
10	SBI MF Mitra Portal Integration	Facilitates the purchase of SIPs and lump sum mutual fund investments through the YONO Branch portal due to integration with SBI MF Mitra Portal.
11	Enhancements in WhatsApp Banking	New services introduced: Voice interaction, Loan services (apply & track status), Krishi related services such as Agri Gold Loan (AGL) & Kisan Credit Card (KCC) applications, simplified registration, and KYC updates via WhatsApp.
12	Credit Card Journey Enhancements	Expansion of eligible customers for credit card applications, leading to improved lead-to-card conversion rates.
13	KYC Updation through VCIP & Digi locker	Video-based KYC (VCIP) and Digi locker integration enable smoother KYC updates.
14	SBI Life e-Shield Insta Term Insurance	Customers can purchase e-Shield Insta Term Insurance up to ₹40 lakh via YONO.

S. No.	Initiative	Key Features & Benefits
15	Virtual Debit Card Security Enhancements	Customers can block virtual debit cards or online banking deactivation in case of unauthorized transactions.
16	Introduction of New GPAI Insurance Variant (₹2,000 Plan)	Branch staff can issue a new Group Personal Accident Insurance (GPAI) policy through the YONO Branch portal.
17	Jan Nivesh Mutual Fund Investments via YONO	Customers can invest in Jan Nivesh SIPs starting from just ₹250, with flexible frequency options (daily, weekly, monthly, quarterly).

### **YONO Business**

YONO Business continues to enhance its digital offerings for business customers, ranging from proprietors to large corporates. The platform integrates diverse transaction banking services, including payments, trade finance, forex, API banking, cash management, and supply chain finance. Through YONO Business, the Bank aims to provide seamless and sustainable financial services that cater to the evolving needs of our corporate clientele.

### **YONO Business platform**

### Paperless Banking Expansion

- Digital issuance of bank guarantees (eBG) across 25 states. All Customer facing Trade journey are Digital.
- Enhanced online account opening (including VKYC) and lending journeys to reduce physical paperwork.
- Implementation of API based paper-less journey for pre-approved Credit Cards on Yono, backed by Analytics Leads
- Implementation of in-house developed Transaction Monitoring System to detect risky transactions by staff.
- Trade Finance Revamp: Enhanced digital journeys covering Import/Export LC, BGs and collections, including a 100% paperless eBG journey across 25 states.

### Financial Inclusion & MSME Support

- Launch of MSME Sahaj (End to End Digital Invoice financing), focusing on financial accessibility for small businesses.
- ◆ Expansion of Pre-Approved Business Loans (PABL) with a focus on digital lending for sole proprietors and MSMEs. PABL has achieved a significant milestone, crossing ₹20,000 crore in total sanctions.
  - o Accessibility for Visually impaired: Keyboard Navigation: Seamless access to login, logout and key functions via keyboard shortcuts.
  - o Screen Reader Support: Compatibility with JAWS and NVDA for reading texts, buttons and images.

### Reduction in Carbon Footprint

- Promoting API banking to minimize branch visits and paperwork. API Banking for Corporates and 3<sup>rd</sup> Party Integrations: Enhanced Partnerships with ZOHO, CipherPay, OPEN and MARG for seamless accounting and payroll solutions and real-time balance inquiries.
- Enhanced digital payments and transaction journeys, reducing cash dependency.
- Launch of Surya Ghar Solar finance leads and Surya Shakti Solar Finance leads by Analytics Department to reduce carbon footprint

### **YONO Global**

### **Expanding Digital Banking Across Borders**

### YONO Expansion

- YONO US NY and YONO US Chicago launched on March 14, 2024
- YONO Singapore launched on February 27, 2025
- YONO Oman launched on February 27, 2025

### **Enhanced Security & Access**

- OTP over Email- Launched in all Foreign Offices (Fos) except Bahrain and New York.
- Online account opening- Live in Canada, UK, Singapore and Frankfurt in fully digital mode. Live in Maldives, South Africa, Bangladesh and Nepal in Branch assisted mode. Under various stage of development in Mauritius and Sri Lanka in Branch Assisted Mode.
- Biometric Login -Live in UK, Mauritius, Maldives, SA, Bangladesh, Bahrain, Nepal and Singapore. Under development in Canada, New York, Chicago and Sri Lanka.
- Global Smart OTP- Offline App for Generating OTP for 2FA launched in UK. Phase-wise rollout in remaining FOs under progress.

02

01

### Cross-Border UPI Services

- Cross-Border UPI- Nepal- Cross-Border remittance facility using NPI-UPI interface. VPA based account transfer from YG Nepal App.
- Cross Border UPI- Mauritius-Facility for making payment to Indian merchants using YG Mauritius app. Also enables generation of UPI compatible QR Code for corporate customers of SBI Mauritius

### Digital Banking Features

- YONO Cash- Cardless cash withdrawal from ATMs, launched in Maldives, Nepal and Mauritius. Under development in Sri Lanka and Bahrain
- Virtual Debit Card- Launched in Maldives and South Africa. Under Development for Sri Lanka, UK, Bahrain and Bangladesh
- ATM Green PIN- Launched in all FOs, except Singapore, with SBI ATMs.

# Special Sustainability Initiative: Green Score in YONO (Retail & Agri) platform

To implement sustainability capabilities in its digital offerings, the Bank has collaborated with fintech to create awareness among its customers and to provide encouragement for doing their banking transactions in sustainable and ecofriendly manner. Through this initiative, bank is planning to provide a Green Score to its customers performing digital transactions through YONO app.



### **Digital Outreach: Conclaves & Impact**



- SBI hosted the Digi Quest 2025 Conclave to advance YONO Business, showcasing a unified digital vision under the leadership of top executives. The event emphasized AI-led innovation, risk management, and cross-functional collaboration to position SBI as the "Netflix of Banking."
- SBI conducted extensive training and support initiatives to boost YONO Business adoption, including in-person sessions, digital guides, and cue cards. The Bank is also pursuing ISO certification for its analytics Department and has earned several awards for digital excellence.
- SBI received multiple prestigious awards for its innovation and digital excellence, including recognitions for DIGIGOV and RLMS-FO highlighting SBI's tech-driven, customer-centric global approach.

108

# **Natural Capital**

Promoting Green Banking & Eco-conscious Operations



SBI is committed to integrating sustainability across its banking operations and financial services. Recognizing the importance of reducing its carbon footprint, the Bank is actively advancing green banking practices, renewable energy adoption, and financing of green initiatives to support India's transition to a low-carbon economy. Through these strategic initiatives, SBI aims to create long-term value for its stakeholders while contributing to sustainable economic growth.

# Sustainable Growth Through Environmental Stewardship

SBI recognizes its role in conserving natural resources and promoting sustainable economic growth as a leading financial institution. As part of this commitment, the Bank actively assesses and mitigates the environmental impact of its operations while promoting responsible banking practices.

SBI supports businesses and projects focused on sustainable resource management and biodiversity conservation through its green financing initiatives, channelising capital into renewable energy and conservation efforts. Operationally, the Bank continues to reduce its environmental footprint by improving energy efficiency, minimizing waste, lowering water consumption, and advancing initiatives such as paperless banking and responsible procurement.

SBI has set a target to achieve Net Zero emissions across Scope 1, 2, and 3 by 2055 along with an interim target to be carbon neutral in its internal operations (scope 1 & 2) by 2030. To further strengthen its environmental stewardship, the Bank is in the process of assessment of portfolio emissions, enhancing climate risk assessments and scenario analysis thus ensuring a robust approach to managing environmental risks.

# Aligning Sustainability with Business Strategy

SBI's Sustainability and Business Responsibility (BR) Policy outlines the Bank's commitment to adapt and operate efficiently and sustainably in a dynamic environment characterized by both risks and opportunities.

### Bank's focus area under environmental aspects defined in Sustainability & BR policy

- Reduce the Bank's Greenhouse Gas (GHG) emissions in internal operations through the use of technology and innovation.
- Enhance product and services delivery through digital banking platforms
- Implement energy conservation and energy efficiency initiatives with focus on installation of renewable energy infrastructure for our own operations
- Innovate continuously to develop financial products and services that enable environmental conservation as well as socioeconomic development
- Natural Resource Management including managing waste generation and disposal (hazardous and non-hazardous), reducing paper consumption and water footprint
- Adopt environmental best practices, including establishing an environmental management system. Conserve natural resources by adopting the "3 R" (Reduce, Reuse and Recycle) approach towards pollution prevention and effective waste disposal including electronic waste
- Adopt and integrate the energy and environment considerations for all new infrastructural facilities and obtaining relevant certifications wherever possible

Support biodiversity and habitat conservation, prevent own operation's direct impact on the same, and comply with biodiversity and conservation-related laws and regulations

Explore avenues and promote the transition to non-polluting transportation

Make efforts to procure products which are environment- friendly, energy efficient and locally sourced.

The Bank ensures compliance with SEBI's Business Responsibility and Sustainability Reporting (BRSR) guidelines for transparent ESG disclosures. The Bank also undertakes Reasonable Assurance of BRSR Core indicators along with limited assurance of some important ESG indicators. The Bank is also committed to improve data collection processes by adopting suitable technological solutions to enhance the quality of disclosures and mandatory assurance requirements.

The Bank has been implementing several initiatives across operations to reduce its carbon footprint and design products and services taking in to account environmental and social causes. As an organization that is supported by a large employee base across India, SBI understands that its sustainability strategy will be successful only if it is proactively adopted by all employees. In light of this, the Bank undertakes several steps towards creating awareness and capacity building among employees on sustainability.

# **Energy Efficiency and Green Buildings**

As part of its commitment to carbon neutrality in scope 1 & 2, Bank continuously enhances energy efficiency practices by adopting advanced technologies as also increasing share of renewable energy in energy consumed in its internal operations. The Bank is also setting annual targets for solar rooftop installations at its owned/leased premises. As of 31st March 2025, 4,534 of the Bank's buildings (branches/offices/ATMs) have solar rooftop installations with an aggregate capacity of over 31 MW. Rooftop solar panels have been installed in 798 out of 801 feasible owned buildings with a cumulative capacity of 23.40 Mwp.

In FY 2024-25, the Bank has shifted 41 more buildings to green power totalling 59 buildings now operating on renewable energy. This transition offsets approximately 2.16 crore units of conventional grid electricity with green energy annually, equivalent to around 22 MWp of solar capacity, resulting in an estimated saving of 15,690 tonnes of CO2e emissions. Additionally, the Bank also owns 10 windmills with a combined installed capacity of 15 MW. The Bank has also achieved IGBC Green Building Certifications under different ratings Platinum, Gold, Silver and Net Zero operations for 16 additional buildings in FY 2024-25 taking the total to 61 certified buildings across the country reflecting the Bank's commitment to sustainable infrastructure.

The Bank has also adapted energy-efficient practices such as installation of LEDs, energy efficient equipment across the Bank branches/offices. All offices have been issued guidelines to purchase energy efficient ACs only conforming to the latest Standards developed by Bureau of Energy Efficiency (BEE) for installation in office premises. Several initiatives have been initiated at GITC Belapur and Hyderabad data centres which are major consumers of electricity. Some of the initiatives at the Global IT Centres (GITC) are mentioned below:

GITC, Hyderabad has achieved the prestigious IGBC Platinum (Global Leadership Standard) Green Data Centre Rating by meeting key sustainability criteria such as real-time energy management, rainwater harvesting, indoor air quality checks and effective waste management. It has also received a 10-year Pollution Control Certificate from the Telangana State Pollution Control Board, highlighting its adherence to stringent environmental standards and regulations. It ensures that

- data centre complies with all relevant statutes, judicial directives, and legislative pronouncements aimed at protecting the environment.
- GITC DC, Navi Mumbai and Gachibowli DC, Hyderabad have been awarded ISO 27001:2022 certification for Information Security Management Systems (ISMS). This certification applies to functions providing physical infrastructure, environmental security, and related equipment maintenance for our Data Centres.
- The Bank has recently entered a strategic partnership with colocation provider CtrlS for new Data Centre with a rack hosting capacity of 1000 racks at Mahape, in Navi Mumbai, securing a blended electricity supply agreement that includes 30% from renewable energy sources, reinforcing our commitment to sustainable energy practices.
- GITC Belapur, Navi Mumbai has consolidated various UPSs (Un-interrupted Power Supply) into high capacity 500 kVA modular UPSs with an objective of achieving high performance, high power efficient and reliable power system. This has resulted in significant power consumption reduction, reduced floor loading and space requirements.

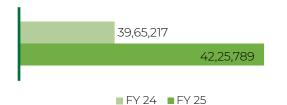
- GITC Belapur, Navi Mumbai is also replacing 26 nos. of current Precision Air Conditioning (PAC) units. These PACs currently use R-22 refrigerant, known for its harmful effects on the ozone layer. They will be upgraded to more environmentally friendly models that utilize R410A refrigerant, which has a significantly lower environmental impact.
- The Bank has initiated RDHx projects at Rabale Data Centre (DC) in Navi Mumbai and Gachibowli Data Centre (DC) in Hyderabad. This innovative cooling technology represents a significant step forward in our efforts to enhance energy efficiency and reduce our carbon footprint by directly cooling server racks, minimizing energy waste and allowing higher rack densities with vertically scalable provision.
- Gachibowli Data Centre in Hyderabad is fully compliant with the stringent Management & Operations (M&O) framework designed by the Uptime Institute. This compliance is a testament to our commitment to operational excellence, risk mitigation, and alignment with business objectives. The M&O framework is a globally recognized standard that sets rigorous criteria for DC management and operations.

### Total Energy Consumption (in GJ) and Energy Intensity

Parameter	FY25	FY24
Total electricity consumption – Non-Renewable (A)	29,11,585	28,88,100
Total electricity consumption – Renewable (B)	3,04,044	2,68,462
Total fuel consumption (owned cars and DG sets) (C)	10,10,160	8,08,655
Total energy consumption ( A + B + C)	42,25,789	39,65,217
Energy intensity per rupee of turnover (GJ per Cr Rupee of revenue from Domestic Operations)	8.78	9.28
Energy intensity per FTE (Total energy consumed/Full time employees)*	17.92	17.10

<sup>\*</sup>FTE has been taken for domestic operations only

### Total Energy Consumption (in GJ)

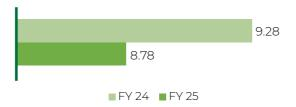


scaling up the use of renewable energy.

SBI remains committed to reducing its greenhouse gas (GHG) emissions by continuously enhancing energy efficiency and

Renewable energy consists of energy from solar rooftop, green tariff & windmill. Energy intensity has been computed based on domestic revenue, which includes interest earned under Schedule 13 and other income, excluding profit/(loss) on sale of buildings & other assets (net) earned under

### Energy intensity (GJ per Cr Rupee of revenue from Domestic Operations)



Schedule 14 of the audited Standalone Financial Statements of the Bank.

- Electricity consumption (non-renewable sources) has increased by 0.81%, majorly due to the increase in number of branches & offices. 422 new branches and 96 centralised processing cells were opened during the year.
- Energy consumption from Renewable sources has also increased by 13% in FY25.

### Energy Consumption from Renewable and Non-Renewable Sources (GJ)

3,04,044	2,68,462
Nil	Nil
3,04,044	2,68,462
FY25	FY24
29,11,585	28,88,100
29,11,585	28,88,100
	3,04,044

### Emissions Avoided due to Renewable Energy Usage for FY25 (in MTCO<sub>2</sub>e)

61,400



Green Power through DISCOM for FY25 (in GJ)

77,692



Solar Electricity Consumption for FY25 (in GJ)

1,88,288



Wind Electricity Consumption for FY25 (in GJ)

38,064

### Initiatives/Solutions to Improve Resource Efficiency and Reduce Impact due to Emissions

Sl. No	Initiatives	Details of Initiatives	Outcomes of Initiatives
1	Paper saving through YONO	The Bank's flagship application has been a key driver in digital journey contributing significantly to resource conservation and operational sustainability.	Through the digitization of existing processes and the development of new digital products, SBI has achieved paper saving of approximately 380.39 lakh pages
2	Green power through Green Tariff	SBI procures green power through Green tariff at 59 of its large establishments	15,690 MtCO <sub>2</sub> e emissions avoided
3	Power through Wind	The Bank owns 10 windmills with an installed capacity of 15 MW	7,687 MtCO <sub>2</sub> e emissions have been avoided by procuring wind power
4	Sewage Treatment Plant (STP)	The Bank's STPs across India manage waste generated by large establishments	30 STPs installed across India with cumulative Water Savings of 118768.3 KL
5	Rainwater harvesting	The Bank has installed rainwater harvesting measures at 542 locations	The initiative has led to water efficiency and use of recycled water for internal use
6	Onsite composting	Purchasing of compost machine to manage vegetable waste & food waste generated at canteens.	Led to inhouse recycling of vegetable waste and food waste generated at canteen
	•		

114

Sl. No	Initiatives	Details of Initiatives	Outcomes of Initiatives
7	Waste reduction	Plastic Waste crushers installed at various offices. The Bank ensures safe and responsible disposal of electronic waste generated in its operational activities in conformance with its e-waste policy. The Bank encourages disposal of battery waste under a buyback scheme.	Led to minimizing of plastic waste generated.  168.7 MT of E-Waste was recycled through authorized E-Waste vendors. 846 MT of Battery Waste disposed under Buyback.
9	EV charging	Installation on EV charging points for two wheelers and four wheelers parking areas	Reduction of emissions generated from Internal Combustion Engine (ICE) vehicles.

### **GHG Emissions**

### **Sources of GHG Emissions Reported include:**

Emissions	Emission Sources
Scope 1	Bank-Owned Vehicles, Owned DG sets, AC / HVAC and Fire Extinguishers
Scope 2	Purchased Electricity and Electricity consumed through Third-party / Leased DG sets
Scope 3	Business travel and Waste generated in business operations

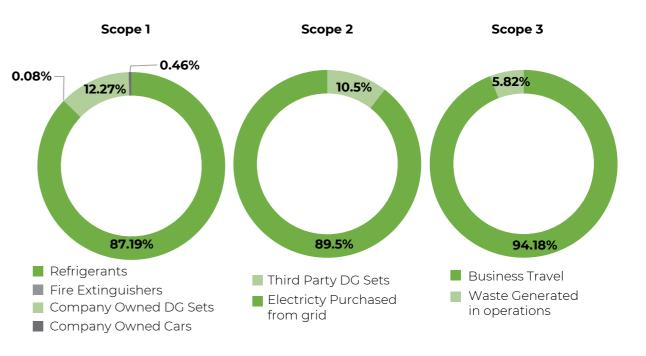
The Bank also measures and discloses its Scope 3 emissions, under two categories operational waste and business travel, and has as part of its broader decarbonization efforts.

implemented targeted mitigation measures to address and minimize these indirect emissions

### GHG Emissions from Scope 1, Scope 2 and Scope 3

Parameter	Unit of Measure	FY25	FY24	FY23
Total Scope 1 emission	MTCO <sub>2</sub> e	49,583	1,47,240	2,17,272
Total Scope 2 emission	MTCO <sub>2</sub> e	6,56,819	6,22,670	7,42,732
Total Scope 1 & 2 emission	MTCO <sub>2</sub> e	7,06,402	7,69,910	9,60,004
Total Scope 1 and Scope 2 emissions per rupee of turnover (Total Scope 1 and Scope 2 emissions/Revenue from domestic operations)	MTCO₂e/₹ crore	1.47	1.80	2.6
Total Scope 1 and Scope 2 emission intensity per FTE (Total Scope 1 and Scope 2 emissions/Full time employees)	MTCO <sub>2</sub> e/FTE	3.00	3.32	4.07
Total Scope 3	MTCO <sub>2</sub> e	48,494	41,500	46,299
Total Scope 3 emissions per rupee of turnover (Total Scope 3 emissions/Revenue from domestic operations)	MTCO <sub>2</sub> e/₹ crore	0.10	0.09	0.13
Total Scope 3 emissions intensity per FTE (Total Scope 3 emissions/Full time employees)	MTCO <sub>2</sub> e/FTE	0.21	0.18	0.20
*FTE has been taken for domestic operations	only			

Emission Scope	Emission Source	Emissions (MtCO <sub>2</sub> e)
	Diesel Consumption in Bank-owned gensets	6,086
Coope 1	Bank-owned vehicles	226
Scope 1	Air-Conditioners	43,233
	Fire Extinguishers	38
Scope 1 (Total)		49,583
Scope 2	Diesel Consumption in Leased/Third-party gensets	68,841
	Electricity purchased from grid	5,87,978
Scope 2 (Total)		6,56,819
Total Scope 1 & 2		7,06,402
	Scope 3	
Category 6: Business Travel	Air, Bus, Train, Taxi and Rented Vehicles	45,673
Category 5: Waste generated in operations	E-waste, Battery, Food, Paper and Plastic waste	2,821
Scope 3 (Total) 48,4		



Emissions profile scope 1,2 & 3 FY 25

Scope I emissions have reduced by 66%, due to reduction in fugitive emissions from sources such as air conditioners, chillers and fire extinguishers compared to FY24. Scope 2 emissions have increased by 5.48% due to higher electricity consumption and increased emissions from leased / third-party DG Sets.

### FY 24 & FY 25 GHG Emissions Comparative (MtCO₂e)



# **GHG Emissions Calculation Methodology**

- With a commitment to achieve Carbon Neutrality, the Bank is actively implementing measures to reduce its greenhouse gas (GHG) emissions. This involves meticulously recording emissions and consistently monitoring and reporting its carbon footprint. The bank measures scope 1, 2 & 3 emissions across its operating locations at the national level as per the GHG protocol standards.
- The Bank adopts a sampling methodology to collate data from its branches and offices covering all domestic locations for some of the data points as mentioned

below. For FY 2025, sample includes all large establishments including Corporate Office, Data Centres, Local Head Offices, ATIs etc. Sampling has been done for processing centres and branches based on geographical location and type. Statistical approach has been adopted to derive present sample which is representative of all locations. Data derived from the sample is then extrapolated for the entire population.

For rest of the data points, data is being collated on an actual basis.

Emission Category	Emission Source	Methodology	Emission Factor Source
Scope 1	Mobile Combustion- Bank Owned Vehicles	Data on the Bank-owned vehicles, including fuel type, total fuel consumption, and/or distance travelled, is collected from all offices and branches on an actual basis. Emissions from these vehicles are calculated using standard emission factors.	Distance based: India GHG Program Fuel based: Intergovernmental Panel on Climate Change (IPCC)
	Fugitive Emissions - Fire Extinguishers	Data on fire extinguishers refilled during the reporting period is obtained from the Fire and Safety portal. Co <sub>2</sub> gas type fire extinguishers are only used for calculation of the emissions under this category.	Intergovernmental Panel on Climate Change (IPCC) Sixth Assessment Report (AR6)
	Fugitive Emissions - Refrigerants Leak from AC and HVAC	For ACs, the data collected from sample set of branches is extrapolated across all branch's population wise.  For HVAC systems, actual data of refilling of refrigerant during the year is collated from Circles / Offices. Specific Global Warming Potential (GWP) values are applied to determine the emissions associated with refrigerant usage.	Intergovernmental Panel on Climate Change (IPCC) Sixth Assessment Report (AR6)
	Diesel- Bank owned/rented DG assets	Diesel consumption data (in liters) is captured from the sample set of branches/offices along with ownership details. Average consumption per branch population wise is calculated from the sample diesel consumption data, which is then extrapolated to the overall population. The percentage of the Bank-owned/third-party DG sets is applied to total diesel consumption data to calculate the emissions from Bank-owned/third-party DG sets under Scope 1 and 2.	Intergovernmental Panel on Climate Change (IPCC)

Emission Category	Emission Source	Methodology	Emission Factor Source
Scope 2	Electricity- Grid Consumption	The monthly electricity expenses for all branches/offices are sourced from the centralized Vendor Portal System (VPS). The state-wise average unit cost (INR/kWh) is calculated by analysing the data on monthly electricity consumption (kWh) and the amount paid for electricity bills (INR) from sample set of branches and offices. The monthly electricity expense is divided by the state wise unit electricity cost to arrive at the total electricity consumption. The consumption data is multiplied by standard emission factor to calculate the emissions from purchased electricity under Scope 2.	Central Electricity Authority
Scope 3	Business Travel- rented taxis, buses, trains, and air travel	The data on employee travel across various modes of transport, including rented taxis, buses, trains and air travel is recorded in the Bank's HRMS portal along with the corresponding expenditure and distance travelled. For each mode of transport, the specific emission factor is applied to the distance travelled.  Further, Information on the Banksrented vehicles, including fuel type, total fuel consumption, and/or distance travelled, is collected from various circles and offices. Emissions from these vehicles are calculated using standard emission factors under Scope 3 Business Travel.	Distance based: India GHG Program Fuel based: Intergovernmental Panel on Climate Change (IPCC)
	Waste Generated in Business Operations	The Bank collects data on food, paper and plastic waste generated, recycled, and disposed off from sample set of branches. This data is then extrapolated to the total number of branches population-wise to estimate the overall waste generated for all branches.  For battery and e-waste, data on generation, recycling and disposal is directly collected from all circles/offices.  The relevant emission factors are applied for the calculation of associated emissions.	US EPA (United States Environmental Protection Agency) (Department for Environment, Food and Rural Affairs) DEFRA

Emission	Emission	Methodology	Emission Factor
Category	Source		Source
Water	Water Withdrawal, Consumption and Discharge	The methodology for calculating water withdrawal, consumption, and discharge is based on Central Ground Water Authority document CGWA guidelines, for office type assuming 25 litres/person/day for water consumption (domestic usage) and 20 litres/person/day for water discharge (flushing). The water consumption and discharge both are derived by multiplying per-person usage by the number of employees and working days of the Bank, then converting to kilolitres (kl/year). Total water withdrawal is the sum of water consumption and water discharge. For branches with an operational Sewage Treatment Plant (STP), treated discharge is recorded based on actual STP output, while untreated discharge is the difference between total discharge and treated volume.	Central Ground Water Authority Guidelines

# Carbon Neutrality Roadmap (Scope 1 & 2)

The Bank's roadmap to achieve Carbon Neutrality in internal operations is in place. The roadmap is based on a comprehensive, three-pronged strategy: Optimizing energy efficiency, increasing share of renewable energy and neutralizing the residual emissions through Carbon Offsets. This structured approach, with yearly targets for all branches/offices for implementation of energy efficient measures and procurement of renewable energy, to be executed over a five-year period with FY 2022-23 as the base year, ensures a practical, data-driven transition, supported with detailed planning.

Operational Energy Efficiency: Enhancing energy efficiency practices by adopting advanced technologies such as high efficiency equipment, optimizing processes, and implementing energy management systems thereby reducing energy consumption and associated emissions. SBI aims to implement 5 major energy-efficiency measures across its operations under Carbon Neutrality roadmap, based on impact in terms of emissions which can be avoided by 2030.

- Replacement of conventional fans with BLDC fans
- Replacement of ACs older than 5 years with 5 star rated ACs
- Replace old chillers with new oil free magnetic chillers
- Installation of BEMS for branches with >5 Lakh kWh consumption
- Energy optimization measures in GITC data centre.

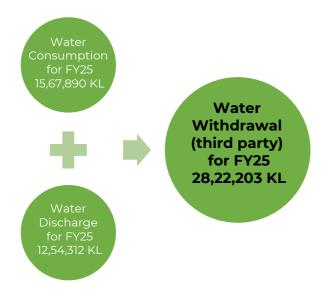
These measures will not only reduce operational energy demand but also enhance overall system efficiency.

Renewable Energy Procurement: In view of the Bank's commitment to be carbon neutral in internal operations, focus is on transitioning to green power. Bank aims to shift to 100% renewable energy in its internal operations by 2030. As a renewable energy procurement strategy, utilizing rooftop area to maximum extent for onsite solar plant, adopting open access wherever feasible, prioritizing buying green power from DISCOMs and purchasing certificates for the remaining RE requirement has been aimed.

### **Water Conservation**

As part of its environmental sustainability efforts, SBI has implemented several initiatives aimed at optimizing water usage across its operations. Given the nature of the Bank's business and its operational footprint, water consumption remains minimal and is primarily limited to drinking and municipal use. Consequently, there is no significant negative impact on local communities in terms of water withdrawal or discharge.

The majority of the Bank's water is sourced from municipal supplies or third-party vendors. To reduce reliance on external sources and strengthen its approach to sustainable water management, SBI has installed rainwater harvesting systems at 542 locations and established 30 sewage treatment plants (STPs) to ensure effective wastewater treatment and reuse. The Bank has recycled 118768.3 KL of Water through its Sewage Treatment Plants (STPs), contributing to water conservation and sustainable resource management.



### **Waste Management**

SBI adopts the Reduce, Reuse, Recycle (3R) approach as part of its comprehensive waste management strategy, ensuring the responsible handling and disposal of all waste generated through its operations. Due to the nature of its business, the Bank's primary waste streams are limited and consist mainly of paper waste and electronic waste (e-waste).

The Bank focuses on reducing paper usage and promoting environmentally responsible behaviour through extensive digitalisation of products and processes for internal operations and implementing Green Banking practices, including paperless banking.

The Bank has e-waste policy to ensure the safe, responsible disposal, recording and reporting of E-Waste. In addition, SBI regularly conducts awareness sessions and clean-up drives to educate employees and the wider community on sustainable waste management practices, reinforcing its broader sustainability goals.

Parameter*		FY25			FY24		
Parameter	Generated	Recycled	Disposed	Generated	Recycled	Disposed	
Plastic waste (MT)	683	84	599	594	153	441	
Paper waste (MT)	1,657	487	1,170	3,043	675	2,368	
E-waste (MT)	216	10	206	198	36	162	
Battery waste (MT)	880	О	880	704	520	184	
Food waste (MT)	1,491	263	1,228	2,180	870	1,310	

\*E-waste is disposed through the Bank's or authorized vendors. Battery waste is handled via vendor buyback schemes. Food, paper and plastic waste go to landfill if not recycled.

Battery waste in FY 24 disposal through buyback to vendors was taken under other recovery operations which for the current financial year have been considered under other disposal operations.

### **Biodiversity Conservation**

SBI's commitment to biodiversity conservation extends across all levels of its operations. Due to the nature of the banking industry, the Bank has no significant impact on biodiversity, or the species listed in the International Union for Conservation of Nature (IUCN).

To integrate its commitment towards biodiversity protection into value chain, the Bank has included ESG due diligence along with Credit Risk Assessment while evaluating credit proposals.



# **Human Capital**

Nurturing a Committed Diverse Workforce



Human capital is the backbone of State Bank of India (SBI), driving its growth, innovation, and service excellence. The Bank fosters a culture of continuous learning, leadership development, and employee well-being, ensuring that its workforce remains agile and future ready. Through structured training programs, digital learning platforms, and mentorship initiatives, SBI empowers its employees with the necessary skills to navigate evolving financial landscapes. By investing in human capital, SBI not only enhances operational efficiency but also strengthens customer trust and long-term sustainability.

SBI, considers its employees as the Banks greatest asset. As a financial institution, SBIs success is driven by the skills, dedication, and well-being of the Banks workforce. SBI remains committed to nurturing a dynamic, inclusive, and skilled workforce that not only drives financial performance but also contributes to a sustainable and equitable future. The Bank always aspire to improve employee value proposition and recognize the importance of aligning our strategies with the ever-changing aspirations of the workforce to increase efficiency, transparency and promote participative work culture in the organization. The Bank intends to move towards skillbased talent management by linking skills to performance assessment, learning and development, job family allocation, career progression and succession planning.

# Our Dynamic Workforce: A Mosaic of Talent

The Bank possesses a balanced mix of young and experienced employees, which results in a perfect blend of energy and innovation on the one hand and experience on the other. The workforce is a rich tapestry of regional and cultural backgrounds, blending youthful energy with seasoned expertise.

Women employees are well represented across all geographies and hierarchical levels, reflecting the Bank's commitment to inclusivity. The Bank has dynamic and skilled pool of IT Specialist Officers ensuring the security, efficiency, and innovation of banking operations. The Bank also has well-qualified doctors on payroll ensuring the health, safety, and wellbeing of employees. Their presence contributes to increased productivity, reduced absenteeism, and overall workplace wellness.

### Age wise, Gender wise & Region wise breakup of workforce

,			<u> </u>							
_		FY25			FY24			FY23		
Category	Male	Female	Total	Male	Female	Total	Male	Female	Total	
			Ву Е	mployee (	Category					
Officers	85,895	26,476	1,12,371	82,097	24,844	1,06,941	81,475	24,114	1,05,589	
Associates	57,943	36,137	94,080	57,505	35,009	92,514	59,408	35,569	94,977	
Subordinate and other staff	2,4731	2,349	27,080	27,048	2,618	29,666	28,752	2,870	31,622	
Contractual	2,509	186	2,695	2,970	205	3,175	3,140	530	3,670	
Total	1,71,078	65,148	2,36,226	1,69,620	62,676	2,32,296	1,72,775	63,083	2,35,858	
				By Regio	on	-				
Domestic	1,70,685	65,088	2,35,773	1,69,231	62,623	2,31,854	1,72,395	63,038	2,35,433	
Foreign	393	60	453	389	53	442	380	45	425	
				By Age	*	•		-		
<30	17,322	10,975	28,297	15,851	9,571	25,422	18,022	10,676	28,698	
30-50	1,11,247	47,113	1,58,360	1,04,260	44,483	1,48,743	1,01,927	42,801	1,44,728	
>50	42,116	7,000	49,116	49,120	8,569	57,689	52,826	9,606	62,432	

\*for domestic operations only

# Talent Acquisition and Recruitment

At SBI, people are at the heart of the Banks success, and the Bank is committed in attracting, nurturing, and retaining top talent. Beyond recruitment, SBI prioritizes internal career growth, ensuring employees have opportunities to advance within SBI.

SBI has expanded its talent acquisition strategy beyond traditional advertisements by leveraging social media, head-hunters, consultants, and engaging video campaigns—particularly to attract Gen Z talent. The Bank continues to focus on lateral hiring to bring

in specialized expertise in areas such as IT, Information Security, Risk (including Climate Risk), Wealth Management, and Economics. Additionally, the Bank has initiated the recruitment of sportspersons to support Indian sports and blending athletic spirit with professional excellence at workplace. During the reporting period, the Bank hired 1,770 officers and issued advertisement for 14,191 clerical cadre vacancies for FY 2025-26 to enhance customer service delivery. Average hiring cost per full time employee for FY 2024-25 was ₹40,440.59. Bank has a consistent track record of having attrition below 2% each year which is the result of the best-in-class engagement and welfare practices.

### New Hires by Management Level

		FY24	FY23
Officers	1,297	2,685	2,951
Associates	Nil	5,123	1,624
Subordinate and other staff	Nil	1,190	1,933
Contractual	473	1,663	2,087
Total	1,770	10,661	8,595

### Data Break down of total employee turnover by Gender.

	FY25	FY24	FY23
Male employee's turnover rate	4.93%	4.27%	5.31%
Female employees' turnover rate	3.37%	0.0 .70	3.13%
Total employees' turnover rate	4.50%	4.07%	4.72%
Voluntary employees' turnover rate	0.94%	1.47%	1.90%

### Data Break down of total employee turnover by position

	FY25	FY24	FY23
Officers	3.38%	3.71%	5.19%
Associates	3.64%	0.2170	5.38%
Subordinate and Other Staff	5.41%	5.63%	8.75%
Contractual	34.65%	. 0.0070	75.13%
Total	4.5%	4.07%	4.72%

### **Employee Absentee Rate**

The Bank considers individual sick days due to minor illnesses as well as personal days taken for undisclosed reasons for evaluation of the employee absentee rate. During the reporting year, the Bank recorded 1.41% absentee rate for employees.

### **Ensuring Diversity, Equity, and Inclusion**

SBI places strong emphasis on Diversity, Equity, and Inclusion (DEI) and has introduced several initiatives to enhance workforce diversity-ensuring representation from underprivileged socioeconomic groups and individuals with disabilities to build a resilient and inclusive workforce.



### **Promoting Socioeconomic Inclusion**

SBI adheres strictly to the Government of India's Reservation Policy for Scheduled Castes (SC), Scheduled Tribes (ST), Other Backward Classes (OBC), Economically Weaker Sections (EWS), and Persons with Benchmark Disabilities (PwBD). The Bank has designated separate General Managers as Chief Liaison Officers (CLO) for SC/ST/PWD/EWS and OBC respectively enabling timely resolution of the grievances of the employees belonging to these categories. For effective implementation of Government of India reservation policies,

the Bank has conducted 13 training workshops on these policies, training 731 employees in FY 2024-25. The SC/ST Employees Welfare Associations (SEWA) are efficiently functioning in all 17 circles of the Bank, with regular meetings held with the Welfare Associations and their federation at stipulated intervals. The Bank's meticulous compliance with Government of India policies and welfare measures taken for the benefit of SC/ST/OBC/EWS/PWD have been appreciated by statutory bodies.

### Embracing a Diverse Workforce: A Commitment to Inclusion

					······································		
No.	Cadre	Total	SC	ST	OBC	EWS	PwBD
1	Officer	1,15,066	21,197	9,951	31,340	1,444	3,095
2	Clerical	94,080	15,702	7,479	28,724	2,702	2,590
3	Sub-Staff	27,080	6,167	2,046	7,993	106	146
	d Total	2,36,226*	43,066	19,476	68,057	4,252	5,831

<sup>\*</sup>includes employees posted at foreign offices

SBI's Equal Opportunity Policy for Persons with Disabilities ensures equal rights, dignity, and respect. The policy covers recruitment, accessibility, selection, posting, training, leaves, facilities, and amenities, including the appointment of a liaison officer and maintenance of records and complaints registers.

SBI aligns its internal policies with national regulations to protect and promote

fundamental human rights. The Bank prohibits human trafficking, forced labour, and child labour across all operations, including suppliers. It safeguards rights related to freedom of association, equal remuneration, and collective bargaining for all employees. Processes and remediation plans are in place to address and mitigate human rights risks among all stakeholders.

### SBI's Initiatives for Employee Well Being

SBI offers a variety of employee benefit programs catering to financial, health, and personal well-being, as well as that of their families. Benefits include 100% medical reimbursement facilities for employees & dependent family members, education scholarships for employees' children, compensation for death/injury on duty, ex-gratia schemes for families of deceased employees, special facilities for employees in difficult centres, and maintenance of staff guest houses/holiday homes.

The medical department organizes various care camps, webinars, and expert-led programs covering topics like women's health, dietary issues, stress management, diabetes care, and cardiac care. Collaborations with hospitals facilitate informative webinars on topics such as cardiac care and breast cancer. For non-permanent employees, medical facility components are included in their Cost to Company (CTC). In the reporting year, over 5,472 participants were trained across 323 programs on Cardio-Pulmonary Resuscitation (CPR) and Basic Life Support (BLS) across all the State Bank Institute of Learning and Development (SBILDs) and Administrative Training Institutes (ATIs).

SBI offers attractive leave policies, including 33 days of privilege leave and 12 days of casual leave annually, along with sick leave and maternity leave. Women and single men with children or aged parents have the provision to take sabbatical leave of up to 2 years.

### **SBI's Initiatives and Commitments**

Category	SBI's Initiatives and Commitments (FY 2024-2025)
Securing the Future: Long-Term Financial and Retiral Benefits	SBI provides Provident Fund (PF), Gratuity, and New Pension Scheme (NPS) to safeguard employees' financial well-being post-retirement. Employees retiring, or their families in case of unfortunate events, receive pension support
Provident Fund (PF)	Employees contribute 10% of their basic pay towards PF, and SBI contributes as per regulatory norms.
Gratuity for Employees	Employees receive gratuity as per the Payment of Gratuity Act, 1972. SBI contributes regularly to a managed gratuity fund.
New Pension Scheme (NPS)	Employees joined after Aug 1, 2010, contribute 10% of basic pay & dearness allowance (DA), with SBI contributing 14%.
Workplace Safety & Well-being: Ensuring a Secure Environment	SBI mandates annual fire & electrical safety audits across branches and offices to enhance workplace safety.
Safety Audit Coverage (FY 2024- 2025)	25,261 branches mapped, 99.5% branches completed audits, ensuring security measures are in place.

# Women Empowerment Initiatives

The Bank is committed to fostering a workplace where women employees are empowered to rise to leadership roles with confidence and capability. Based on the recommendation of the top management guided committee, various transformative initiatives have been initiated fostering a more inclusive and supportive work environment for

women. These efforts are driving meaningful change across the organization, promoting gender equity, and creating a workplace culture that encourages leadership, balance, and professional growth for all. These initiatives provide holistic support to Women for career growth and personal well being ensuring a workplace culture based on respect, dignity and equal opportunities

Initiative	Description
SBI Connect HER	Interactive digital platform in HRMS dedicated to women employees to encourage women participation in leadership and management roles. A core feature of this platform is "Her Story – Her Voice," a dedicated space where successful women professionals within SBI share their career journeys, challenges, and achievements. Through storytelling and open discussions, this initiative aims to inspire, motivate, and create a strong community of empowered women professionals.
Empower Her	A flagship initiative to identify, mentor and groom women for leadership through structured leadership labs and coaching sessions, to increase female representation in leadership roles and building a strong pipeline of future top women executives.
Return-to- Work Program	A two-day reintegration program by SBILDs to help women transition smoothly back to work post maternity or career breaks, supporting career continuity and prevent the loss of talented professionals due to work-life challenges.
Maitrayee - Wellness Spaces	Dedicated private spaces for women in office/branches with more than 50 women employees, including pregnant employees, with "Care Boxes" for menstrual hygiene, thus promoting health, comfort, and well-being in the workplace.
Family Connect Program	Engages employees' families to recognize their role in women's career growth through events and acknowledgments, building a stronger support system and enabling women to pursue their careers with confidence.
Creche Allowance	Financial assistance for working mothers to ensure safe and reliable childcare, enabling women to balance career and motherhood with confidence.
Reinforcing Garima	Promotes workplace dignity and gender sensitivity through awareness programs and case-based learning, reinforcing zero tolerance for discrimination or harassment.

# **Empowering Careers & Performance at SBI**

The Bank has a robust Performance Management System, christened as Career Development System (CDS) for transparent, objective, and credible data backed performance evaluation of employees' performance. The system ensures objectivity, business orientation, performance visibility and greater alignment between individual and organizational goals. The outcome of the performance evaluation is used in all the key processes, like promotion, incentives, posting and opportunities to ensure performance improvement.

The Bank reviews the policy and process related to Career Development System at annual intervals to ensure that HR practices stay in sync with the best industry practices. In this direction, the Bank has introduced the following concepts

- Performance Improvement Plan for helping employees to elevate performance
- Team Performance Key Result Area (KRA) to foster team spirit and collaboration
- KRA Grouping Concepts for aligning individual KRAs with organizational goals
- Cost to income Ratio to optimize the Bank level Cost
- KRAs including budget achievement of

Green advances for ensuring sustainable and environment friendly business operations with focused attention to ESG and climate finance goals of the Bank

Overall Data quality Index (DQI) with enhanced features like display of ageing/ negative scores for non-adherence to TAT etc. which help in monitoring of rectifications within prescribed TAT.

The Bank continues to strive to increase the share of objective data driven assessment in overall performance evaluation. At present, 89% of total employees covered under Career Development System are being evaluated based on data driven objective KRAs. The objective KRAs are mapped to all the category of employees up to the apex level i.e. Deputy Managing Directors

# People Engagement and Productivity Enhancement Initiatives

At SBI, fostering a culture where employees feel heard, empowered, and aligned with the Bank's vision is at the heart of its HR strategy. Over the years, SBI has undertaken a series of thoughtful, inclusive, and forward-looking initiatives that go beyond policies to truly connect with its workforce. The following initiatives reflect SBIs ongoing journey towards building a future-ready, people-first organization.

The Bank rolled out an in-depth skill development program called "Abhivriddhi – Grooming Leadership and Rebuilding State Bank Culture", aimed at strengthening leadership and corporate culture skills among mid-management level officials viz Regional Managers, AGMs and Branch Heads at Bank's apex training institute (SBIL Kolkata and SBSC



Hyderabad). Participants were trained in areas like time management, prioritizing tasks, strategic delegation, staying competitive, effective communication, risk and compliance management, and making ethical decisions. Recognizing the pivotal role these leaders play in shaping the Bank's culture and driving its performance, the Bank also carried out a 360-degree feedback assessment to understand the program's impact. The insights from this evaluation will help shape future initiatives to ensure continued leadership development and nurture a culture of excellence throughout the organization.

In FY 2022-23, the Bank conducted its first-ever Employee Engagement Survey, "Abhyuday," offering valuable insights into how employees feel about their work environment, highlighting both areas of strength and opportunities for improvement.



Encouraged by the positive impact of the first Abhyuday survey the Bank introduced "Abhyuday 2.0", a renewed engagement initiative aimed at taking employee experience and feedback to the next level.

### **Key Enhancements in Abhyuday 2.0**

- Theme-Based Approach for Deeper Insights The survey is aligned with three strategic themes: Consistency, Productivity and Resilience. These themes reflect our focus on creating a stable, efficient and adaptable workforce that thrives amid challenges.
- Differentiated Question Sets for Enhanced Analysis While the survey retains common themes across all employee groups, Abhyuday 2.0 introduces targeted questions focusing on:
  - Leadership Effectiveness Evaluating managerial impact, decision-making and communication effectiveness.
  - Women Empowerment Assessing inclusivity, career growth opportunities and workplace support for female employees.
  - Aspirations of Associates Understanding career development needs, upskilling opportunities and long-term professional goals.

Through Abhyuday 2.0, the Bank aims to reaffirm commitment to fostering an inclusive, supportive and high-performance work environment. By actively listening to employees and implementing data-driven engagement strategies, the Bank is shaping a workforce that is resilient, motivated and future-ready.

### **Manpower and Succession Planning**

The Bank held a Leadership Summit with the goal of creating greater value for employees. One of the key discussions was about the evolving talent landscape in the banking industry and the proactive steps the Bank must take to stay at leadership position. Based on these discussions, several actionable initiatives have been identified, and the Bank has already begun taking steps to implement them.

SBI conducts manpower planning, an annual exercise to assess its staffing needs and ensure that the right number of employees are in place. For retail branches, the manpower requirement is determined through an approved 'Branch Manpower Model' that considers factors such as financial and non-

financial transactions, load factors, the number of loan accounts, and other productivity metrics.



During the year, Bank launched project
Leveraging Efficient Administrative
Design (LEAD) to evaluate all roles in
administrative offices. This exercise helped
identify positions that could be merged,
eliminated, or redesigned to meet future
needs. As part of this process, the Bank
successfully redeployed staff to front-line
roles that directly contribute to revenue
generation.

SBI is committed to building a strong pipeline of talent for senior leadership positions. The focus of the process is to identify, nurture, and train potential leaders, ensuring that succession risks are minimized, and business continuity is maintained.

### SBI ACE (Achievement, Celebration, and Empowerment)



SBI believes that a successful workplace culture is built on the foundations of collaboration, recognition, and empowerment. To further enhance our employee engagement efforts, the Bank introduced SBI ACE on 26 January 2025 dynamic spaces for employees to share their accomplishments, celebrate significant milestones, and motivate one another. It reflects our collective spirit of teamwork, positivity, and continuous progress, reaffirming its commitment to cultivating a workplace that values excellence and promotes unity.

### **Recognition and Rewards at SBI**



The Bank rewards top performers through Financial Rewards viz. Performance linked incentive (PLI) and Non-Financial Rewards viz additional leaves to chairman/MD club members, additional LFC. Bank has "SBI GEMS" to promote digital employee recognition and retain the organization memory of such recognitions.

# **Ensuring Workplace Safety** and Well-being

# Industrial Relations & Staff Welfare

The Bank places strong emphasis on building transparent and inclusive relationships with its employees, fostering a workplace culture rooted in trust and collaboration. To maintain positive industrial relations, the Bank ensures open channels of communication between top management and employee representatives through regular coordination meetings with recognized Staff and Officers' Federations. Promoting a healthy and active lifestyle is also a priority. The Bank has set up over 100 fully equipped gyms and sports facilities across its administrative offices and training centres to support the physical well-being of its staff. In FY 2024-25, the Bank organized 12 Green Marathon events, which saw enthusiastic participation from over 10,000 employees.

To further encourage recreational engagement and team spirit, the Bank hosts an Annual Inter Circle Sports Tournament covering nine different games

Healthcare access is streamlined through the Centralized Dispensary Management System (CDMS), a fully digitized platform that provides hassle-free access to dispensary services across 300 centres for employees.

The Bank has Guest House facility for employees at more than 100 centres across the country and selected guest houses are specifically earmarked at major centres for employees undergoing medical treatment and their family members.

# Prioritizing Employee Health, Well-being & Safety

The Bank is committed to nurturing a healthy, motivated, and engaged workforce through a holistic approach to well-being—addressing

physical, mental, and emotional health. To support mental wellness, counselling services have been made available across the Bank, staffed by qualified psychologists. Initiatives like the "Let's Talk" session on World Mental Health Day, reinforced the Bank's emphasis on emotional resilience and mental health support.

Complementing mental wellness initiatives, the Bank has also prioritized physical health through more than 20 health camps—held in both online and offline modes-which reached over 10,000 employees. These camps focused on lifestyle-related diseases such as heart conditions, diabetes, and cancer. In addition, CPR training has been imparted to employees to build emergency preparedness. The Executive Health Checkup Scheme further strengthens this commitment by covering over 1.6 lakh employees for regular health assessments. Recognizing the unique health needs of women employees, the Bank has introduced focused programs such as breast and cervical cancer screenings, nutrition allowances for pregnant staff, and the Cervical Cancer Vaccination Drive. This initiative provides free HPV vaccinations to all unmarried women employees and their daughters (ages 9-26), promoting long-term preventive care.

The Bank has introduced counselling services at all Seventeen Circles. Qualified psychologists have been appointed at Circle level to address employee's mental health, stress management and personal growth.

Building on this foundation of health and prevention, the Bank has conducted seasonal vaccination drives, including a Bank-wide influenza vaccination campaign. Wellness activities such as yoga and meditation sessions are also organized on key observance days like International Yoga Day and Women's Day to encourage relaxation and mindfulness. To ensure continuous awareness, the Bank regularly disseminates wellness information through webinars, expert health talks, and communication channels like podcasts, popups, and broadcasts. Programs such as "Mind Your Mind", "Well-Being & Positivity", and "Let's Talk" serve as platforms to guide employees toward healthier habits and balanced lifestyles.

Reinforcing its ethos of community care, the Bank actively conducts blood donation camps. a strong spirit of compassion, responsibility, and collective well-being.

### Staff Grievance Redressal

The Bank has Sanjeevani, a multimodal and integrated platform for addressing employee concerns efficiently and transparently. It creates a positive and productive work environment, where employees feel valued and supported. Counselling services are also provided under the ambit of Sanjeevani, where a dedicated, trained, well-qualified and professional psychologist extends counselling services to the employees and their family members.

### Empowering Workforce Through HR Tech

SBI is shaping a digitally adaptive work culture by leveraging flexible, cloud-based HR technologies that simplify and enhance employee experiences. Key HR functions—such as salary, pensions, reimbursements, leave, attendance, performance management, and staff welfare—have been migrated to a mobile-compatible, cloud-based HRMS platform. With features like auto-approval and digital maker-checker workflows, the system ensures faster, seamless processes. The Bank has also digitized the entire promotion process, including paperless interviews for leadership roles, underscoring its commitment to efficiency and innovation.

# SBI Cares: Supporting Life After Retirement

Honoring the lifelong service of its retirees, SBI launched 'Project SBI Cares' to digitize and streamline pre- and post-retirement processes through the HRMS portal. Retired employees can now easily subscribe to Mediclaim policies, access color-coded health cards for cashless claims, and download uniform QR-coded pensioner ID cards—all from a single online platform. The process is simplified to offer ease, transparency, and comfort for senior citizens, reflecting the Bank's enduring gratitude and care.

Going beyond basics, SBI's e-pharmacy scheme delivers medicines to retirees' doorsteps with flat discounts and no delivery charges. It also covers Over The Counter items prescribed for agerelated conditions and offers home-based annual health check-ups for retirees and their spouses. Additionally, retirees receive assistance for critical illnesses, and options for organ donation and concessional air travel under corporate tie-ups are made available—showcasing SBI's commitment to their well-being even after retirement.

### **Learning and Development**

SBI believes its employees are the backbone of the organization. By fostering a culture of continuous learning, enabling employees to acquire new skills, and creating inclusive opportunities, SBI nurtures talent that drives progress. The vision of the Banks training system is making learning a part of business DNA and prepare future ready human capital by remaining aware of emerging challenges. The Banks comprehensive and well-developed training infrastructure not only focuses on cultivating the right skills and attitudes in our employees but also plays a crucial role in achieving the Bank's overarching goals. The Bank's training interventions cater to the core principles of Business Responsibility & Sustainability Reporting i.e., trainings related to skill upgradation, human rights, health & safety, ethics, compliance, etc.

### A Cutting-Edge Training Infrastructure for Future-Ready Banking

SBI boasts a robust training ecosystem, featuring six Apex Training Institutes (ATIs) and 51 regional State Bank Institutes of Learning and Development (SBILDs). These institutions provide specialized training in credit, risk management, international banking, marketing, rural banking, IT, leadership, and HR, ensuring that employees are equipped with the latest industry knowledge.

### **Smart Learning with Digital Training Management**

To streamline training processes and enhance learning outcomes, SBI utilizes the Intranet-based Training Management System (iTRAMS). This digital platform monitors training programs, collects participant feedback, and administers assessments, ensuring that learning remains data-driven and goal-oriented. With this system, SBI constantly refines its training strategies to meet organizational objectives and employee development needs.

### Shaping the Future with a Skilled and Adaptable Workforce

Through these strategic training initiatives, SBI demonstrates its commitment to nurturing talent, fostering skill enhancement, and preparing employees to navigate the evolving banking landscape. By integrating cutting-edge training methodologies and technology-driven learning platforms, SBI ensures that its workforce remains at the forefront of the financial sector, delivering exceptional service and innovation.

### **Empowering Careers: The SBI Employee Training Lifecycle**

SBI nurtures its employees at every stage of their professional journey through structured training programs designed to build leadership, expertise, and long-term well-being.

### **Building Strong Foundations: Induction**

New employees undergo a well-rounded induction program covering leadership skills, teamwork, emotional intelligence, and soft skills. This comprehensive training ensures they are equipped to thrive in SBI's dynamic work environment.

### **Continuous Learning & Upskilling: Growing with SBI**

SBI fosters a culture of lifelong learning by offering employees access to webinars, interactive classroom sessions, and external training programs. These initiatives are tailored to enhance their professional expertise, improve efficiency, and keep them ahead of evolving industry trends. In FY 2024-25, SBI expanded its training portfolio to include AI-driven learning modules and specialized programs in digital banking and cybersecurity.

### **Empowering Journeys: SBI's Comprehensive Training Initiatives**

### **Ethics and Governance Training**

A dedicated e-lesson on "Code of Ethics" was one of the options in the Mandatory Learning curriculum assigned to all employees from Award Staff to Officers up to Scale V. In FY 2024-25, total 1,76,000 employees completed this e-lesson. Inputs on ethics were integrated into key functional training programs such as First-Time Branch Managers, Mid-Career Training, and the Sankalp – Performance Improvement Plan. 1,112 classroom and webinar sessions covering 24,140 employees were conducted on ethical practices. In addition to inclusion in IT related trainings, exclusive webinars were also conducted on Data Governance. Total 987 such programmes (classroom & webinars) were conducted covering 20,264 participants.

### **ESG and Climate Finance Training**

ESG aspects like Renewable Energy Financing (Ethanol, CBG, Solar, Wind, etc.), reducing carbon footprint are being covered in various training programmes including Risk Management programmes. A total of 35 ESG webinars were conducted, engaging 512 participants. A specialized three-day ESG & BRSR program trained 42 key personnel, while an online course, "Fundamentals of ESG and Sustainability," on sustainability practices in the banking sector was launched in collaboration with the University of Delhi. Mandatory e-lesson on Sustainability, Sustainable Development Goals and the Bank's initiatives has been developed giving a basic preliminary understanding of the subject in the area. During FY 2024-25, 1.75 lakh employees completed the e-lesson. A learning module on ESG & Climate Finance has been made mandatory in all programmes for newly recruited PO/TOs and programmes of duration of three or more days.

# Diversity, Equity, and Inclusion (DEI) Initiatives

SBI fosters an inclusive workplace through initiatives like "Samya," collection of interventions on gender parity focusing on development of an attitude of respect, equality and fair play. The caselets acquaint operating personnel with the provisions of

the Prevention of Sexual Harassment (POSH) and disseminate gender sensitivity. POSH was also included as an exclusive session in certain training programmes like induction programme for new recruits, programme for CMs (HR) and Managers (HR), first time Branch Managers, to spread awareness on the Garima Policy. The Bank further strengthened its commitment to gender inclusivity by

launching a Women Business Leaders Program, providing leadership training to 785 high-potential women executives. Apart from the core functional and leadership inputs, the programme also contains inputs on POSH/ Garima

### Empowering Differently Abled Employees

SBI is dedicated to support visually and hearing-impaired employees through specialized training programs in collaboration with the SBI Foundation. The training includes the use of Job Access with Speech (JAWS) software for visually impaired recruits and sign language instruction for hearing-impaired employees. Every year, post new faculty onboarding, the Bank trains at least one trainer from each SBILD on special methods to enable support to differently abled employees during regular training programmes.

### Training on Health & Safety (including the trainings imparted to Security Officers and Armed Guards)

SBI prioritizes the health and safety of its employees through comprehensive training programs. CPR (Cardio-Pulmonary Resuscitation) and BLS (Basic Life Support) training sessions were conducted across all SBILDs and ATIs, equipping employees with essential life-saving skills. Participants of all the programme having a duration of 3 days or more were trained with the life savings skills. Medical professionals from reputed hospitals demonstrated emergency response techniques, training 5,472 participants across 323 programs. Additionally, 174 classroom sessions on First Aid were conducted for 3,457 employees, alongside two webinars on Medical Aid for 77 participants. Fire Safety & Security training was provided through 215 classroom sessions, covering 4,204 employees.

Employee well-being remains a core focus, with dedicated sessions on health and wellness integrated into the Management Development Programme for new inductees and the Transition to Retirement Programme for officers and their spouses. Theme-based webinars on "Well-Being and Positivity" are conducted monthly by SBIL, Kolkata.

### Security and Cyber Awareness for Protection officers

To enhance security preparedness, SBI conducted six batches of a five-day refresher training program for 153 Security Officers across different SBILDs. Additionally, two specialized programs on IS & Cyber Security were organized, training 58 security officers from various circles. Armed Guards also underwent refresher training at SBILDs, covering essential topics such as basic banking knowledge, soft skills, first aid, alcohol awareness, and branch security, benefiting 4,363 guards.

### **Specialized Training for Agri-Finance**

Reinforcing its commitment to rural development, SBI collaborated with the Ministry of Agriculture and Farmers' Welfare for a three-day training program on the Kisan Rinn Portal and KCC holder saturation under PMFBY.

### **Training Manpower data**

SBI remains committed to continuous learning and professional development, ensuring that employees across all levels are equipped with the latest skills and knowledge. The Bank has maintained a strong focus on training, providing comprehensive programs tailored to different roles and responsibilities. Below is a summary of the average training hours spent by employees across various hierarchies during the year.



Average amount spent on training per employee ₹ 0.25 INR Lakhs

Category	Male	Female	Total
Average Employee Training Hours	59.63	61.72	60.21
Sub Staff	9.35	4.05	8.89
Associates	64.60	60.94	63.19
Middle Management (JMGS-I, MMGS II & III)	70.19	66.73	69.31
Senior Management (SMGS – IV & V)	71.49	74.72	71.99
Top Management (TEGS & above)	95.93	130.69	99.15

### **Empowering New Recruits Through Structured Training**

SBI ensures that its new recruits are well-prepared for their professional journey by providing comprehensive induction and foundation training programs. These training sessions equip employees with essential banking knowledge, leadership skills, emotional intelligence, and team-building capabilities. Covering various facets of banking, including Retail Credit, SME & Agri Credit, and International Banking, these programs set the foundation for a successful career at SBI. Total 12,454 new recruits were trained during the reporting year.

### **Training Initiatives for Middle Management**

Building a skilled & talented mid-level team is crucial as they act as a bridge between the senior managers and ground force for disseminating the corporate goals and concerns. To enhance their strategic, functional, and leadership capabilities, the Bank has designed a variety of specialized training programs. These initiatives focus on role-based certifications, skill development, leadership training, negotiation skills, behavioural competencies, and grievance redressal mechanisms. Below is an overview of the key training programs undertaken for middle management in FY 2024-25.

### Mandatory Learning & Certifications

As part of the mandatory learning initiative, officers up to SMGS-V were required to complete certifications from a set of 48 internal role-based certifications and 7 e-lessons.

Category of Employee	Certifications Completed	E-Lessons Completed
Officers up to SMGS – V	97,145	97,717
Award Staff	76,719	77,208
Total	1,73,864	1,74,925

The precision trainings are for guiding the first-time role holders aimed to develop the expertise required in discharging their duties in an efficient manner and attain the necessary conceptual clarity on various functional aspects related to their role. Mid-Career Certification programme was carried out for Scale-IV & V officials to improve tactical decision making, instill strategic foresight and promote peer learning. 100% eligible officials were covered during the year.

### Leadership Development Initiatives

- Abhivridhhi: A two-stage skill development program for Regional Managers, AGMs, Branch/CPC heads, and AGMs (BOPM) was conducted at SBIL, Kolkata, and SBSC, Hyderabad.
- Negotiation Skills: Conducted in partnership with V Mentor and S.P. Jain Institute of Management & Research, covering 120 officials from CAG, CCG, PFSBU, SME, and SARG departments.
- Leadership Training for SMGS IV & V: Identified 1,500 officials were selected for advanced leadership training at top-tier institutions.

### **Behavioural & Soft Skills Training**

Nine Behavioural Skills (Foundation) Program was completed for ATI and SBILD faculty, covering 247 participants. Advanced training in collaboration with external institute is being planned for identified officials from the group. Session(s) on soft skills training have been incorporated in all major functional & specialized programmes to ensure wider coverage. Induction Programme for new recruits emphasize on soft skills such as interpersonal skills & relationships, adaptability & adjustments, conflict management, social media & business etiquette, etc., so that the employees at entry level are groomed to respond appropriately and politely to customer.

Programmes for specific role holders, like First Time Branch Managers, emphasized on customer orientation, grievance redressal mechanism, etc. Training program for HR Managers and First Time Service Managers also included sessions on soft skills. Corporate Salary Relationship Managers (CSRMs) programme covered subtle skills required to handle the corporate clients. Mid-Career Certification programme for SMGS-IV & V officials had dedicated sessions on effective communication, conflict management and honing relationship skills to improve behavioral skills.

# Grievance Redressal & Compensation Policy Training

A total of 838 classroom sessions and 42 webinars were conducted on the Bank's grievance redressal mechanism, covering 21,461 employees and 732 employees, respectively. The main objectives of the programme were to improve job knowledge of frontline staff in the branches on internal and alternate grievances redressal mechanism and compensation policy such that staff members are well acquainted with the policy and are able to guide the customers appropriately.

# Strengthening IS & Cyber Security Awareness by training

With the growing digitalization of banking services, ensuring cyber security awareness among employees is crucial. To create awareness about the different online frauds relevant to banking industry, the Bank conducts functional training programmes & webinars on digital banking and IS & cyber security for operating functionaries at branches on a regular basis covering various aspects of online frauds, cyber security, and data governance.

Through structured training programs, webinars, Al-driven learning modules, and interactive micro-learning capsules, the Bank aims to build a resilient and cyber-aware workforce.

Below is an overview of the key initiatives undertaken in FY 2024-25:

Training Initiative	Details	Program & Employees Covered
Cyber Security Awareness Programs	Conducted by SBIIT, Hyderabad, covering online frauds, cyber security, and data governance	1,658 programs, 39,656 employees
AI/ML Training for Faculty	Online program by IIT Bombay on advanced AI/ML techniques	16 faculty members
Micro-Learning Videos on Cyber Awareness	Short, educative videos curated fortnightly by SBIIT	57 videos created
Mandatory E-Lesson on IS & Cyber Security	In-house developed module, mandatory for all employees	1.75 lakh employees trained

### Training Programs for Employee Performance



### Sankalp – Performance Improvement Plan

Aimed at unlocking the potential of under performing employees, the program focused on skill enhancement, motivation, and fostering a growth mindset.

The programme aimed to sensitize them on their roles & responsibilities and ignite a renewed sense of purpose among them to achieve their professional as well as personal goals.

### SME Specialist SBILDs

To strengthen SMErelated expertise, one SBILD in each Circle has been designated as an SME Specialist SBILD, providing foundational training to Scale-II officials.

### Pre-Promotion Training for SC/ST/ OBC/PwBD Employees

SBILDs conducted a 6-day training program for employees due for promotion to TO/JMGS-I, MMGS-II, and MMGS-III in FY 2025-26, covering 21,283 employees across 750 programs.



### **Executive Leadership & Strategic Growth: Training Initiatives for Top Management**

To prepare future leaders, the Bank conducts Specialized Training Programme (STP), a part of the mandatory learning, for TEGS officials in five specialized domains i.e., High Value Credit & Risk, Digital Banking & IT, International Banking & Global Markets, HR, and Retail Business at reputed institutions

- Emerging Leadership Development Programme was arranged at IIM Lucknow to suitably upskill the newly promoted DGMs to tackle the diverse challenges faced by them due to the transformation in the financial services sector.
- ◆ Leadership Programmes at IIM-B and SBIL: The 6-day programme on Leadership is being conducted at IIM-B and SBIL for General Managers (GMs) and Deputy General Managers (DGMs) to expose them to concepts of the cutting edge of leadership research.
- Programme on Design Thinking: A 5-day classroom program, followed by a three-month hand-holding exercise, was organized at HAAS School of Business, Berkeley, California for officials from various departments to go through a journey of developing Minimum Viable Product
- Women Leadership Development Programme: Leadership programme for women officials in collaboration with Centre for Creative Leadership (CCL), to motivating women employees for the leadership table and enhance agility and strategic decision making.
- Negotiation Skills Masterclass in collaboration with Euro Finance: A highly intensive, expert-delivered masterclass offering research-based strategies and techniques conducted.
- **Hogan Assessments**: Conducted to understand the leadership and personality traits of top management officials with 2/3 years of remaining service.
- External Training Abroad: Top Management Officials in the rank of DMD and above were deputed for external training programmes at top-notch institutes/business schools to enable them to understand global trends in various domains and hone their leadership skills.
- Director Development Program in collaboration with IBA and other stakeholders, designed and launched through both online and offline delivery modes for Bank's Non-Executive Director.
- Inner Engineering Programme for DMDs: 4-day residential Inner Engineering Programme was conducted for (DMDs) in collaboration with Isha Foundation.

### **Empowering Growth: SBI's Learning and Development Initiatives**

At SBI, continuous learning and skill enhancement are key to driving excellence and innovation. Through a mix of structured training programs, leadership development, and research-backed impact assessments, SBI is fostering a culture of growth for its employees, partners, and the community. Here's a glimpse into the various initiatives undertaken in FY 2024-25

### 1. Virtual Learning and Knowledge Enhancement

Initiative	Description	Participation
Webinars & e-Lessons	Online training sessions conducted by ATIs and SBILDs for uninterrupted learning.	1.55 lakh employees accessed e-lessons.

Initiative	Description	Participation
My Quest Today	Daily quiz platform focusing on credit, emerging trends, and bank guidelines.	1,59,028 participants.
Case Study Discussion Board (CSDB)	A platform promoting problem- solving through case study discussions.	1.31 lakhs unique visitors.
Ask SBI Search Engine	Internal knowledge repository for employee queries and learning.	76,000+ employees accessed it.
Techvidya & LinkedIn Learning	E-learning resources for upskilling employees.	Continually accessed by employees.

### 2. Transition to Retirement (TTR) Programme

This flagship programme of the Bank was conducted for all officials due for retirement along with their spouse, with the objective to help them manage the paradigm shift in their life after retirement. The contents of the programme have been altered in line with contemporary requirements to incorporate the themes of Post-Retirement Career Prospects, Cyber Security Awareness, Spiritual Well-being, etc. Total 1,445 officials have been imparted training during the year.

Target Group	Training Highlights	Participation
AGM & Below Officials	Conducted at SBILDs, covering post- retirement career prospects, cyber security awareness, and well-being.	1,445 officials trained.
TEGS-VI & Above Officials	High-level retirement transition program conducted at SBIL.	Covered top executives.

### 3. Employee Engagement & Recognition Initiatives

Initiative	Objective	Key Highlights
Yes, I Can Bring Change	Annual success story campaign to gather the most creative, inspiring, and implementable stories of transformation from our employees	Top 5 winners awarded at SBI's Corporate Office; others felicitated at Circle/Local Head Office levels.
SBI Wizards My Quest Today	Family quiz contest to engage employees and their families. Daily quiz platform, with special focus on credit, emerging areas and Bank's guidelines, enabling continuous employee engagement.	Grand Finale held at SBI Corporate Centre, Mumbai. Top ranked winners awarded e-gift vouchers for encouragement
Market Intelligence Reports	Knowledge-building initiative to help BUs make informed decisions by providing insights into customer needs and expectations through data on customer preferences, behavior and satisfaction levels, thus effectively strategizing operations.	387 reports submitted by 15 Research Officers.

Initiative	Objective	Key Highlights
Videos on OTA & National Security Guards training academy - women cadets	Motivational content for new recruits to infuse a sense of determination	Shown during Pre-Dinner talks at training programs.
Case Study Discussion Board	Quiz-based contest including moderated discussions on the fortnightly theme-based Case Studies. To foster and encourage problem solving, hone knowledge of products & processes and build perspectives.	Winners are felicitated with EGVs (E-Gift Vouchers) Total participation crossed 15,305 during the year

#### 4. Coaching Interventions for Operational Excellence

Initiative	Objective	Key Impact
Sarthak	Coaching Intervention to generate risk awareness and strengthen process of audit & compliance culture at the grassroots.	252 out of 277 branches improved their ratings.
Samunnati & Quality Circle	One-on-one coaching for critical branches to augment the competency of our workforce. Handholding of the branches to align the training to business and make them self-reliant in problem solving/quality improvement	230 out of 333 branches improved Samunnati scores.
Gyan Setu	Call center for employees to resolve non- technology related banking queries of employees for addressing knowledge gaps	Real-time support from Subject Matter Experts across various banking domains.

#### 5. Research & Impact Studies on Training Effectiveness

Study	Objective	Key Findings
Sankalp: Performance Improvement Plan	The Sankalp training programme focused on providing employees with the necessary skills, competence, and tools required to excel in their respective roles. The study was commissioned to conduct a comprehensive assessment of programme effectiveness and was done based on the analysis of CDS grades for FY 2022- 23 and FY 2023-24 of 1,706 participants trained at ATIs and SBILDs across various locations. The study analysed the staff category wise as well as circle wise performance and highlighted the significant positive impact of the Sankalp training program on participant performance across geographies and staff categories	85% of participants improved their grades; 30% moved from B/C to A. 34% advanced to AA and 21% reached AAA

Study	Objective	Key Findings
Precision Training for HR Managers	The precision training program was conducted to equip HR Managers with fundamental knowledge and operational skills for their roles. The objective of the study was to evaluate training impact across reaction, learning, behaviour and performance	<ul> <li>88.56% improved exit test scores; TAT reduced from 2.70 days to 1.65 days. The program enhanced HR Managers' knowledge and operational performance</li> <li>88.56% showed significant improvement in exit test scores,</li> <li>70.20% felt that TAT and response time greatly improved,</li> <li>75.4% employees felt that the behaviour of HR personnel has greatly improved,</li> <li>TAT for Sanjeevani (employee complaint redressal portal) response by Level Authorities improved from 2.70 days to 1.65 days post-training.</li> </ul>
Regional Managers' Training (RUSU Branches)	The Program was designed to equip Regional Managers with knowledge on new business models in Agri-finance, enhance focus on priority sector lending, high value agricultural lending and market awareness. The methodology of the study combined quantitative MIS data analysis, qualitative feedback received from the participants through online mode and physical mode.	<ul> <li>The program has catalysed a transformative shift in the agricultural lending approach of RUSU branches, contributing significantly to rural economic development.</li> <li>88% of participants rated the program as "Highly Useful". Participants showed a stronger inclination towards viewing agriculture as both a profitable proposition and a social responsibility.</li> <li>Agricultural credit growth rose from 11.66% in FY 2022-23 to 16.53% in FY 2023-24 across 245 regions</li> <li>Reduction in negative growth regions from 42 in FY 2021-22 to only 2 in FY 2023-24.</li> </ul>

Impact studies of training lead to valuable insights on the effectiveness of the training programmes and helps to identify the areas of improvements which leads to refining the Banks training strategies, content, and delivery methods to meet the needs of employees and customers and ultimately contribute to our organization's success.

### 6. Training for Value Chains & Society

Initiative	Target Group	Training Highlights	Participation
CSP Udan 2.0	CSP Kiosk Operators	Digital banking, social security schemes, creating awareness on Compliance & Risk and handling Customer Grievances	13,480 CSPs trained
Business Correspondent (BC) Webinars	BC Channel Participants	47 exclusive webinars	2,311 participants
Feet-on-Street (SBOSS)	SBOSS Field Officers	Role-specific training conducted across all Circles for staff posted at Transaction banking hubs	2,160 trained in 90 batches

Initiative	Target Group	Training Highlights	Participation
Financial Literacy Outreach	Schools, colleges, Army Wives Welfare Association	Awareness programs on cyber security & financial literacy	Conducted at multiple locations
Training for Support staff	SBI Cap Securities Limited) executives/ Home Loan Counsellors	11 classroom programs and a knowledge Session in webinar mode conducted to acquaint them on home and related products	<ul> <li>139         participants         were covered         in classroom         program     </li> </ul>
			346 SSL executives/ HLCs were trained in the webinar

#### 7. Human Capital Return on Investment

	Unit	FY25	FY24	FY23
Total revenue (a)	₹ crore	5,24,172.00	4,66,812.82	3,68,719.00
Total operating expenses (b)	₹ crore	1,18,069.00	1,17,760.81	97,743.14
Total employee related expenses (salaries + benefits) (c)	₹crore	64,352.24	83,671.18	57,291.84
Resulting HC ROI (a-(b-c))/c	%	7.31	5.17	5.72
Total employees		2,36,226	2,32,296	2,35,858

## **Future-Focused Learning & Development Goals for FY26**

The Bank has developed a Strategic Vision for Corporate Goals for training department for the next five years which focuses on making learning a part of the business DNA and preparing future ready human capital by remaining aware of the emerging challenges. Moving forward, the Bank is creating a seamless, technology-driven, and impactful learning environment for employees thus fostering a culture of continuous learning, enabling employees to acquire new skills and contribute to the organization's success. A major milestone in this journey is the introduction of new software environment, the Learning Management System (LeMS) to manage, digitize and upgrade the Bank's training system to the next-gen level. The system will integrate all the Learning & Development activities of the Bank into one

single platform for the employees, enabling a 360-degree view of employees' learning and competency level.

The Bank aims to expand precision training, identifying new role-based learning needs and institutionalizing proven training programs that have demonstrated significant improvements in performance. Additionally, our mid-career program will extend its reach, covering not just newly promoted SMGS V officials but also those at the SMGS IV level. To deepen strategic thinking and align employees with organizational goals, the Bank will enhance experimental learning by facilitating direct interactions with top management during key training programs. These initiatives collectively ensure that our workforce remains future-ready, engaged, and equipped with the right skills to drive excellence.

### **Learning & Development Goals for FY26**



Precision Trainings



Experiential Learning

A next-gen platform to unify and digitize all training initiatives Expanding role-based learning programs and institutionalizing impactful training modules.

Extending training coverage to SMGS IV officials along with newly promoted SMGS V officers. Enhancing strategic thinking through direct interactions with top management in training programs.



During FY 2024-25, Mass Engagement training program, "SuPer SBI: Great to Greater" was launched by Chairman. The objective of the SuPer SBI training program was to take pride in Bank's great legacy and continue to be an integral part of its journey towards greater success by equipping employees with knowledge, skills & right attitude to ensure sustained performance. 1,78,086 employees were trained across all centres.

# **Social Capital**

Fostering Trust & Inclusion



SBI believes in sustainable progress driven by inclusive growth and community wellbeing, through its financial inclusion, employee development and responsible banking practices. Value chain management is crucial for the Banks as it helps them optimize operations, enhance customer service and maintain competitiveness in a rapidly evolving financial environment. This includes enhancing internal operations and external collaborations with customers, suppliers, regulators and other stakeholders. It is a continuous process of evaluation, improvement and adaptation necessitated on account of the constantly changing customer expectations, evolving regulatory practices, technological advancements, changing risk landscape, competition and market dynamics.

## Value Chain Management

SBI aims to adopt a sustainable approach in "Value Chain Management" by strengthening stakeholder collaboration to create maximum value for both the Bank and its stakeholders. The Bank's value chain extends beyond financial transactions -it includes the Banks customers, suppliers, regulatory bodies, technology providers, large corporates, retail customers, outsourced partners etc. The Bank fosters ethical practices, inclusive engagement and shared growth opportunities across all interactions within its value chain. The Bank recognises the crucial role played by its value chain partners in the growth of its business ecosystem and strives to encourage responsible practices throughout its supply chain.

## Approach towards Value Chain Management

The Bank remains committed to procuring materials and services from MSME and small producer suppliers (including marginalised or vulnerable groups) through GeMs Portal. To achieve this, SBI engages vendors and partners who uphold responsible labour practices and regulatory requirements. The Banks procurement policies emphasize integrity, diversity and local sourcing where feasible. The Bank has adopted a comprehensive approach towards sustainably managing the value chain which includes sustainable procurement practices, digital transformation, customer centricity, responsible banking and ESG Financing.

# Sustainable Procurement Practices

The Bank has a Sustainability and Business Responsibility (BR) Policy, which details its commitment to procure environment-friendly and energy-efficient products in an ethical, transparent and fair manner. The Bank is committed to sourcing products and services in an environmentally and socially sustainable manner.

In compliance with regulatory requirements, SBI has put in place Board approved Policies on Outsourcing for IT and non-IT sourcing in confirmation with the business strategy and regulatory expectations. Commensurating with the nature and scope of engaged activities and support rendered by technology and business service providers, the policies lay down a framework for managing the risks and safeguarding customers interest in activities related to outsourced financial and non-financial services. The IT Procurement Policy forms the structured framework for acquiring IT-related products and services. Bank's outsourcing (Non IT) policy provides Code of Conduct for outsourcing of Financial and Credit related services which includes Doorstep banking, Concurrent Audit functions ,Financial inclusion, ATM services, marketing of loan proposals, Recovery and resolution agents, LCPC activities, Contact Centre, Cash Efficiency Project(CEP) Document Archival Centre, Outsourcing of data processing work, Hiring of resources for overseas offices, Fast tag services, Demat service agency, Merchant Acquiring Business and Business Associates. The Policy is in compliance with regulations including General Financial Rules 2017, Central Vigilance Commission guidelines, Government of India's Make in India Policy, the Micro, Small, and Medium Enterprises (MSME) Act, and the Bank's internal guidelines, ensuring transparency, efficiency, and adherence in all procurement activities.

The Bank's outsourcing policy for non-Banking activities such as usage of Couriers, catering, housekeeping, security etc facilitates monitoring and control without compromising on efficiency & effectiveness of outsourcing arrangement. The service providers have to ensure compliance to legal and regulatory requirements.

The Bank's policies provide comprehensive guidance on outsourcing activities and includes a risk framework for monitoring and control purposes. The Bank has established an ongoing review process to evaluate the financial and operational conditions, performance standards, confidentiality, business continuity and security of its outsourced activities. Regular Audits are carried out to confirm the existence of effective systems and procedures that mitigate potential legal, financial and reputational risks associated with outsourced activities and shortcomings pointed out by Auditors are rectified. The policies ensure minimizing risks to customer privacy and information security throughout its value chain, wherein rigorous security protocols are established at every step to safeguard its customers' sensitive data and IT systems.

The Bank also ensures that its business continuity preparedness is not adversely compromised on account of outsourcing and seeks proactive assurance that the outsourced service provider maintains readiness and preparedness for business continuity on an ongoing basis while maintaining confidentiality and security of data.

The Bank has instituted a robust grievance redressal mechanism which ensures that quality and availability of banking services to customers are not adversely affected due to the outsourcing arrangements entered by the Bank.

Bank also provide regular trainings and awareness programmes for development of

skill and knowledge enhancement of its value chain partners

# Adherence to Sustainability in Bank's Value Chain

The Bank recognises the important role of value chain partners in achieving its ESG objectives and undertakes necessary measures to identify and assess the climate related risk and opportunities in its value chain. All the mandatory environment related regulatory and compliance requirements from clients/customers are considered as a part of due diligence and risk assessment process.

Human rights, health and safety and working conditions are dimensions where the Bank may have a potentially material impact through its value chain - both through its financed projects, as well as through supply chain partners. A comprehensive due diligence is conducted to ensure that all outsourced employees receive at least the minimum wage, ensuring adherence to ethical labour practices.

The Bank is aware of the role the banking sector has to play for facilitating climate resilience and shift towards a carbon neutral economy through its financed portfolio. The process of measuring the financed emissions at Borrower/Account/Issuer level is under process. The Bank also collaborates with policymakers, industry associations, and knowledge partners on climate change issues.

Further, the Bank offers financial products that support sustainability such as green car loans, e-rickshaw schemes, finance to solar projects, finance to biofuel projects, finance to solar vendors etc. The Bank promotes innovative financial solutions that promote green investments, renewable energy projects, financial inclusion and responsible business practices. The Bank also considers ESG due diligence along with credit Risk Assessment process and has implemented Environmental, Social and Governance (ESG) framework for rating borrowers on ESG criteria which applies to borrowers (existing/prospective) in India with existing/proposed total exposure with SBI of above ₹ 100 crore (for listed borrowers) and above ₹ 250 crore (for unlisted borrowers).

Assessment of the environmental and social risks, which have a bearing (present or potential) on the operations of the borrowing entity, along with credit assessment process encourages borrowers to adopt sustainable practices.

Towards customer empowerment and financial inclusion, the Bank promotes digital banking, affordable financial products and services tailored for underserved groups, including women, rural populations and small businesses.

#### Adherence to "Supplier Code of Ethics"

To facilitate greater empowerment and faster decision making at all levels, the Bank has in place a 'Code of Ethics', woven around the values of STEPS to ensure commitment to highest ethical standards.



The Code applies to all staff members in the Bank including regular, contractual or part-time. It also applies to all third parties dealing with the Bank who are also required to act consistently with the spirit of the Code to work for us.

The code also focuses on considering sustainability aspects while collaborating with business partners. The code emphasizes to treat suppliers and vendors fairly, while emphasizing careful selection and engagement of vendors, considering ESG factors and support entities in environmentally responsible practices. By embedding ethical principles into operational framework, the Bank strengthens stakeholders' trust and contributes to a more resilient and sustainable future.

## **Customers Experience**

In an industry, customer service is the only differentiating factor and more so in service industry like banking. Without good customer service there cannot be long term customer relationship, business growth and profitability. In SBI, exceptional customer service is our core strength. Implementing a customer-centric approach, the Bank focuses on delivering personalized, seamless and innovative banking experience that exceeds expectations.

The Bank is consistently working to streamline operations and utilizing technology-based solutions by harnessing advanced technologies like AI for personalization and more effective customer engagement. Supported by robust governance, controls, and risk management, the Bank also aims to provide products and services to customers in a fair, transparent and user-friendly manner. Customers' expectations are higher than ever in today's financial landscape. With digital

transformation reshaping how customers interact with Bank, providing a seamless consistent experience across all touchpoints have become non-negotiable aspect of customer-centric banking.

For direct customer interactions, the Bank's frontline branch staff, customer contact centre representatives, relationship managers and virtual relationship managers undergo extensive training to handle customer interactions effectively. The Bank also regularly conducts training programs for staff on customer service to minimize customer grievances.



**52 Crore+**Customer Base



~23 crore
Women Customers

151

## Customer Experience Enhancement

Experience Customer Enhancement Department at Corporate Centre is committed to enhance customer experience, improve Customer Service and provide enablers to operating functionaries for prompt redressal of Customer Grievances. The endeavour is to eliminate the root cause of complaints by analysing customer pain points, identifying deficiencies and suggesting remedial measures. The Bank is adopting new tools and techniques to measure the level of customer service in the Bank and satisfaction level of customers at each touch point through appropriate feedback mechanism. Customer service committees have been created at all levels. The meetings of the committees are held once in a month at Branch level and once in a quarter at RBO/AO/Circle/Corporate centre level. The areas of discussions in meetings include study of complaints/suggestions, cases of delay, difficulties faced by customers and evolve ways and means of improving customer service. The Bank conducts customer satisfaction surveys periodically to understand customers' perception of SBI's service and identify priority areas for improvement.

# Bank's Oversight on Customer Experience

The Bank has a Board-level Committee named as Stakeholders Relationship Committee

(SRC)-cum-Customer Service Committee of the Board (CSCB) with a view to strengthening the corporate governance structure and overall supervision of customer service at the Bank level. The SRC-cum-CSCB, headed by one Independent Director, has four Independent Directors and two Managing Directors as members. Further, Internal Ombudsman, other Managing Directors, Deputy Managing Directors, Customer Representatives and one external expert participate in the meeting on invitation. Agenda covering Customer pain points, analysis of complaints, Action Taken report of last meeting and new initiatives to improve customer service are discussed in this meeting.

The Bank has a Customer Communication and Response Committee (CCRC) to contact customers in case of system incidents. The CCRC has representation from relevant stakeholder groups within the Bank including customer service, business, channels, technology, corporate brand and communications, risk, credit monitoring, etc. Further, in the event of disruption or a disaster, mechanisms have been put in place to enable customers to contact the Bank.

## Bank's Doorstep Banking Services

The Bank achieved 1st Rank in promotion of Doorstep Banking Services for the under noted Campaigns promoted by PSB Alliance Private Limited:

#### **Bank's Doorstep Banking Services**

Campaigns	Period	Rank
DSB Abhiyaan	01.06.2024 - 31.07.2024	1 <sup>st</sup> Rank
DSB Digital Life Certificate	01.11.2024 -30.11.2024	1 <sup>st</sup> Rank
DSB Abhiyaan	03.02.2025 - 31.03.2025	l <sup>st</sup> Rank

## **Compliance with Regulations**

The Bank complies with all regulatory guidelines including RBI's Digital Lending Guidelines and its policies such as Know Your Customer (KYC) Standards, Anti-Money Laundering and Combating of Financing of Terrorism measures, in line with the extant RBI Master Direction on KYC. Video KYC based customer identification facility extends for

Savings Bank accounts for Corporate Salary Package (CSP) customers, Current Account for Proprietorship firm and KYC update. In FY 2024-25, the Bank reported Zero incidents of non-compliance with regulations and/or voluntary codes concerning the health and safety impacts of products and services.

#### Customer Centric New Initiatives during the year

#### **End to End Digitized Deceased Claim Settlement Process**



- The Bank has developed and launched a revamped end to end digitized process for Claim Settlement for deposit accounts of deceased constituents. Submission of claims and upload of required forms and documents by the nominee/legal heirs can be done anytime and from anywhere online now.
- All required forms/formats along with Frequently Asked Questions (FAQs) are available on the Banks website. After lodgment of the claim, regular updates including requirement of more/other documents, if any, are advised through SMS and email.
- Centralised Claim Settlement Centers (CCSCs) have been formed at all Local Head Offices (LHOs) of the Bank to timely scrutinize, process and sanction the deceased claims cases based on the uploaded documents.
- Only after sanction of the claims, the nominees, claimants and other related parties are required to visit the branch for submission/verification of the original documents and for getting final payment.

#### **Calling Dissatisfied Customers (Branch Channel)**



- Understanding the pain/ friction points of the customers and taking necessary remedial measures on priority is key to customer satisfaction and retention
- To improve the customer engagement and to understand friction points of customers, a functionality of Centralised Calling through Contact Centre has been initiated wherein unsatisfied customers, who have given poor feedback through NPS (Branch Channel), are called by agents of SBI's Contact Centre.
- Provision of detailed report in CRM made available to operating functionaries for further analysis & action.

#### Multilingual Support in Customer Request Complaint Form (CRCF)



For the convenience of customers and to facilitate them in lodgement of complaints in their local languages, 15 languages have been activated on CRCF portal.

#### Incognito Visits at 3,100+ branches to understand customer pain points



- The Bank has hired external agency to conduct incognito visits in 3100+ branches to measure the level of customer service and improve on quality.
- The findings and suggestions of the agency have been analysed and suitable remedial actions have been initiated for improvement in customer experience.

#### Feedback submission through QR Code by Customers / Non -Customers



To improve further, a new functionality has been developed by the Bank wherein customers (Branch channel) as well as non – customers can submit their feedback instantaneously on the Bank's services and products through QR code, placed at the branches/Cells. This functionality has no dependency on transactions (as per the existing SMS based process) and even customers making inquiries can submit their feedback.

## **Customer Focused Sustainability Initiatives**

Delivering exceptional product quality and customer service delivery is a prerequisite for sustained growth. To reinforce its leadership the Bank offers innovative and customer-friendly products with value-added features to its customers.

- To reinforce its leadership in digital banking, the Bank has planned to roll out the next generation version of YONO platform i.e 'Only YONO The New Digital Bank' (YONO 2.0) which will be of Omnichannel in nature hosted on new Tech Stack to ensure high availability, scalability, and robustness.
- Through non-banking channels such as WhatsApp Banking, the Bank is offering 80+ customer-centric services across 21 journeys with preferred-language option and with a focus on target group of RUSU customers.
- The Bank has also integrated Customer Relationship Management solution into a single unified platform to improve customer interaction at every touchpoint. Also, the platform has been upgraded into an internal business interface helping employees build and maintain strong, loyal customer relationship through effective engagement.
- The Bank has round-the-clock Contact Centre equipped with IVR capabilities and toll-free numbers, serving customers in multiple languages.
- The Bank premises have been made accessible to Divyangjans with provision of wheelchair especially, at branches with registered Divyangjan customers. Doorstep Banking Services with three free transactions in a month as an additional measure is provided for Divyangjans.
- A functionality has been made live to contact the customers, who give low ratings, through the Contact Centre. A CRM case is created for the customer who has given low rating for the CSAT, NPS

- and CES feedback. The reasons for giving low rating should be captured and further analysed to address the pain points.
- The Bank has integrated 12 non-financial services, such as ATM Card Issue/Dispatch Status, Cheque Book Issue, and HL/EL Interest Certificates, into CRM system. This integration reduces multi-application dependency, enabling quicker customer delivery and making the CRM a one-stop solution for all non-financial requirements.

#### Advanced Queue Management System (QMS) in High Footfall Branches

To enhance branch experience of customers, Queue Management System (QMS) has been implemented at approx. 10,000 branches, for effective workflow management and to decongest the branches. The features include functionality to have omni-channels (QR Code, web browser, YONO etc.) for token generation to reduce the sudden inflow of customers, prior appointment and preferred branch selection, visibility of expected wait time etc.

- To eliminate manual handwritten Account Opening Forms (AOFs) and standardize account opening process, a project has been initiated for account opening using digitally generated AOF. Under the project all type of customers can initiate their journey at their end and generate reference number, which will be used to print AOF and open accounts using the data captured. The new process will eliminate errors in handwritten AOF, data inconsistency, manual AOF.
- Title Deed Maintenance and Tracking System (TDMTS) application is developed to track the movement of the title deeds whenever it is retrieved, record / mark-off the title deed delivery upon account closure / security release. This measure have centralized MIS on Title Deeds availability and delivery

The Bank's CRM Solution integrates channels like INB, YONO, and OCAS to enhance customer experience and relationships. It manages sales, service, marketing, and complaints through a single platform, reaching 15 foreign offices. The CRM aims to be a single touchpoint for all interactions, adopting AI capabilities.

## I-DSS (Intranet- based Digital Solution System)

To have a centralized solution to display mandatory disclosures in bilingual/trilingual formats across all branches with enhanced visibility, functionality of Intranet-based Digital Signage Solution (I-DSS) has been made available to all the branches, Pan-India.

# Video KYC based Account Opening and Re-KYC:

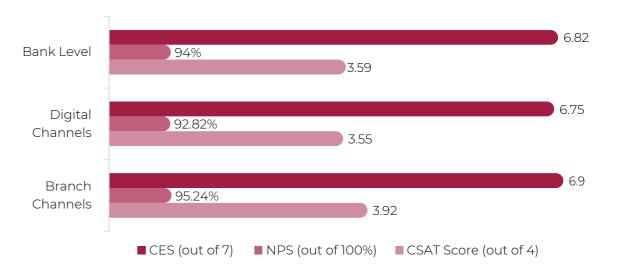
Video KYC Based customer identification facility extended for Savings Bank accounts for Corporate Salary Package (CSP) customers, Current Account for Proprietorship firm and KYC updation.

Digital accessibility through end-to-end digital processes ensures that a wider population, including those in remote or underserved areas, can avail the services without visiting a branch. Also, digital generation of account opening forms (AOF) help eliminate errors and data inconsistency. This improves overall customer onboarding experience. The facility of digitalisation of other documents collected from customers post account opening has been made available for 8 type of documents which is to be extended further.

Utilizing MarTech and Al analytics, customer engagement is optimized to ensure that only relevant, need-based communications are sent. This prevents unnecessary digital spam, reducing customer irritation while maximizing resource efficiency.

# Measuring Customer Satisfaction Levels

The Bank is committed to enhance Customer Experience and is adopting new tools and techniques to measure the level of customer experience and satisfaction at various touch points. To measure customer satisfaction and loyalty on real time basis, SBI had implemented the Customer Satisfaction Score (CSAT), Net Promoter Score (NPS) and Customer Effort Score (CES) for transactions done by the customers through its Branch channel (SMS mode), BC/CSP channel and Digital channels.



Bank's performance on feedback mechanism for FY 2025

## **Customer Privacy**

For SBI, protecting customer privacy is a top priority for maintaining trust, and the Bank only discloses personal information when authorized or legally required. The Bank is committed to safeguard citizens' rights on the protection of their personal data and processing the personal data for lawful purposes.

The data is used solely to provide customers with the best possible services and products, thereby protecting both their privacy and the Bank's interests.

The Bank treats customer's personal information as private and confidential (even when the customer is no longer banking with us), and does not disclose such information for any purpose unless authorized by the customer for such disclosure explicitly in writing, unless disclosure is compelled by law / regulation, is in the public interest, to protect the Bank's interests or for a regulatory mandated business purpose such as disclosure of default to credit information companies.

The Bank immediately communicates about such disclosure, to the customers in writing. The Bank does not share customers personal information for marketing purpose, unless authorized by the customer. Further the Bank adheres to the Law and regulation on Right to privacy including Telecom Commercial Communications Customer Preference Regulations, 2018 (National Customer Preference Registry) issued by Telecom Regulatory Authority of India, while communicating with customers.

The Digital Personal Data Protection Act, DPDP Act of 2023, along with the draft rules published in 2025, aims to protect personal data, give individuals more control, and set high data handling standards. Noncompliance can lead to significant penalties and reputational damage.

#### Steps towards Privacy Compliance

The Bank implements various mechanisms to ensure privacy protection and compliance. This includes having a Data Protection Officer

(DPO) responsible for ensuring compliance to privacy regulations.

- SBI has a robust governance structure in place for data privacy covering EU-GDPR compliance requirements, as well as strong frameworks for data security.
- A comprehensive privacy policy, that extends to suppliers, has been put in place as part of the Bank's Privacy Framework and compliance to DPDP Act 2023. Along with the privacy policy, relevant SOP and guidelines has also been operationalized to achieve the Bank's privacy objectives.
- The Bank has embedded the privacy policy within the risk and compliance management system. Specific processes have been defined for managing any personal data breaches to enforce a zero-tolerance and disciplinary actions for breaches. Any personal data breaches are reported to the regulator as well as to the customer as per requirements of the DPDP Act 2023 and promptly addressed.
- The Bank provides privacy notice to the customers to complement the Bank's efforts in improving transparency around the processing of customer's Personal data.
- The Bank informs the customers on the intended use of collected information and the customers' rights to decide how their personal data is collected, used, retained and processed and about various protection measures the Bank has adopted. Moreover, the Bank also ensures that customers can provide, modify or revoke consent required (opt-in & opt out) for the relevant data processing activities at any time.
- The Bank informs its customers regarding privacy protection issues including nature of information captured, use of the collected information and possibilities for the customers to decide collection, use, retain, processing of the related private data, to have their data transferred to other service providers and to request the deletion or correction of their data.

- Additionally, customers are also informed of their rights to request access to their data held by the Bank, to request the deletion or correction of their data, to nominate someone to manage their personal data and redress their grievances related to their personal data. The Bank transparently shares its third-party disclosure policy, which covers both private and public entities, to keep customers informed about its data-sharing practices.
- The Bank also ensures transparency and customer awareness regarding data processing practices. As part of the implementation of the DPDP Act, the Bank has also set up governance structure and ensures audits specifically to comply to the Act's requirements.
- The Bank also maintains data up to a defined period and does not collect personal data from third parties unless required by the regulation. To strengthen customer data protection and data handling process, the Bank conducts internal audits every two years and external independent audits at least once every two years.
- The Bank has a high reach amongst its customers. The Bank actively stays connected to the society through various social media platforms as it also contributes to the broader prospect of having a transparent and open communication with the stakeholders. The Bank leverages its social media outreach to sensitise its customers on data security and privacy

#### Data Governance

Over recent years, Bank has significantly improved Data Quality & Governance. The replication of its Data Governance Framework across all PSBs via the Indian Banking Association (IBA) highlights its maturity. The framework, extended to the Branch level, supports digital transformation and regulatory compliance. Enhancements to the Data Quality Index (DQI) make it more inclusive and insightful, aiding decision-making. The Bank won the TransUnion CIBIL award for Highest DQI Improvement PSU Consumer Segment FY 2024-25.

## Customer Grievance Redressal Mechanism

The essence of the Bank's Internal Grievance Redressal Mechanism is customer satisfaction. It is being ensured by resolving the complaints promptly, transparently and effectively. The Bank takes pride in its Complaint Management System (CMS), which operates 24/7 to serve the customers. With Customer Care as a primary focus, the Bank has implemented a Customer Rights, Grievances Redressal and Compensation Policy, 2023 along with an effective mechanism to address any complaints, issues, or suggestions raised by customers. SBI's Compensation Policy aims to compensate customers for any loss or inconvenience caused by deficiencies in its services. This policy applies to all banking services provided to customers across all branches and offices in India. It is designed with the principles of transparency and fairness, covering areas such as unauthorised or erroneous debits, delayed transactions, issuance of ATM/Debit Cards without consent, non-blocking of lost cards, delays in cheque collection, adverse movement in exchange rates, loss of instruments in transit, delayed pension payments and various electronic/ digital transactions. Compensation under this Policy is provided without prejudicing the Bank's rights in legal or adjudicatory proceedings and it does not imply an admission of liability or any other issue for such

The Bank also thoroughly investigates the root causes of each grievance. Dedicated teams at the Bank review issues to identify process gaps, training shortcomings, coordination problems, and policy flaws, and take steps to address these deficiencies and improve overall processes

The Bank has a mechanism in place specifically for Unauthorized Electronic Debit Transaction (UAED) complaints as per which, the digital channel through which siphoning of funds is reported, is blocked as soon as UAED complaints are registered in the CRM portal. The Bank also ensures that the liability of the customer is fixed within the TAT specified by RBI for UAED complaints. The Bank has also

rolled out Customer Liability Identification Centre (CLIC) - a centralized dedicated cell at all 17 circles to fast-track complaints arising out of UAED.

#### Customer Complaint Resolution Rate(Complaint figures in lakhs)



For FY 2024-25, the Bank has not identified any substantiated complaints concerning breaches of customer privacy, data leaks, thefts, or losses of customer data

# Integration of CFCFRMS (Citizens Financial Cyber Fraud Reporting and Management System) With banking system:

Integration of National Crime Reporting Portal (NCRP) with State Bank of India (SBI) aims to automate the handling of complaints related to financial fraud and cybercrime incidents involving SBI accounts. NCRP portal developed by I4C (Indian Cyber Crime Co-ordination Centre) is a centralized platform under the Ministry of Home Affairs (MHA) that allows individuals to report cybercrime cases through its portal or by dialling the toll-free number 1930. In response to that Bank API will revert and hit NIC/I4C API with detail information of the money flow. (put on hold, money transferred to, withdrawal through ATM/POS/AEPS, refund initiated and wrong transaction etc.).

### Customer Education on Safe Banking

#### **Awareness Programme on "Fight Against Cyber Frauds**

Increasing customer awareness is of paramount importance and assumes significance in controlling and containing fraud risk. An awareness programme on "Fight Against Cyber Frauds" is one of such endeavours of the Bank to educate the customers and employees, which was undertaken during November 2024 to 31st March 2025. In this awareness programme, a list of 10 common tricks used by scammers to defraud the customers/ public along with a list of Do's and Don'ts for safety against the prevalent Cyber-frauds were displayed through standees, preferably in local language, at all branches and customer facing outfits for the benefit of customers and staff.

In addition, videos on Cyber Security were also displayed on Digital Displays located at Public Places as well as inside branch premises across India.

#### **Display of Cyber Security Videos at Public Places**





#### **Townhall Meetings**

Awareness among customers is being created on various banking products/services, cyber security and do's and don'ts to be followed for digital transactions etc. by conducting Townhall Meetings on regular intervals.

#### **Overview of Customer Townhall Meetings conducted**



To prevent digital frauds, a "Special Townhall Meeting" at 158 identified cyber fraud propensity branches spread over 110 Regions of 13 Circles were conducted on 10.05.2024. The Meetings revolved around "Creation of Awareness on Cyber Security to prevent digital frauds". Total 4076 customers & 1166 Staff members including BMs & Controllers had attended the Special Townhall Meeting.



Townhall meetings, themed as "Go Secure Go Digital" were conducted at **526** Regional Business Offices across the Circles, attended by **25,000+** customers and **6,650** staff members. These meetings were conducted with special focus on "Creation of Awareness on Cyber Security to prevent digital frauds"

#### **Customer Risks Disruption Management**

The Bank actively notifies customers about disruptions or potential risks through its official website, social media channels, and internet banking platforms. It also conducts awareness campaigns via broadcast SMS and social media to educate customers. To ensure seamless operations during disruptions or disasters, the Bank has also implemented Business Continuity & Operational Resilience (BC&OR) Policy, designed to minimize both direct and indirect losses and Business Continuity Management Systems (BCMS) Policy to support Disaster Recovery Planning (DRP), ensuring the continuity of IT applications and critical banking operations. Individual business and operational units at the Bank have

developed and implemented contingency plans, BC&OR strategies, and DRPs in alignment with these policies, along with regular testing been conducted to maintain preparedness for potential disruptions.



## **Nation Building**

The Bank plays a pivotal role in socio-economic development of the nation. SBI's role in nation building extends beyond financial services- it is about creating opportunities, enabling aspirations and supporting India's journey towards Viksit Bharat- a sustainable, inclusive& resilient India. The Banks business strategy is deeply aligned with national development goals such as -

- Financial Inclusion & rural development
- Entrepreneurship and MSME support
- Infrastructure Financing
- Sustainable Climate Finance
- Digitilisation for an inclusive India
- **O** Education, skill development & livelihood support

# Financial Inclusion and Rural Development: Broadening Reach of Banking

Expanding affordable financial services and promoting financial inclusion forms a key part of the government's strategy towards Viksit Bharat to foster inclusive growth and reduce income inequality. Government of India in collaboration with Reserve Bank of India and other organizations, has launched numerous initiatives to enhance access to financial services nationwide. SBI has been at the forefront of India's financial inclusion mission. SBI is committed to provide accessible,

affordable, and timely financial services to all individuals, especially the underserved and unbanked segments of the society. By bridging the gap between the formal financial system and marginalized communities, through its vast network of branches and business correspondents (BCs) and customer service points (CSPs), SBI plays a pivotal role in ensuring economic participation, social equity and long-term development, strengthening the Viksit Bharat "Garib" pillar.



#### **Financial Inclusion: Products and Services**

The Bank offers tailored products or services aimed at the financial inclusion of underserved groups.

Products & Services	Targeted Beneficiaries	Number of clients reached
Pradhan Mantri Jan-Dhan Yojana (PMJDY)	Efforts are made	15.11 Cr
Under the scheme, the Bank ensures opening of a Basic Saving Bank deposit account (BSBD) for unbanked person, with no requirement of minimum balance, to provide access to a range of financial services, need-based credit, remittance facilities, and insurance, particularly for the weaker sections and low-income groups, through effective deployment of technology.	individuals and	
Beneficiaries also receive a RuPay Debit card with accident insurance cover of ₹2 lakh and an overdraft facility of Rs 10,000.00. The scheme ensures access to banking services, financial literacy and social security, encouraging saving habits among low-income groups.		
The scheme aims to channel all government benefits directly into beneficiaries' accounts, promoting the Direct Benefits Transfer (DBT) scheme of the Union Government.		
Microinsurance schemes	Efforts are made	7.13 Cr
The Bank provides affordable Microinsurance products like Pradhan Mantri Jeevan Jyoti Bima Yojana (PMJJBY) and Pradhan Mantri Suraksha Bima Yojana (PMSBY) to offer social security to the unorganized sector, reaching out to underserved communities through its extensive network of BCs and CSPs.	low- income	
PMJJBY-The scheme is a one-year cover term Life Insurance Scheme, renewable every year, offering life insurance cover for death due to any cause. ₹ 2 lakh is payable on the subscriber's death due to any cause and the premium payable is ₹ 436 per annum per subscriber.	reach areas and migrant and/or	
<b>PMSBY</b> -It is an accident insurance scheme offering accidental death and disability cover for death or disability on account of an accident. It is a one-year cover, renewable year on year. The eligible account holder between 18-70 years are entitled to be covered under the Yojana, at a nominal premium of Rs 20, making it accessible to weaker section of the society.		14.65 Cr
<b>Atal Pension Yojana (APY)</b> is an affordable pension scheme designed for Indian citizens, specifically targeting workers in the unorganized sector. The contributions to APY are invested according to the investment guidelines set by the Pension Fund Regulatory and Development Authority (PFRDA) for various schemes. A guaranteed minimum pension of upto Rs 5000.00 per month is given from the age of 60 years depending on the contribution by the subscribers.	to engage poor and/or low-income individuals, individuals in	1.73 Cr

#### Financial inclusion of products and services for underserved

#### **Financial Inclusion Schemes**

Schemes	Cumulative till March '25 (No. in Cr)	Bank's share among PSBs (March 2025)
PMJDY	15.11	35%
PMJJBY	7.13	47%
PMSBY	14.65	40%
APY	1.73	32%

### **Deposit Schemes**

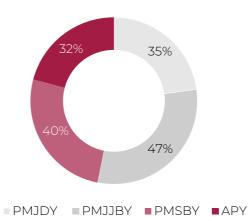
S.No.	Name of Scheme	No. of Accounts (In Crores)	Deposit Balance(in Cr)
1	Basic Savings Bank Deposit (BSBD) (including PMJDY accounts)	18.07	77,885
2	Pradhan Mantri Jan Dhan Yojana (PMJDY)	15.11	66,278

#### **Other Information**

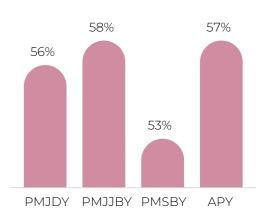
S.No.	Particulars	Nos.
1.	No. of CSPs	~ 78,000
2.	No. of Banking Services available at CSPs	33
3.	Total No. of Financial Transactions in FY25	66.22 Cr
4.	Amount of Financial Transactions in FY25	42,7112 Cr







# Share (%) held by Women in the Bank's inclusive initiatives



#### Bank's contribution to financial inclusion schemes

All transactions in BC Channel are done through biometric authentication of customer only and are fully digitized. ~ 32 lakh transactions are conducted every day through this Channel and thereby saving huge amounts of paper and subsequent storage space. The digital data / reports can be easily retrieved thus dispensing need for a physical copy. The aforesaid transactions carried out digitally saves ~ 10 lakh A4 size papers per day. BC Channel is also providing gainful employment opportunities to educated youth as CSP operators, around 90% of them from RUSU areas.

The Bank is focusing on providing door-step banking facilities to small businessmen, pensioners, households etc. through TAB device and ensuring last mile connectivity for millions.

#### **Regional Rural Banks**

RRBs were established in 1975 with a view to develop rural economy by providing credit & other facilities for the development of trade, commerce, industry & other productive activities in rural areas. As on 31.03.25, SBI is having 14 sponsored RRBs with a network of 4,774 branches. The bulk of the loans to RRBs are to priority sector including agricultural advances.

#### Highlights of Transactions (BCs and CSPs)

77,251

Business Correspondents (No)

Total no. of transactions in FY25

91.07 crore

Worth of transactions in FY25

₹ 4,27,112 crore

Basic Savings Bank Deposit (BSBD) accounts (No)

Basic Savings Bank Deposit (amount)

18.07 crore

₹ 77,885 Cr

160

# Entrepreneurship and MSME support

Entrepreneurship is key engine of economic growth, innovation, and job creation. SBI extends financial support, advisory services and infrastructure to individuals and enterprises across diverse sectors helping India's growth towards Viksit Bharat. Through tailored loan offerings digital & tech driven support and mentorship, the Bank caters to distinct banking and non-banking requirements of start-up ecosystem. The Bank also provides a comprehensive array of products and services tailored for MSMEs, encompassing cash management, transactions, and credit facilities to fulfil both domestic and export needs.

#### **Stand Up India Scheme**

The Stand-up India scheme was launched on April 5, 2016, to promote entrepreneurship amongst the Scheduled Caste/Scheduled Tribe (SC/ST) and women. It facilitates bank loans ranging from Rs.10 lakh to Rs.1 crore for setting up Greenfield Enterprises in the trading, manufacturing, and services sectors. The scheme mandates that at least one SC/ST borrower and one-woman borrower be given loans per bank branch. In the case of non-individual enterprises, at least 51% of the shareholding and controlling stake should be held by either SC/ST or women entrepreneurs.

The scheme aims to empower weaker sections of society and women borrowers by providing loans without any collateral. The Bank has created a new product to implement the scheme and has tied up with the Dalit Indian Chamber of Commerce and Industry (DICCI) to source quality loans and provide handholding for completing application forms under all Government-Sponsored schemes.

SBI has also established tie-up arrangements with "Chief Minister's Programme for Schedule Tribes under Entrepreneurship Innovation (CMSTEI)" in Bengaluru Circle and "ST Corporation" of the Government of Telangana for training and sanctioning of loans to eligible borrowers under Stand up India scheme.

# New Initiatives/products launched in FY 2024-25

Swayam Siddha Saral & Nari shakti – is a new subproduct of Mudra Loan following the guidelines provided in Swayam Siddha initiative for women entrepreneurs. Ministry of Rural Development has also launched "Women Enterprise Acceleration Fund" to provide support to the Women Entrepreneurs who are also part of SHGs promoted by National Rural Livelihood Mission (NRLM). Under the scheme, the Women applicants receive interest subvention @ 1.5% for a limit up to ₹ 2 lakhs for period of 3 years. The Credit Guarantee fee is also reimbursed for a limit of ₹ 5 lakhs for a period of five years.

Initiatives	Sanctioned Loans
Stand Up India	15,900 loans sanctioned under Stand up India scheme, 9,150 loans sanctioned to SC/STs
Loan issued to street vendors under PM SVANidhi	4,54,824 loans sanctioned
Loans approved under PM Vishwakarma	1,16,905 loans sanctioned
Loans sanctioned under Mudra	₹ 52,366 Crore sanctioned

#### **SVAYAM SIDDHA INITIATIVE**

- Launched on 15th September 2023 to extend finance to women entrepreneurs who are members of the SHGs sponsored by NRLM.
- The scheme was launched to ease out the obstacles faced by women entrepreneurs who are not financially literate by waiving submission of project reports, quotations and IT returns.
- The objective is to make the Bank credit more approachable to women entrepreneurs.
- Target of the Bank: Funding three lakh women entrepreneurs for FY 2024-25
- The Ministry of Rural development also welcomed the initiative as it has envisioned as vehicle for creating three lakh 'Lakhpati Didis' in our country
- ♦ Lakhpati Didi is an initiative launched by National Rural Livelihood Mission to encourage women entrepreneurs to take up livelihood activities so that each household of such women entrepreneurs earn at least ₹1 Lakh per annum

# SBI: EV Mitra (Finance to Public EV Charging Station)

The product is launched exclusively to support the Units in setting up of EV Public Charging Stations. The beneficiaries of the products intend to set up EV charging infrastructure points in its operating premises for captive or commercial uses.

#### SBI Asmita

The product is launched to support and facilitate the Women Entrepreneurs in getting the credit requirement with ease. The loan under this facility can be sanctioned for any legitimate commercial purpose, connected with the business activity of the applicant/borrower(s). It offers range of facilities including Term Loans, Working Capital, Overdraft, and Non-Fund-based facilities. The loan amount

ranges from ₹10 lakh to ₹5 crore, with terms varying by facility type. The unit should be run and managed by Women Entrepreneur. For Partnership firm or company, the shareholding of the women entrepreneurs should be more than 50%

## **Existing Products**

The Bank's products including PM Vishwakarma, MUDRA, PM Svanidhi contribute towards socio economic development of the society. These schemes promote sustainability through various approaches.

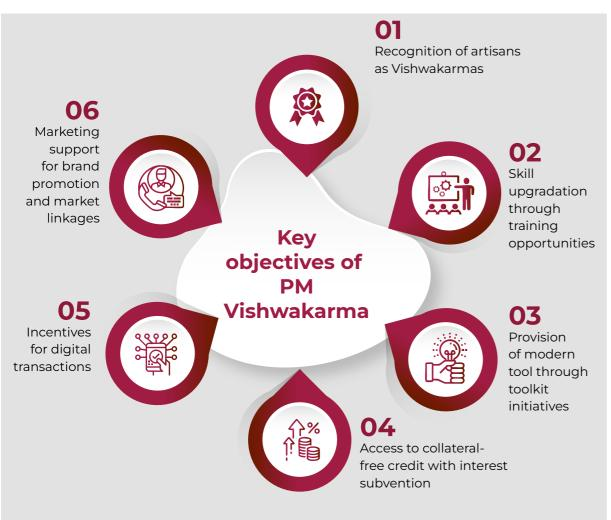
**PM Vishwakarma**: The scheme was launched by the Ministry of Micro, Small and Medium Enterprises to support artisans and craftspeople in various trades to enhance their skills, productivity, and market access



Beneficiary of PM Vishwakarma Scheme

165

#### Key objectives of PM Vishwakarma scheme



The scheme covers 18 categories of trades including Carpenter, Boat Maker, Blacksmith, Goldsmith, Potter, Sculptor, Cobbler, Mason, Tailor, and others. The beneficiaries are provided collateral-free 'Enterprise Development Loans' totalling ₹ 3,00,000/- in two tranches and Interest subvention by the Government of India at a maximum of 8%.-Loans are covered by the Credit Guarantee Fund Trust for Micro and Small Enterprises (CGTMSE) on a yearly portfolio basis.

The scheme aims to provide comprehensive support to artisans and craftspeople to enhance their skills, productivity, and market access.

#### **MUDRA**

The scheme was announced on 8th April 2015 to provide Mudra loans up to ₹ 10 lacs to income-generating micro-enterprises engaged in manufacturing, trading, and services. This scheme was launched without any collateral requirement and with a credit guarantee. It has enabled people who have successful business enterprises but cannot approach banks for formal credit due to the inability to provide collateral security. Due to this scheme, existing businesses and entrepreneurs can now avail low-cost loans instead of the high-cost debt. The Yojana has upgraded the income level of people and helped them come out of the high-cost debt

The Bank has developed two products, one each for SME and Agri Allied activities that align with the MUDRA guidelines. The loan amount is sanctioned to provide a sufficient repayment period that reflects the assessed income of the borrower. This enables them

to lead a quality life by saving money and provides mandatory asset insurance from sudden shocks and unexpected events. To enhance the SME portfolio and create straightthrough processing journeys for decision making and limiting calculations, the Mudra BRE digital journey up to ₹ 10 lakhs has been rolled out pan India to reduce manual efforts.

#### **Key Features of Mudra**



Through streamlined literacy programs, empower women with knowledge of financial management, savings, credit, and investments.



Reduce obstacles by streamlining loan applications and ensuring transparency to build trust and ease of access.



Design loan products that match the unique demands of women-led enterprises, with repayment structures aligned to their business cycles.



## Partnership-driven **Approach**

Strengthen linkages with NRLM/SRLM and involve community organisations to ensure a supportive ecosystem for women entrepreneurs.



#### Regular Monitoring

Establish a system for ongoing assessment of the initiative's impact on women's livelihoods, making adjustments based on feedback and outcomes



#### **Enhanced Market Access**

Support women in connecting with broader markets and integrating into value chains to maximise their income and business potential.



# Technological Integration

Utilize digital platforms to streamline financial transactions, fostering efficiency and reducing operational costs.



#### ြုံး Comprehensive Risk Mitigation

Introduce insurance products and create safety nets for entrepreneurs to minimise the impact of economic shocks.



#### **Financial** Incentives

Leverage the "Women Enterprise Acceleration Fund" for interest relief and credit quarantee fee reimbursements to make borrowing more attractive and less daunting.



#### **Community Cohesion**

Encourage community involvement in promoting a collective ethos for business success and diligent loan repayments.



## Sustainable Expansion

Set lending targets that are ambitious yet sustainable, ensuring responsible lending that avoids over-indebtedness.



# PM Street Vendor's Atma Nirbhar Nidhi (PM SVANidhi):

The Ministry of Housing and Urban Affairs, Government of India, has created a Scheme called "PM Street Vendor's AtmaNirbhar Nidhi (PM SVANidhi)" to help street vendors become self-reliant . To implement the Scheme in the Bank, the new product, "Street Vendor Loan" was launched which is available for street vendors who sell their goods in urban, surrounding development, semi-urban, and rural areas with no collateral required. Vendors who repay on time or early will be eligible for the next working capital loan cycle with an enhanced limit. No prepayment penalties will be charged. e-signing process for digital documents under PM SVANidhi loans have been developed. Borrowers can now e-sign digital documents using their Aadhar number. and OTP received on their registered mobile number linked to Aadhar and recorded with the Bank without visiting the respective branch. The process was made simple to cause least inconvenience to the street vendors so that their daily business is not affected by visiting the branches to complete loan formalities. Business Correspondents are used to ensure maximum coverage.

#### **Infrastructure Financing**

Infrastructure forms the backbone of a nation's economic growth and social development. SBI is major financier of infrastructure projects such as roads, ports, power, telecommunication, renewable energy, smart cities, airports, railways, Green Hydrogen, EV, coal mining, power plants, digital connectivity etc improving quality of life, driving economic growth, investments and employment, thereby contributing to nation building.

Bank has a dedicated Project Finance and Structuring Strategic Business Unit (PF&S SBU) to handle high-value proposals across lending, bonds, international banking and structured/mezzanine finance, This unit, staffed with experienced professionals, handles appraisal, structuring and syndication of funds for large infrastructure projects in sectors such as power, roads, ports, railways and airports, as well as non-infrastructure projects in industries such

as refinery, metals, fertilisers, cement, oil and gas and glass. Additionally, PF&SBU actively contributes in providing insights from a lender's perspective to enhance infrastructure financing policies and regulations, engaging with various ministries of the Government of India (GoI) and the RBI.

#### **Sustainable Climate Finance**

As part of SBIs sustainable commitment, the Bank has embedded Climate finance as a core pillar of our business strategy. Through targeted investments, innovative financial products and strategic partnerships we are actively supporting the transition towards a low carbon economy. The Banks initiative includes financing renewable energy projects, supporting green infrastructure, promoting sustainable agriculture and enabling businesses to adopt climate resistant technologies. Details of the Bank's initiative in this regard are covered under responsible banking chapter.

#### Digitilisation for an inclusive India

#### Pre- Qualified Solar Leads:

The Bank is leveraging technology in every aspect of the value proposition from business, designing products, streamlining process, improving delivery to monitoring. YONO Business combines all the corporate banking needs, by being a one-stop solution for all businesses. The Bank is increasingly deploying most advanced technology, Artificial Intelligence, Machine Learning and Business Analytics to augment its product offerings ensuring customer delight.

To stimulate the Existing to Bank (ETB) customers towards the usage of clean energy for captive consumption and tap the potential, the concept of Pre-qualified Solar Leads has been launched to offer inprinciple Surya Shakti Solar Loan to the ETB Customers based on the Analytical model.

**During FY 2024-25**, 110 loans amounting to ₹ 135 Crores have been sanctioned

- MSME Sahaj: The loan is developed as an end-to-end digital product without the intervention of the Branch officials. The purpose of the Scheme is to provide 'on tap' short term credit for working capital needs to small businesses who are part of GST regime digitally and are customers of SBI through MSME Sahaj which will be made available on Yono-B web and mobile app. It is the replica of GST Sahay app which is available for Bank's existing customers.
- Pre-approved Business Loan (PABL): It is the convenient, quick, and cost-effective way for business to access credit. The credit provided is made available based on customer history, relationship with the Bank and cash flow without requiring undergoing extensive loan application process Using analytics, PABL offers instant sanction of loans up to H20 Lakh based on transaction history.

During In FY 2024-25: 8,750 PABL loans worth ₹ 529 Crore were sanctioned, with 19.18% YTD growth.

**Solution BRE journey for MSME**: It is the single credit risk model across MSME products for loans up to ₹ 5 crore to make MSME sanction process faster, innovative, future ready and to enable straight through processing (STP), for all types viz. New to Bank (NTB), Existing to Bank (ETB) as well as Renewals. The process is also available for small businessmen. BRE is a credit risk model for SME loans up to 5 Crore that automates and accelerates processing. It uses bureau, GST, ITR and banking data for risk assessment and decision-making. Rolled out pan-India for loans Rs 10-50 Lakh in Dec'23 and Rs 50 Lakh-Rs 5 Crore in Mar'24

**During FY 2024-25:** 93,942 loans worth ₹ 47,789 Crore sanctioned via BRE by Mar'25

## **Education, Skill development & livelihood support**

#### Rural Self-Employment Training Institutes (RSETIs) and Impact Assessment



Established and managed by different Banks with common aim of identifying, training, motivating and facilitating unemployed youth to take up self-assessment and create sustainable livelihood through self-employment



Beneficiaries for RSETI are identified based on (i) Social economic status - BPL are preferred, (ii) Socially backward classes like SC/ST, (iii) Candidates from minority groups, (iv) Candidates with special abilities and (v) Women candidates



The Bank manages 153 RSETI pan India of total 596 RSETI's sponsored by all Banks pan India

RSETIs are tasked with the empowerment of rural youth through skill development and training, thereby supporting unemployed youth in pursuing self-employment and other means of sustainable livelihood. The Bank sponsored 153 RSETIs in 26 states and 3 union territories organised vocational training for 1,56,891 candidates during FY 2024-25,

making them self-reliant. All RSETIs secured AA grade in Annual Grading Exercise by MoRD in FY 2024-25. In the reporting year, the Bank has allocated ₹ 21.34 crore to upgrade infrastructure at 62 of these institutes. Efforts are made to engage Microbusinesses, Poor and/or low-income individuals, Individuals in rural or hard-to-reach areas and women.

Impact of RSETI's Impact of SBI's RSETIsFY25Cumulative as on 31.3.25No. of training programmes conducted5,30548,111No. of candidates trained1,56,89113,10,908No. of female candidates trained1,27,6049,23,231No. of candidates settled1,21,0879,77,364

#### Impact of RSETI's Impact of SBI's RSETIs in FY25

#### **Financial Literacy Centers (FLCs)**

The Bank has onboarded 341 Financial Literacy Centres (FLCs) conducting financial literacy programmes to spread awareness among the masses about various government sponsored schemes, benefits of formal banking channel and Digital Literacy. Tailored camps are also conducted for focused target groups i.e. farmers, small entrepreneurs, SHGs, students, senior citizens etc. Efforts are made to engage Microbusinesses, Poor and/or low-income individuals, individuals in rural or hard-to-reach

areas and women.

The financial literacy programmes are conducted in camp mode to maximize the coverage and to disseminate awareness to general public about loan products, deposit products, Jan Suraksha schemes (PMJJBY and PMSBY), Pension schemes (APY), digital products including benefit of opening of PMJDY accounts. It also covers digital literacy to prevent frauds. Details of the camps conducted, during FY 2024-25 (to be updated) is as under:

FY	No. of FLCs	No of Camps held	No. of Participants
2024-25	341	28,097	11,79,033

In addition to its financial initiatives, the Bank also provides non-financial support through Centres for Financial Literacy (CFLs) nationwide, offering complimentary financial education, credit counselling, and promoting electronic payment systems. These CFLs, at block levels, aim to raise awareness of financial products in rural areas and explore innovative

approaches to enhance financial literacy. The efficacy of the Bank's financial literacy trainings is evident in the improved financial decision-making and empowerment experienced by the communities it serves. As on 31.03.2025 Bank has sponsored 595CFLs operationalized by RBI.

CFLs	Camps	Participants	Block-level CFLs
595	2,05,734	71,70,422	1,780

The Bank also supports activities under education, skill development and livelihood support under Bank's CSR activities directly

and also through SBI Foundation (detailed under Social section).

## Contribution of products towards socio economic development

The products for Pradhan Mantri Mudra Yojana (PMMY), PM Street Vendor's AtmaNirbhar Nidhi (PM SVANidhi), and Stand-up India

Scheme are not only focused on providing financial support to entrepreneurs and marginalised communities but also contribute to sustainable development in various ways.

#### 1. Economic development

- By providing low-cost loans and financial support to micro-enterprises and street vendors, these schemes contribute to the economic sustainability of small businesses.
- Enables entrepreneurs to access formal credit without the need for collateral helps in reducing their dependency on high-cost debt, thereby promoting financial stability in their businesses.

#### 2. Inclusivity

FY 2024-25

- Empowering marginalized groups and fostering social equality, promoting inclusivity through equal opportunities for economic growth.
- Supporting the livelihoods of street vendors and micro-enterprises to enhance social well-being and reducing income disparities within communities.

#### 3. Eco friendly practices

- The schemes promotes "Green entrepreneurship and sustainable business practices" among beneficiaries.
- Through financial literacy programs and incentives, entrepreneurs can be educated on sustainable practices that are beneficial for the environment, contributing to a more sustainable economy in the long run.

#### 4. Digital Transformation:

- The adoption of digital processes, such as e-signing of documents and digital transactions incentivization, streamlines operations reduces paper usage and increasing efficiency.
- Leveraging technology for straightthrough processing and digital journeys in loan disbursement can enhance operational efficiency by reducing manual efforts and improving process efficiency.

# 5. Risk Management for Long-Term Sustainability:

- The schemes aim to prevent overindebtedness and promote sustainable repayment practices by assessing the creditworthiness of borrowers and ensuring responsible lending practices.
- Implementing criteria to avoid over-indebtedness and monitoring borrowers' repayment capabilities contribute to the long-term sustainability of the financial support provided through the schemes.

# Beneficiary Identification for Targeted Implementation

Identification of Beneficiaries: Beneficiaries are identified based on their knowledge of the business, experience in the case of existing businesses, and any training received for the proposed business or trade. Additionally, the Credit Information Companies (CIC) reports are verified for any existing loans and the repayment patterns of the applicants. This process helps assess the applicants' creditworthiness and ability to repay the loans.

Criteria for Assessing Eligibility to Avoid **Over-indebtedness**: To ensure that borrowers do not become over-indebted and can comfortably repay the loans, the assessment is done in a way that the repayment of the loan should not feel like a burden to the borrower. The total repayment obligations are calculated by considering existing repayment obligations and adding them to the proposed repayment obligation. The total repayment obligation should not exceed 50% of the borrower's income, which is in line with the guidelines of the Reserve Bank of India (RBI) on microfinance loans. This ensures that borrowers can manage their repayments without facing financial strain.

By following these criteria and assessments, informed decisions are taken to prevent over-indebtedness and promoting responsible borrowing practices.

#### **CSR and SBI Foundation**

# Corporate Social Responsibility of the Bank

The concept of CSR was introduced in the Bank as early as 1973, under the name 'Innovative Banking' with emphasis on assisting the groups belonging to the weaker and downtrodden sections of the society by providing avenues for improvement of their economic condition. The CSR is now one of the activities through which the Bank plays the role of a responsible corporate citizen and discharges its social responsibility towards the community. The CSR at SBI aims to integrate economic, environmental, and social objectives to implement national priorities for social development.

CSR activities are undertaken by the Bank directly and also through SBI Foundation. In order to smoothly carry out large CSR projects/programmes which require substantial funding & investment of time, SBI Foundation was established as a section 8 Company under Companies Act, 2013.

The Bank's Corporate Social Responsibility Committee (CSRC) comprising of two Managing Directors of the Bank and four Independent Directors, ensures a transparent monitoring mechanism for the implementation of CSR projects/ programmes/ activities undertaken by the Bank. The CSRC sets the direction for the activities of the Bank

as per the CSR policy and reviews the progress at quarterly intervals.

The Bank is dedicated to enhancing the well-being of the communities by actively engaging with local communities and regularly holding community meetings to understand their needs, ensuring meaningful support. The focus areas of the Bank's CSR activities include Education, Healthcare, Community Development, Disaster Management, Environment and Welfare of Persons with Disabilities.

## **CSR Highlights**

- Total No of activities undertaken 1408
- States Covered Pan India
- Total No of Villages Covered 20,000 plus
- No of People Benefitted 65 Lakh plus

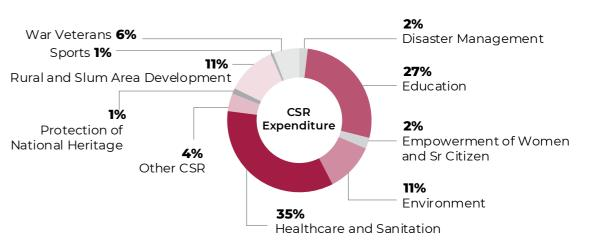


₹ 610.77 Cr CSR sector-wise spent



65 lakh +
CSR Beneficiaries (excluding SBI
Foundation projects)





#### Sector wise spending on CSR activities by the Bank

As part of strategic planning and implementation of CSR activities for wide coverage of underprivileged people, below mentioned pan India CSR activities have been undertaken during the FY 2024-25:

Sr. No	Activity	,	No. of Institutions	No. of Institutions Covered		re (₹ Cr)
1.	Upgrade Primary Schools Infrastructure		538	538		
2.	Upgrading Old-ag Women shelter ho		138		2.80	
3.	Upgrading Orphar Special Schools	nages/	139		3.17	
4.	Upgrading Anganwadi Centres 586		586		5.91	
5.	Upgrading Primar Centers Infrastruct		220		5.00	
Tota	al		1621		39.77	
6.	Beti Bachao Beti	Padhao Initi	iatives			
	Girls Toilets Constr	uction	Installation of Sanitary Pad Incinerators		Cycles Distribution to gi students	
	of Institutions ered	184	No of Institutions Covered	1707	No of Institutions Covered	293
	of Toilets structed	250	No of Incinerators installed	2285	No of Cycles Distributed	4370
CSR	Expenditure	₹ 3.95 Cr	CSR Expenditure	₹ 3.35 Cr	CSR Expenditure	₹ 3.12 Cr

The Bank ensured coverage of all aspirational districts, with minimum three (3) activities implemented in each aspirational district.

No. of Aspirational Districts	No. of CSR activities in these	CSR expenditure
covered	Districts	
94	339	₹16.50 Cr

#### **Activities under Green Environment and Sustainability initiatives**

Installation of Solar Power Streetlights and plantation of more than 16 lakhs trees across the country

Waste segregation and management systems

02

**03** Installation of Plastic Paver Block Manufacturing Machines

Support for purchase of mobile green library and installation of solar power systems



**05** Setting up of rainwater harvesting systems and digging up of ponds

Distribution of Jute bags and organising plastic-free environment awareness



07 Setting up of Green Hi tech Computer Lab in schools/collages

## Strategic CSR alliances & partnerships

#### **Details of Initiative** Theme

## **Support for PwDs**









- The Bank has tied up with Artificial Limbs Manufacturing Corporation of India (ALIMCO) for an amount of ₹ 10 Cr (Rupees Ten Crore Only) under CSR and distributed Assistive Devices to approximately 9000 Divyangjan at 20 locations across the Country.
- Various appliances such as wheelchairs, hearing aids, walking sticks, artificial limbs etc. are donated to Persons with Disabilities. 3rd December 2024 being "International Day of Persons with Disabilities" was observed at various Offices of bank by distributing assistive aids to needy persons.
- Shri C S Setty, Chairman of the Bank distributed wheels chairs and other assistive devices to PwDs at an event organised at Corporate Center. Mumbai on December 3, 2024.
- ♦ An amount of ₹ 55 lakhs has been spent by the Bank for setting up of Mitti Cafe at the Gujarat High Court campus. Mitti Café is an NGO committed to the cause of employment and livelihoods for people with special needs. Café set up by the NGO is completely run by the Persons with Disabilities.

#### **Details of Initiative**

#### **War Veterans**

FY 2024-25

Theme



₹ 12.03 Cr spent

82,550 beneficiaries



♦ An amount of ₹ 10 Crore (Rupees Ten Crore only) was contributed by the Bank to Armed Forces Flag Day Fund for supporting dependent children of Armed Forces Veterans in pursuing their studies. Since FY 2020-21, the Bank has been continuously supporting Armed Forces Flag Day Fund. An amount of ₹ 40 Cr (Rupees Forty Crore only) has already been provided to the Fund in the last 5 (five) years.

Provided support to Sainik Kalyan Nideshalaya, Patna for donation cum felicitation program on the eve of Veterans Day celebration at Danapur Cantt. Patna.

#### **Theme**

#### **Rural and Slum Area** Development

₹ **22.9** Cr spent

3,88,100 beneficiaries





#### **Details of Initiative**

Rural Self Employment Training Institutes (RSETIS) are established and managed by different banks with the common goal of identifying, training, motivating, and facilitating unemployed youths to take up selfemployment. This model has proven effective in creating sustainable livelihoods through self-employment.

The Bank manages 153 RSETIs across 26 states and 3 union territories out of a total of 596 RSETIs sponsored by all Scheduled Commercial Banks in the country. CSR expenditure of ₹ 21.34 Cr (Rupees Twenty-One Crore and Thirty-Four Lakhs Only) has been spent on the Banks sponsored RSETIs during the FY 2024-25 to enable them to complete the construction and to procure other essential requirements.

#### Theme

#### Education



₹ 55.38 Cr spent

23.48 Lakhs beneficiaries





## **Details of Initiative**

Digital classrooms are set-up in 46 Government Schools across 7 (Seven) districts in the State of Odisha. For this initiative, Bank has tied up with the Education Department of Govt. of Odisha.

Government Schools across the State of Rajasthan. For this activity, Bank has tied up with Rajasthan Council for School Education (RCSE).

Bank has supported for setting up Green Hi tech Computer Lab (AI & Future Ready) at IIIT Bhopal in association with Shri Sanskriti Education and Social Society Samiti.

Supported infrastructure development at Social Welfare Schools, Nagarkurnool, Telangana. The activities included construction of Girls Toilets, Installation of Water Purifier machines etc.

Supported procurement of Mobile Green Library and Installation of Solar Power System at Eklavya Foundation, Jamnalal Bajaj Parisar, Jatkhedi, Bhopal, Madhya Pradesh.

Distribution of Laptops has been undertaken at Jaipur and Bhopal Centers to underprivileged & meritorious SC/ST students. 300 plus students benefitted from the laptops distributed by bank.

Bank supported Ekalavya Grameen Vikas Foundation, Vikarabad, Telangana with pick-up vehicle, setting up of science lab, digital library, books etc.

## Healthcare & Sanitation

Theme



₹ 70.79 Cr. spent

**25.87 lakhs** beneficiaries





#### **Details of Initiative**

- During the FY 2022-23, the Bank has tied-up with IISC, Bengaluru in support for the multi-speciality hospital coming up at IISC campus. The Bank has contributed an amount of ₹24 Crore for construction and setting up of Orthopaedic wing in the hospital. During the current FY 2024-25, bank has provided additional support with an amount of ₹3.90 Cr for procurement and setting up of medical instruments at ENT wing of the hospital.
- The Bank has tied up with Vishwanath Cancer Care Foundation for upgrading the Primary Health Center located at Khanu, Ratnagiri District, Maharashtra. The purpose of upgrading is to make PHC Khanu fully functional with Mother and Childcare unit with Labour room and also to set up fully functional 10 beds ward including Paediatric care (Vaccination). An amount of ₹ 2.72 Crore had been spent on this project.
- The Bank has upgraded 220 Primary Health Centers across the Country by spending an amount of ₹ 5.00 Cr for procurement of medical equipments, necessary infrastructure etc.
- Medical equipments worth ₹ 1.16 Cr were provided by bank to Sri Venkateswara Institute of Cancer Care & Advanced Research (SVICCAR), Tirupati, Andhra Pradesh. The institute was established under the aegis of Tata Cancer Care Foundation, for early detection and prevention of cancer.
- In association with Health Department, Government of Kerala, the Bank has undertaken Breast Cancer Screening & Treatment programme for the underprivileged women.
- As part of contributing towards a clean and hygienic society, bank has procured electric vehicles for garbage clearance, operated through Greater Hyderabad Municipal Corporation, Hyderabad.
- The Bank has provided 3-D Scanning Medical Equipment and Open-Gym infrastructure to National Institute of Locomotor Disabilities, Bidhannagar, West Bengal.
- The Bank has provided support for scaling up infrastructural facilities at Homi Bhabha Cancer Hospital and Research Centre, Muzaffarpur, Bihar.
- The Bank has supported procurement of Water Ambulance to improve healthcare access for Community in District Alirajpur in Madhya Pradesh (Villages situated on the banks of Sardar Sarovar Dam Project). The initiative is carried out in tie-up with Vasudha Vikas Sansthan, Dhar, Madhya Pradesh.
- As part of providing affordable cancer care treatment, the Bank has spent an amount of ₹ 60 Lakhs for treatment of cancer among underprivileged people. This initiative is undertaken with tie-up from Cancer Patient Aid Association, Mumbai.
- © CSR expenditure of ₹ 50 Lakhs has been utilized by bank on Girls Immunisation Project against Cervical Cancer in association with Rotary Club of Coimbatore Metropolis Trust, Coimbatore, Tamil Nadu.

#### Theme Details of Initiative

#### Environment



₹ 22.44 Cr. spent

6.38 lakhs beneficiaries



Theme





primary focus of bank for creating a greener and sustainable environment for future generations. Towards this, bank has tied-up with Isha Outreach for plantation of 9 Lakh trees across the Cauvery basin in the States of Tamil Nadu and Karnataka. This initiative of bank has helped farmers in not only generating additional income but also helped in maintaining environment ecological balance.

Ontributing to the Green Environment has always been the

- Integrated Waste Segregation & Management Centre has been set up by the Bank at Kochi in tie-up with Naval Base Kochi – INS Vendurithy.
- ♦ CSR expenditure of ₹ 50 lakhs has been utilized on this project
- The Bank has arranged for installation of 250 Solar power streetlights at Devraha Baba Ghat on the banks of Yamuna River, Vrindavan in tie-up with Mathura Vrindavan Development Authority (MVDA).

#### Details of Initiative

#### **Disaster Management**



₹ 3.82 Cr. spent

**1.64 lakhs** beneficiaries







- As part of providing relief material for people affected by landslide at Wayanad, Kerala, bank has provided CSR fund of ₹ 1.00 Cr to Kerala State Disaster Management Authority. In addition, an amount of ₹ 39.00 Lakhs has also been spent on providing immediate relief arrangements in the form of medicines, groceries, clothes, food etc. to the affected people.
- An amount of ₹ 25.00 lakhs has been provided by bank to State Disaster Management Authority, Tripura for providing relief and rehabilitation to people affected by floods during the month of August 2024.
- As part of disaster management at Maha Kumbh Mela, Prayagraj, the Bank has provided Track suits, Life Jackets, Robotic Rescue Buoy, Refrurbishment of 100 old barriers, one Jetty/ Modern Boat etc.

#### Theme

#### Protection of National Heritage and Culture



₹ 2.50 Cr. spent



- **56,350** beneficiaries
- ◆ CSR fund of ₹ 97.76 Lakh has been spent by bank on Technological and Infrastructural Upgradation of Dhrupad Sansthan for the preservation and propagation of ancient Indian classical Dhrupad music. The initiative is undertaken in association with Dhrupad Sansthan, Bhopal, Madhya Pradesh.

Details of Initiative

- The Bank has provided support for celebration of Sankranti Sambaralu Harvest Festival from 11.01.2025 to 14.01.2025 at Visakhapatnam organised by M/s Development Innovations Trust.
- The Bank has provided support for Music, Dance and Drama festival – Sabhas at Chennai, as part of Panch Pran Goals of GOI Safeguarding the Musicians from old Gharana Tradition of Hindustani Music and promote and safeguard these Gharana Traditions".



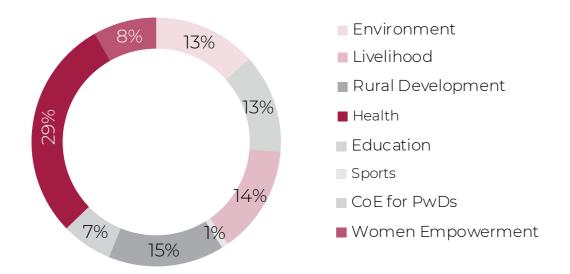
#### **SBI** Foundation

CSR activities are undertaken by the Bank directly and through SBI Foundation. The foundation was established in 2015 under Section 8 of the Companies Act, 2013 and serves as the Corporate Social Responsibility (CSR) arm of the Bank. The foundation has been envisioned to undertake innovative and socially oriented programmes directly through strategic alliances and in collaboration with third parties. The foundation remains committed to "Service Beyond Banking"

tradition by improving socio-economic well-being of the society and develop an inclusive paradigm to serve all without any discrimination.

Currently, SBI Foundation leads eight flagship programs spanning diverse thematic areas. These programs are aligned with the United Nations Sustainable Development Goals (SDGs) and have a pan-India footprint. The details are as follows:

#### Total CSR Expenditure (%) under SBI Foundation Flagship Programs



CSR Expenditure (%) of SBI Foundation projects

#### **Key projects Sanction during FY 2024-25**

#### **Environment**

FY 2024-25

CONSERW: Conservation through Sustainable Engagement, Restoration, and Wildlife Protection

No. of Projects Sanctioned	Sanctioned Amount (₹ Cr.)	Sustainable Development Goals Covered					
18	65.1	3 GOOD HEALTH AND WELL-BEING	4 QUALITY EDUCATION	5 GENDER EQUALITY	7 AFFORDABLE AND CLEAN ENERGY	8 DECENT WORK AND ECONOMIC GROWTH	9 NOUSTRY INNOVATION AND INFRASTRUCTURE
		11 SUSTAINABLE CITIES AND COMMUNITIES	12 RESPONSIBLE CONSUMPTION AND PRODUCTION	13 CLIMATE ACTION	14 LIFE BELOW WATER	15 LIFE ON LAND	17 PARTHERSHIPS FOR THE GOALS

#### Program: Waste No More - Post Consumer Textile Waste Management

**Project Waste No More** - Post Consumer Textile Waste Management, implemented in collaboration with Tisser Artisan Trust in Navi Mumbai Municipal Corporation, aims to promote circularity in the textile value chain by preventing textile waste from entering landfills and generate livelihoods by managing post-consumer textile waste in the Navi Mumbai Municipal area

The project is being implemented in partnership with the Textile Committee of India, Government of India and Navi Mumbai Municipal Corporation. 11,000 families living in the housing societies of the Navi Mumbai area will be reached out to and 1,500 people from lower socio-economic background and members of the waste picking community will be provided with livelihood opportunity.

#### **Project Action for Climate Correction**

Project Action for Climate Correction, implemented in partnership with Energy Swaraj Foundation across India, aims to build capacity of 40,000 people for reduction of electricity consumption, and CO2 levels in the atmosphere through energy literacy training, reducing electricity consumption, and promoting energy; to set up 20 solar rooms including solar panel, lead-acid battery, DC ceiling fan, two LED tube-lights, etc.; to create awareness through 20 climate clock and to disseminate 400 solar study lamps.

#### Project ARANYA

Project ARANYA: "Tree Plantation and Integrated Watershed Management, implemented by Heartfulness Institute, in Shivgarh region, Ratlam District, Madhya Pradesh, aims to restore and conserve the degraded ecosystem by planting 1,00,000 native saplings; to implement an integrated watershed management solution consisting of 50 soak pits, 1,000 contour trenches, 2 ponds and 16 earthen check dams over 125 Hectare of land.

#### Project: Saving Wildlife Habitats

Project Saving Wildlife Habitats of MM Hills (Male Mahadeshwara Hills) and Cauvery Wildlife Sanctuaries in Chamarajanagar district of Karnataka, implemented in partnership with Holematthi Nature Foundation (HNF), aims to introduce environmental education and conservation awareness to communities living near forests and frontline staff from the forest department through a Nature Interpretation Center and support 400 economically and socially underprivileged families with water heater to reduce their dependency on forests.

176

#### Project West Bengal Disaster Relief initiative

Project West Bengal Disaster Relief initiative, in partnership with Sabuj Sangha, addressed the urgent needs of cyclone-affected communities in South 24 Parganas, West Bengal. The project provided essential relief through the distribution of 1,000 hygiene kits and shelter materials, organized 20 medical camps benefiting 1,668 individuals, and supported 1,000 families with tarpaulins and ropes to rebuild their homes. Six awareness campaigns reached 359 people, promoting health, safety, and resilience.

#### Project SBIF CONSERW: Waste No More

Project SBIF CONSERW: Waste No More, implemented across six cities in partnership with reputed NGOs and civic bodies, aims to establish decentralized, end-to-end solid waste management systems in both urban and semi-urban areas. The initiative seeks to foster environmental sustainability, promote circularity in waste practices, and generate dignified livelihood opportunities, especially for waste picker communities and marginalized populations.

#### Project SBIF Aranya

Project SBIF Aranya, implemented in partnership with reputed NGOs and civic bodies, aims to promote ecological restoration through a community-led, holistic approach. The initiative encompasses mangrove restoration, rehabilitation of degraded forest land, grassland conservation, community-led plantations, and the development of urban forests.

#### Education

#### ILM: Integrated Learning Mission

No. of Projects	Sanctioned	Sustainable Development Goals					
Sanctioned	Amount (₹ Cr.)	Covered					
11	62.65	4 QUALITY EDUCATION	5 GENDER EQUALITY	8 DECENT WORK AND ECONOMIC GROWTH	9 NOUSTRY, INNOVATION AND INFRASTRUCTURE	10 REDUCED INEQUALITIES	17 PARTMERSHIPS FOR THE GOALS

#### **Project Reimagining Science Education**

Project Reimagining Science Education to Transform Science Learning for School Students in partnership with Prayoga to transform science learning for approx. 1568 school students of Karnataka through an experiential learning program.

#### **Project Teachers Innovator Program**

Project Teachers Innovator Program, implemented in partnership with CEQUE in Yavatmal District, Maharashtra, aims to enhance student learning in the Kalamb block by supporting teacher-led innovations and improving classroom engagement strategies.

#### **Project Paathshala**

Project Paathshala, implemented in partnership with Young Ignited Minds Foundation in Udaipur district, Rajasthan, focuses on renovating four government schools and upgrading WASH (Water, Sanitation & Hygiene) facilities to create a more conducive learning environment.

#### **Project Holistic Support**

Project Holistic Support to At-Risk Children, implemented in partnership with Salaam Baalak Trust in New Delhi, provides holistic support to 1,600 at-risk children by offering rescue, rehabilitation, and learning interventions to improve their overall well-being.

#### Asha Scholarship Program

Project Asha Scholarship Program 2024-25 (Phase 3), self-implemented by SBI Foundation with Buddy4Study India Foundation as the technical management partner, is a pan-India initiative that provides financial support to 10,000 meritorious students from low-income households to help them pursue higher education.

#### **Project STEM Education Programme**

Project STEM Education Programme, implemented in partnership with That's Eco Foundation (with Connecting the Dots as Knowledge Partner) in Kolar, Bangalore Rural, and Bijapur districts of Karnataka, aims to enhance science and mathematics learning outcomes for students in government high schools in backward districts of Karnataka

#### **Urban Education Programme**

Project Urban Education Programme, implemented in partnership with Shiksha in Gurugram, Haryana, provides free, quality education to underprivileged children while upskilling community teachers in the slum areas of Gurugram.

#### Project SBI Foundation: Brain and Mind Museum

Project SBI Foundation: Brain and Mind Museum, implemented in partnership with the National Institute of Mental Health and Neuro Sciences (NIMHANS), aims to construct and develop a Brain and Mind Museum at the NIMHANS campus in Bengaluru. The museum will serve as a national resource to promote awareness, education, and public engagement around mental health and neurosciences.

#### Livelihood

#### LEAP: Livelihood and Entrepreneurship Accelerator Program

No. of Projects Sanctioned	Sanctioned Amount (₹ Cr.)	Sustainable Development Goa Covered				
17	67.81	1 <sup>NO</sup> POVERTY	2 ZERO HUNGER	5 GENDER EQUALITY	7 AFFORDABLE AND CLEAN ENERGY	8 DECENT WORK AND ECONOMIC GROWTH
		9 INDUSTRY, ENDOVATION AND INFRASTRUCTURE	10 REDUCED INEQUALITIES	12 RESPONSIBLE CONSUMPTION AND PRODUCTION	13 CLIMATE ACTION	17 PARTNERSHIPS FOR THE GOALS

178

Project Accelerating Farmers Producer Organizations (FPOs) into Thriving Business Organization implemented in partnership with Mahila Abhivruddhi Society, Andhra Pradesh (APMAS) to transform FPOs into thriving business organizations by enhancing the bargaining power of small producers through aggregation and network effects in Sri Sathya Sai, Annamayya, Nandyal, Anantapur, Kurnool, and Chittoor Districts of Andhra Pradesh.

#### **Project Plastic Waste Upcycling Micro-Enterprise**

Project Plastic Waste Upcycling Micro-Enterprise, implemented in partnership with Conserve in Baramulla, Kashmir, aims to create a micro-enterprise of 30 individuals skilled in plastic waste upcycling. The initiative will upcycle over 1,000 kg of plastic waste while generating an annual income of  $\boxed{3}$  94,333 per beneficiary.

#### **Project Innovation and Training Centre**

Project Innovation and Training Centre, implemented in partnership with Goa CSR Authority, aims to develop a hub for skilling and training in Goa. The project includes setting up an Innovation and Training Centre at the Directorate of Planning, Statistics and Evaluation, Government of Goa, to support women, youth, and SHGs through entrepreneurship and skill development programs.

#### **Empower rural SHG women entrepreneurs**

Project Ghe Bharari - "Mala Pankh Milale", implemented in partnership with UMED, Maharashtra State Rural Livelihood Mission, aims to empower rural SHG women entrepreneurs in Maharashtra by providing mentorship, financial support, and growth opportunities across 34 rural districts.

#### Project grid integrated storage system

Project Grid Integrated Storage System, implemented in partnership with Centre for Excellence in Energy and Telecommunication (CEET), seeks to develop a flexible, grid-connected battery system capable of storing 250 kWh of energy using Li-ion batteries, expandable to megawatt scale. The project will bridge research and commercialization to enhance India's energy security under the "Make in India" initiative.

#### **Project Incubating Initiative (I-Cube)**

Project Incubating Incubators Initiative (i-Cube), implemented in partnership with IIMB Innovations (NSRCEL), aims to establish and enhance incubation centres in Guwahati (Assam), Agartala (Tripura), Shillong (Meghalaya), and other regions to support 250 entrepreneurs and strengthen localized, world-class capacity-building initiatives.

#### **Project SBI Foundation: Rural Transformation Centre**

Project SBI Foundation: Rural Transformation Centre, implemented in partnership with Jagriti Sewa Sansthan, aims to set up a Rural Transformation Centre in Deoria, Uttar Pradesh. The centre will work on strengthening the rural entrepreneurship ecosystem through incubation services and a hub-and-spoke model, encouraging innovation, employment, and self-reliance among rural youth.

#### Project SBIF LEAP: Start-Up Innovation for Social good

Project SBIF LEAP: Start-Up Innovation for Social Good, implemented in partnership with Indian Institute of Technology, Kanpur through Foundation for Innovation & Research in Science & Technology (FIRST), aims to incubate 30 start-ups working towards social good. The project seeks to support innovative solutions that address social challenges through technology and entrepreneurship.

### Sports (ACE)

No. of Projects	Sanctioned	Sustainable Development Goals					
Sanctioned	Amount (₹ Cr.)	Covered					
2	04.33	3 GOOD HEALTH AND WELL-BEING	4 QUALITY EDUCATION	5 GENDER EQUALITY	10 REDUCED INEQUALITIES	17 PARTINERSHIPS FOR THE GOALS	

#### **Project Boccia Development Grant Program**

Project Boccia Development Grant Program, implemented in collaboration with the Boccia Sports Federation of India, supports promising Boccia athletes who have the potential to compete in the 2026 Asian Para Games, the Los Angeles 2028 Paralympic Games, and the 2026 World Championship, including the Paralympic Games Quota Competition. The program provides athlete grants, equipment, training, and a specialized Boccia technical program to help these athletes reach their full potential.

#### **Project SBIF ACE: Archery Academy**

Project SBIF ACE: Archery Academy, implemented in partnership with Sanjeeva Singh Archery Institute Trust (SSAIT) in Deoria, Uttar Pradesh, aims to establish a state-of-the-art archery academy and provide professional training to 16 selected young archers from rural and underprivileged backgrounds. The project envisions nurturing sporting excellence and creating pathways for participation at national and international levels through high-performance coaching, equipment support, and exposure.

## Rural Development (Gram Seva & Gram Saksham, Youth for India Fellowship)

No. of Projects Sanctioned	Sanctioned Amount (₹ Cr.)	Sustainable Development Goals Covered					
30	73.15	1 NO POVERTY	2 ZERO HUNGER	3 GOOD HEALTH AND WELL-BEING	4 QUALITY EDUCATION	5 GENDER EQUALITY	6 CLEAN WATER AND SANITATION
		7 AFFORDABLE AND CLEAN ENERGY	8 DECENT WORK AND ECONOMIC GROWTH	13 CLIMATE	14 LIFE BELOW WATER	15 LIFE ON LAND	17 PARTNERSHIPS FOR THE GOALS

#### Project SBI Gram Seva

Project SBI Gram Seva: implemented by Arpan Seva Sansthan in Udaipurwati Block of Jhunjhunu District, Rajasthan for integrated village development through strategic interventions in multiple themes like Education, Health, Sanitation & Hygiene, Agriculture & Allied Activities, Youth & Women Empowerment, Infrastructure and Natural Resource Management, benefitting over 2000 families.

#### **Project SBI Gram Saksham**

Project SBI Gram Saksham: implemented by Shri Chaitanya Health and Care Trust, in Vikramgad Block, Palghar District, Maharashtra. The key initiative under the project 'SBI Bhagirath' aims to improve access to irrigation by watershed development activities - construction of 30 common ponds, 300 irrigation wells and supporting farmers with irrigation equipment, benefitting over 1000 families.

180

#### Project 'Krishi Sitaare - Future Agriculture Leaders of India'

Project 'Krishi Sitaare - Future Agriculture Leaders of India' Implemented by Association for Future Agriculture Leaders of India (FALI) in Maval Block, Pune District, Maharashtra. It aims to foster agricultural literacy, skills, & innovation amongst students through school-based agricultural education in five schools benefitting over 400 students to nurture and empower the students for becoming leaders in modern agriculture sector.

#### **Project SBI Gram Saksham (under Project 'Shalihotra Express')**

Project SBI Gram Saksham: implemented by BAIF Institute of Sustainable Livelihoods Development, in Achampet Block, Nagarkurnool District, Telangana. The key initiative under the project 'Shalihotra Express' aims to provide the latest veterinary services to livestock farmers and create supplementary income through livestock rearing activities, directly benefiting over 500 families.

#### **SBI Youth for India Fellowship**

SBI Youth for India Fellowship is designed to provide a platform for young professionals to engage with rural communities and drive sustainable development through grassroots interventions. The fellowship enables participants to work on projects spanning various thematic areas such as education, health, environment, women empowerment, and rural livelihoods in collaboration with partner NGOs.

#### **Empowerment of PwD (CoE: Centre of Excellence for PwDs)**



#### **Project CARE: Early Intervention Centre**

Project CARE: Early Intervention Centre, implemented in partnership with Manonandana Trust, this project establishes an Early Intervention Centre to provide early detection, screening, and intervention services such as physiotherapy, occupational therapy, and early intervention to 1,000 newborns and young children with intellectual and physical disabilities in Bangalore.

#### **Project Child Development Centre**

Project Child Development Centre, implemented in collaboration with UMMEED CDC, this project provides clinical support and assessments to 100 children with or at risk of developmental disabilities in Lower Parel, Mumbai. The initiative offers family-centered care, including assessments, therapy sessions, group activities, and support from the social work team, benefiting both the children and 300 family members.

#### Project Samagra Shiksha in collaboration with SPARC - India

Project Samagra Shiksha, implemented in collaboration with SPARC – India, this project provides inclusive education and rehabilitation support to 125 children with disabilities and makes five government schools accessible in Lucknow. 80 children are enrolled in Jyoti Kiran School, and the remaining 45 children are enrolled in government schools identified by SPARC – India.

#### **Project Sensitization & Awareness Program**

Project Sensitization & Awareness Program, implemented by ACE Social Foundation, this program sets up a 'Dialogue in the Dark Centre' in Mumbai to sensitise 1,200 visitors through experiential activities such as crossing a road, drinking coffee, playing cricket, and using a computer without a display screen. These activities simulate visual impairment, promoting empathy and understanding of PwDs' abilities.

#### Project Samagra Shiksha: Action for Inclusive Education

Project Samagra Shiksha: Action for Inclusive Education, implemented in collaboration with Pratham Mumbai Education Initiative, this program provides quality education to 250 children with disabilities in Nashik, Maharashtra. The project also trains 250 Anganwadi workers and 100 teachers while conducting outreach activities and raising awareness on inclusive education.

#### **Project Samarthya**

Project Samarthya, implemented in collaboration with Shree Bhagwan Mahaveer Viklang Sahayata Samiti, this project provides assistive aids and devices to 8,370 persons with disabilities, enhancing their accessibility and independence. BMVSS follows a structured model for distributing artificial aids and appliances to PwDs through camps and main center.

#### **Project Swavlamban**

Project Swavlamban, implemented in collaboration with Dr. Reddy's Foundation, this project trains 1,400 Persons with Disabilities (PwDs) in employability skills across five training centers It aims to secure job placements for at least 980 trained beneficiaries and provides hostel facilities for 30% of rural youth to support their transition to employment.

#### Project SBIF CoE: Samagra Shiksha

Project SBIF CoE: Samagra Shiksha – Educational and Therapeutic Interventions for Children with Disabilities, implemented in partnership with CBM India Trust, Bangalore, aims to support 200 children with cross-disabilities, including cerebral palsy, intellectual disabilities, and physical disabilities in Narmadapuram and Babai blocks of Madhya Pradesh. The project focuses on providing holistic educational and therapeutic interventions to improve the quality of life and inclusion of children with disabilities.

# Project Samagra Shiksha: Making STEM Education Accessible for Children with Visual Impairment

Project Samagra Shiksha: Making STEM Education Accessible for Children with Visual Impairment, implemented in collaboration with Vision Empower, this project makes STEM education accessible to 1,000 students with visual impairments across 20 districts in Odisha. It trains 200 teachers in inclusive STEM education, ensuring State Board textbooks for grades 3-10 are accessible in Odia, and establishes five accessible science labs in special schools.

## Project Samarthya: Providing Assistive Devices, Orthotics, and Prosthetics to People with Disabilities

Project Samarthya: Providing Assistive Devices, Orthotics, and Prosthetics to People with Disabilities, implemented in partnership with Voluntary Medicare Society (VMS), aims to provide 3,350 assistive devices, orthotics, and prosthetics to persons with disabilities in Srinagar District, Jammu & Kashmir. The project is designed to enhance mobility, independence, and overall well-being of beneficiaries through access to customized assistive technology.

#### Project SBIF CoE: Samarthya, implemented in partnership with Save The Children India

Project SBIF CoE: Samarthya, implemented in partnership with Save The Children India, aims to set up a comprehensive Early Intervention Centre in Pune and distribute 1,250 hearing aids. The project focuses on early diagnosis and intervention to mitigate developmental delays and improve the auditory health of children at risk.

#### **Project Construction of 52 Bedded Dormitory**

Project Construction of 52 Bedded Dormitory – A Special Home for Specially Abled in Badlapur, implemented in partnership with Association of Parents of Mentally Retarded Children, aims to build a 52-bedded special residential facility for individuals with disabilities in Badlapur, Thane District, Maharashtra. The project seeks to provide a safe and inclusive living space, offering long-term residential care and support.

### Healthcare (Jivanam)



#### **Project Swasth Mahila, Swasth Goa**

Project Swasth Mahila, Swasth Goa in collaboration with YouWeCan aims to provide a technology intervention in the form of iBreast Exam Devices, training and capacity building support to the government of Goa to screen 1,05,000 women for Breast cancer in North Goa and South Goa district of Goa.

#### Project SBI Sanjeevani - Clinic on Wheels

Project SBI Sanjeevani: Clinic on Wheels aims to provide primary healthcare services to the unserved and underserved sections of society. Mobile Medical Unit provides primary health care services at the doorstep of villagers which is a vital tool to help the poor communities residing in remote terrains to improve their health conditions and overall wellbeing.

#### **Project Sparsh Hospice**

Project Sparsh Hospice in collaboration with Rotary Club of Banjara Hills Charitable Trust aims to strengthen homecare based palliative care program in different regions of Hyderabad to provide free home – based palliative care services to 1700 terminally ill cancer patients from socioeconomically vulnerable families in Hyderabad, Telangana.

#### **Project Upgradation of Hospital by Supporting Medical Equipment**

Project Upgradation of the Hospital by Supporting Medical Equipment in collaboration with Ramkrishna Ashrama Mission aims to enhance healthcare facilities at Ramakrishna Mission Hospital, Sohra, in East Khasi Hills, Meghalaya. The initiative includes increasing hospital capacity from 10 to 30 beds, procuring medical and kitchen equipment, and acquiring a patient transport vehicle. This upgrade will improve healthcare access for 21,000 people in the region, addressing the shortage of quality medical services.

#### **Project SBIF Jivanam Eye Care**

Conducting Cataract Surgeries in Nagpur District of Maharashtra in partnership with Madhav Netralaya Eye Institute and Research Centre aims to conduct 1,800 cataract surgeries in the Nagpur district of Maharashtra.

#### **Project SBIF Mauli Seva**

Project SBIF Mauli Seva in partnership with Mauli Seva Pratishthan aims to roviding emergency medical facilities to 600 women on the street situation, livelihood support to 50 women beneficiaries through bakery and dairy unit and education support to 12 children in Ahmednagar district, Maharashtra.


#### **Project TB Mukt Gujarat**

Project TB Mukt Gujarat in partnership with RK HIV AIDS Research & Care Centre aims for screening, testing, and treatment adherence of 80,000 TB patients in Ahmedabad and Panchamahal districts of Gujarat.

#### Project SBIF Jivanam

Project SBIF Jivanam: TB Mukt Initiative, implemented in partnership with Bhavishya Bharat in Nagar Kurnool district of Telangana, aims to enable TB-free communities through community-level screening, testing, treatment support, and nutrition supplementation for TB patients. The project focuses on improving health-seeking behavior and providing integrated care, particularly for vulnerable and marginalized populations in the region.

#### Women Empowerment (Sashakti)





Provision of Legal Awareness and Legal Assistance to Underprivileged Women and Victims of Sexual and Gender-based Violence in Urban Slums of New Delhi in partnership with Ara Trust.

Empowering 200 Women, Survivors of Violence at Kshamata Transformation Centre through a holistic rehabilitation and reintegration program in partnership with Kshamta in Thane, Maharashtra.

Implemented in partnership with Yugrishi Shriram Sharma Acharya Charitable Trust (YSSACT), aims to construct a Girl's Hostel Complex in Saran District, Bihar. The project intends to provide safe and supportive residential facilities for rural girls pursuing education, thereby promoting gender equity and access to learning opportunities.

Providing Psychosocial Counselling and Addressing Violence Against Women, implemented by Saraswati Educational Society in village settlements and underserved areas of East Delhi, aims to support women affected by violence by offering psychosocial counselling, legal awareness, and community sensitization.

Enhancing Livelihood of Tribal & Rural Women, implemented in partnership with National Institute of Women Child & Youth Development (NIWCYD) in 60 villages of Karanjiya block, Dindori district, Madhya Pradesh, aims to empower 3,000 tribal and rural women by promoting sustainable livelihoods through Non-Timber Forest Products (NTFP) and agro-processing.


#### Project SBIF Muskaan: Ensuring Quality Childcare for Marginalized Children

Ensuring Quality Childcare for Marginalized Children, implemented in collaboration with Mobile Creches for Working Mother's Children, aims to facilitate early childhood development of 160 children (6 months to 5 years) through the establishment of 4 creches at construction sites and in urban slums—2 in Delhi NCR and 2 in Bengaluru.

Establishment of Early Childhood Care Centres (ECCCs), implemented by SEED (Society for Socio Economic & Ecological Development) in the ecologically vulnerable regions of Ghoramara and Sagar Islands in the Sundarbans, West Bengal, aims to provide foundational early childhood care and education services to 100 children (0-6 years). Through the setup of 2 ECCCs, the project will offer a safe, stimulating environment for children, enabling cognitive, emotional, and physical development.

## **SBI Foundation – Impact Assessment**

In alignment with the Ministry of Corporate Affairs' CSR guidelines, SBI Foundation undertook impact assessments for three CSR projects exceeding ₹1 crore . A total of 16 projects were considered for Impact Assessment out of which 13 are under process. Thematic Areas covered include Health, Education, Rural Development, Diversity and Inclusion, Sports, Livelihood and Entrepreneurship. These assessments were conducted by independent reputed third-party agencies to ensure objectivity and transparency



# **Business Responsibility & Sustainability Reporting**

## **SECTION A: GENERAL DISCLOSURES**

#### I. Details of the listed entity

S.No.	Particulars	Disclosure
1	Corporate Identity Number (CIN) of the Listed Entity	Not Applicable
2	Name of the Listed Entity	State Bank of India ("SBI/the Bank/Bank")
3	Year of incorporation	1955
4	Registered office address	State Bank of India, State Bank Bhavan, Corporate Centre, Madame Cama Road, Nariman Point, Mumbai, Maharashtra - 400021, India
5	Corporate address	State Bank of India, State Bank Bhavan, Corporate Centre, Madame Cama Road, Nariman Point, Mumbai, Maharashtra - 400021, India
6	E-mail	investor.complaints@sbi.co.in.
7	Telephone	022-22740840
8	Website	https://bank.sbi and sbi.co.in https://sbi.co.in/
9	Financial year for which reporting is being done	FY 2024-25
10	Name of the Stock Exchange(s) where shares are listed	National Stock Exchange of India Limited, Mumbai
		BSE Limited, Mumbai
11	Paid-up Capital	₹ 892.46 crore
12	Name and contact details (telephone,	Ms. Shalini Srivastava
	email address) of the person who may be contacted in case of any queries on	Dy. General Manager (Sustainability)
	the BRSR report	Phone Number: 022-69940105
		Email id: dgm2.esgcfu@sbi.co.in
13	Reporting boundary - Are the disclosures under this report made on a standalone basis (i.e., only for the entity) or on a consolidated basis (i.e. for the entity and all the entities which form a part of its consolidated financial statements, taken together).	Standalone-Basis Reporting (excluding foreign branches)
14	Name of assurance provider	Rama K Gupta & Co.
		(Bank's Statutory Central Auditor)
15	Type of assurance obtained	Reasonable Assurance of BRSR Core KPIs as per SEBI guidelines

#### II. Products/services

#### 16. Details of business activities (accounting for 90% of the turnover):

S. No.	Description of Main Activity	Description of Business Activity	% of Turnover of the entity
1	Treasury	Treasury segment includes investment portfolio, asset-liability management, foreign exchange operations and derivative contracts. The revenue of the treasury segment primarily consists of fees and gains or losses from trading operations and interest income on the investment portfolio.	25.80
2	Corporate/ Wholesale Banking	Corporate / Wholesale Banking segment comprises lending activities of Corporate Accounts Group, Commercial Clients Group and Stressed Assets Resolution Group. These include providing loans and transaction services to corporate and institutional clients.	27.96
3	Retail Banking	Retail Banking segment comprises of retail branches, which primarily includes personal banking activities. This segment also includes agency business and ATMs.	45.90

#### 17. Products/Services sold by the entity (accounting for 90% of the entity's Turnover):

S. No.	Product/Service	NIC Code	% of total Turnover contributed
1	Treasury, Corporate/Wholesale Banking and Retail Banking. Mostly all the products and services are offered under these categories.	64191	100%

#### **III. Operations**

#### 18. Number of locations where plants and/or operations/offices of the entity are situated:

Location	Number of plants	Number of offices	Total
National	Not Applicable	2,737 offices 22,937 branches 63,791 ATMs/ADWMs	25,674 branches & offices
International	Not Applicable	244*	244

<sup>\*</sup>Note: Includes Branches/Sub-offices/Other offices, foreign subsidiaries, Representative offices and JVs/Associates/ Managed exchange Cos / Investments

#### 19. Markets served by the entity:

a. Number of locations

Locations	Number		
National (No. of States)	28 States and 8 Union Territories		
International (No. of Countries)	29 countries		

- b. What is the contribution of exports as a percentage of the total turnover of the entity?
  - Not applicable
- c. A brief on types of customers

SBI is India's largest banking and financial services organization serving over 52 Crore+ customers, with customer centric approach. Bank's customer base spans across multiple segments as described below:

Key Customers	Details of Customer Segments served
Corporate Customers	The customer segments include large businesses & corporations, government & public sector entries, publicly listed companies, MNCs, large private enterprises availing loans, treasury services, syndicated loans, trade finance, investment banking and foreign exchange.
Retail Customers	The Bank's retail segment consists of individuals, salaried professionals, agriculturists, self-help groups, NRIs, oversees clients, pensioners and high net worth individuals who avail loans, deposits other products and services.
Commercial and Rural Banking	This customer segment includes MSMEs, start-ups, commercial agriculture, small and marginal farmers & other businesses in semi urban/rural areas.

#### **IV. Employees**

#### 20. Details as at the end of Financial Year:

a. Employees and workers (including differently abled):

C No.	Particulars (A)	Total	Male	<del>)</del>	Female	
S. No.		(A)	No. (B)	% (B / A)	No. (C)	% (C / A)
		EM	PLOYEES			
1.	Permanent (D)	2,33,078	1,68,176	72.16	64,902	27.84
2.	Other than Permanent (E)	2,695	2,509	93.10	186	6.90
3.	Total employees (D + E)	2,35,773*	1,70,685	72.40	65,088	27.60

S. No.	Particulars (A)	Total	Male	Female		
		(A)	No. (B)	% (B / A)	No. (C)	% (C / A)
		W	ORKERS			
4.	Permanent (F)	-	-	-	-	-
5.	Other than Permanent (G)	-	-	-	-	-
6.	Total workers (F + G)	-	-	-	-	-

<sup>\*</sup> Domestic operations

Note: Other than permanent employees are contractual employees. Bank does not employ any workers.

#### b. Differently abled Employees and workers:

	Particulars	Total	Male	9	Female	
S. No.		(A)	No. (B)	% (B / A)	No. (C)	% (C / A)
		DIFFERENTLY A	BLED EMPLO	YEES		
1.	Permanent (D)	5,806	4,525	77.94	1,281	22.06
2.	Other than Permanent (E)	25	25	100.00	0	0
3.	Total differently abled employees (D + E)	5,831	4,550	78.04	1,281	21.96
		DIFFERENTLY A	ABLED WORK	(ERS		
4.	Permanent (F)	-	-	-	-	-
5.	Other than permanent (G)	-	-	-	-	-
6.	Total differently abled workers (F + G)	-	-	-	-	-

#### 21. Participation/Inclusion/Representation of women

	T-+-1/A)	No. and percentage of Females			
	Total (A)	No. (B)	% (B / A)		
Board of Directors*	12	1	8.33		
Key Management Personnel <sup>#</sup>	27	3	11.11		

<sup>\*</sup> Includes Shareholder Board Members & Nominated Board Members of GOI # Includes Chairman, MDs and all DMDs

## 22. Turnover rate for permanent employees and workers

(Disclose trends for the past 3 years)

		FY 2025			FY 2024			FY 2023	
S. No.	Male	Female	Total	Male	Female	Total	Male	Female	Total
Permanent Employees	4.93%	3.37%	4.50%	4.27%	3.54%	4.07%	5.31%	3.13%	4.72%
Permanent Workers	NA	NA	NA	NA	NA	NA	NA	NA	NA

## V. Holding, Subsidiary and Associate Companies (including joint ventures)

## 23. (a) Names of holding / subsidiary / associate companies / joint ventures

S. No.	Name of the holding/ subsidiary/ associate companies/ joint ventures (A)	Indicate whether holding/ Subsidiary/ Associate/ Joint Venture	% of shares held by listed entity	Does the entity indicated at column A, participate in the Business Responsibility initiatives of the listed entity? (Yes/No)
1	SBI Life Insurance Company Limited (Listed)	Subsidiary	55.38	No
2	SBI Cards & Payment Services Limited (Listed)	Subsidiary	68.60	No
3	SBI General Insurance Company Limited	Subsidiary	68.99	No
4	SBI Funds Management Limited (SBIFML)	Subsidiary	61.98	No
5	SBI Funds Management (International) Private Limited	Wholly owned subsidiary of SBI Funds Management Limited	0	No
6	SBI Mutual Fund Trustee Company Private Limited	Subsidiary	100	No
7	SBI Capital Markets Ltd. (SBICAPs)	Subsidiary	100	No
7.1	SBICAP Securities Limited (SSL)	Wholly owned non	0	No
7.2	SBICAP Trustee Company Limited (STCL)	banking subsidiary of SBI Capital Markets Ltd.		
8	SBI Ventures Limited (Formerly SBI CAP Ventures Ltd.)	Subsidiary	100	No
9	SBI Factors Limited (SBI Global Factors Limited)	Subsidiary	100	No
10	SBI-SG Global Securities Services Private Limited	Subsidiary	65	No
11	SBI DFHI Limited	Subsidiary	69.04	No

S. No.	Name of the holding/ subsidiary/ associate companies/ joint ventures (A)	Indicate whether holding/ Subsidiary/ Associate/ Joint Venture	% of shares held by listed entity	Does the entity indicated at column A, participate in the Business Responsibility initiatives of the listed entity? (Yes/No)
12	SBI Pension Funds Private Limited	Subsidiary	80	No
13	SBI Payment Services Private Limited	Subsidiary	74	No
14	SBI Foundation	Subsidiary	99.72	No
15	State Bank Operations Support Services Pvt. Ltd. (SBOSS)	Subsidiary	100	No
16	SBI Infra Management Solutions Private Limited Under voluntary liquidation w.e.f. 04.02.2022	Subsidiary	100	No
17	SBI Funds International (IFSC) Pvt. Ltd	Subsidiary	100	No
18	C-Edge Technologies Limited	Joint Venture	49	No
19	Yes Bank Ltd.	Associate	23.97	No
20	Jio Financial Services Ltd.	Joint Venture	14.96	No
21	Investec Capital Services (India) Pvt. Ltd.	Associate of SBI Capital Markets Ltd	19.70 d owned by SBI Capital Markets Ltd.	No
22	SBI CDMDF Trustee Pvt. Ltd.	Subsidiary	100	No
23	Oman India Joint Investment Fund-Managment Company Pvt. Ltd	Joint Venture	50	No
24	Oman India Joint Investment Fund-Trustee Company Pvt. Ltd	Joint Venture	50	No
25	SBI Macquarie Infrastructure Trustee Pvt. Ltd	Joint Venture	45	No
26	SBI Macquarie Infrastructure Management Pvt. Ltd	Joint Venture	45	No

List is for domestic associates/subsidiaries/JVs. Other than this 14 RRBs are also the associates of SBI

#### VI. CSR Details

### 24.

(i) Whether CSR is applicable as per section 135 of Companies Act, 2013: (Yes/No)	(ii) Turnover (in ₹)	(iii) Net Worth (in ₹)
No	5,24,172.41 in crore	3,89,071 crore

## VII. Transparency and Disclosures Compliances

25. Complaints/Grievances on any of the principles (Principles 1 to 9) under the National Guidelines on Responsible Business Conduct:

		FY	2025			FY 2024	
Stakeholder group from whom complaint is received	Grievance Redressal Mechanism in Place (Yes/No) (If Yes, then provide web-link for grievance redress policy)	Number of complaints filed during the year	Number of complaints pending resolution at close of the year	Remarks	Number of complaints filed during the year	Number of complaints pending resolution at close of the year	Remarks
Communities	Yes  SBI encourages community stakeholders to raise their grievances at website electronically and email ID below:  Website: https://www.sbifoundation.in/contact-us  Email: coo@sbifoundation.co.in	Nil	Nil	Bank's CSR arm SBI Foundation can be accessed through various modes.	Nil	Nil	Bank's CSR arm SBI Foundation can be accessed through various modes
Investors (other than shareholders)	Yes investor.complaints@sbi.co.in	Nil	Nil	Investors may send their grievances to bank and/or its Registrar & Transfer Agent (RTA) and if not satisfied by the resolution may file compliant with SEBI through SCORES portal.	Nil	Nil	Investors may send their grievances to bank and/or its Registrar & Transfer Agent (RTA) and if not satisfied by the resolution may file compliant with SEBI through SCORES portal.
Shareholders	Yes Website: https://bank.sbi/web/investor- relations/share-holder-bond-holder- information Shareholders can register their grievances at the below email ID: investor.seva@sbi.co.in	314	0		349	0	
Employees and workers	Yes, SBI has Sanjeevani Portal, POSH and Whistle Blower Policy to effectively address grievances of employees https://sbi.co.in/documents/17836/171814/Whistle+Blower+Policy.pdf  Weblink for POSH policy: https://bank.sbi/documents/17826/17948/081223-Abridged+Garima+Policy+Oct+2023+Final.pdf/ae6a7ed9-d910-dd10-5da4-629e0a9ce11b?t=1702035843025	10424(only staff) 20556 (including Pensioners)	Ο	-	11159 (only staff) 25534 (including Pensioners)	Ο	-

FY 2024-25

		FY	2025	FY 2025	FY 2024			
Stakeholder group from whom complaint is received	Grievance Redressal Mechanism in Place (Yes/No) (If Yes, then provide web-link for grievance redress policy)	Number of complaints filed during the year	Number of complaints pending resolution at close of the year	Remarks	Number of complaints filed during the year	Number of complaints pending resolution at close of the year	Demarks	
	Yes							
in place for the Bank (deta Customer experience chap Email to raise grievances: customercare@sbi.co.in Customer Rights, Grievand dressal and Compensation https://sbi.co.in/documents Customer+Rights,Grievand sal+and+Compensation+P pdf/520a08ad-fe43-0d28-3	Grievance Redressal mechanism is in place for the Bank (detailed in. Customer experience chapter)							
	S .					1,31,423		
	Customer Rights, Grievance Redressal and Compensation Policy: https://sbi.co.in/documents/53471/0/Customer+Rights,Grievance+Redressal+and+Compensation+Policy+2023.pdf/520a08ad-fe43-0d28-32a2-b2be315fd7b0?t=1711632949015	28,50,478	1,20,119		32,33,561		-	
Value chain partners	Yes  Value chain partners can also raise their grievances as a customer through mechanism as mentioned in above point	Nil	Nil	Value chain partners can report their grievances to the nearest branch and through other digital modes.	Nil	Nil	Value chain partners can report their grievances to the nearest branch and through other digital modes	
Others (please specify)	Not Applicable	Not Applicable	Not Applicable	Not Applicable	Not Applicable	Not Applicable	Not Applicable	

#### 26. Overview of the entity's material responsible business conduct issues

Please indicate material responsible business conduct and sustainability issues pertaining to environmental and social matters that present a risk or an opportunity to your business, rationale for identifying the same, approach to adapt or mitigate the risk along-with its financial implications, as per the following format

Please refer to the 'Stakeholder Engagement and Materiality Assessment' section (Page 63 – 87) of the Sustainability Report FY 2024-25.

# SECTION B: MANAGEMENT AND PROCESS DISCLOSURES

This section is aimed at helping businesses demonstrate the structures, policies and processes put in place towards adopting the NGRBC Principles and Core Elements.

Disalasura Ouastiana	Р	Р	Р	Р	Р	Р	Р	Р	Р
Disclosure Questions	1	2	3	4	5	6	7	8	9
Policy and management processes									
1. a. Whether your entity's policy/policies cover each principle and its core elements of the NGRBCs. (Yes/No)	Yes	Yes	Yes	Yes	Yes	Yes	Yes	Yes	Yes
b. Has the policy been approved by the Board? (Yes/No)	Yes	Yes	Yes	Yes	Yes	Yes	Yes	Yes	Yes
c. Web Link of the Policies, if available									
SBI has updated all of its corporate policies,	mentio	oned a	s belo	W:					***************************************

#### Principle 1: Anti-Bribery & Anti-Corruption Policy (abridged):

https://bank.sbi/documents/17826/20624/160323-Abridged+Anti-bribery+and+Anticorruption+policybank.sbi.pdf/32241861-3fc1-69ec-3e23-3962c36c3baf?t=1678966950469

Whistleblower Policy: https://sbi.co.in/documents/17836/171814/Whistle+Blower+Policy.pdf

**Principle 2: Policy on issuance and allocation of green deposits**: https://bank.sbi/web/sbi-green/information-and-policies

**Principle 1, 2, 3 and 6: Code of Ethics**: https://sbi.co.in/documents/17826/20624/181119-Code+of+Ethics+in+Brief+%28in+English%29.pdf/74f49f78-f827-2b5d-a92b-01c3efba2500?t=1574081702712#:~:text=Make%20sure%20that%20integrity%20permeates%20our%20workings%20and%20decisions%20every%20day.&text=Be%20just%20and%20honest%20to,in%20their%20interactions%20with%20us.

#### Principle 3: Equal Employment opportunity for PWDs: https://bank.sbi/

documents/16012/25448726/130422-Equal+Opportunity+Policy+for+PWD.pdf/0a7ed777-7565-4a4b-b07d-11a56b9ce5ca?t=1649827803872

#### Principle 4: CSR Policy:

https://bank.sbi/documents/17826/17948/08062023-SBICSR+POLICY+v+70.pdf/b88827a2-8c32-d47feac3-a18abeb0d76c?t=1686225450855

**Principle 4. Microfinance Loan Policy** https://sbi.co.in/documents/14463/22577/20012023\_ Mircorfinance+Loan+Policy+for+Publication.pdf

**Principle 5 Garima Policy**: https://bank.sbi/documents/17826/17948/081223-Abridged+Garima+Polic y+Oct+2023+Final.pdf/ae6a7ed9-d910-dd10-5da4-629e0a9ce11b?t=1702035843025

#### Principle 6 Climate Change Risk Management Policy (abridged)

https://bank.sbi/documents/17826/26668959/151022-Climate+Change+Risk+Management+Policy\_Abridged+Version.pdf/ee84cf18-f5be-5823-234d-6d03667eafee?t=1665814460351

#### Principle 6: Operational Risk Management Policy

Business Continuity & operational resilience policy

Principle 7 ESG Financing Framework: https://bank.sbi/documents/17836/3726866/ ESG+Financing+Framework+2023.pdf/ab4d507d-c354-d4d0-b2e5-3cbbe1f75e0a?t=1674120824966 **Principle 6 and principle 8 Sustainability and Business Responsibility Policy**: https://bank.sbi/documents/16012/44015480/120424-SBR+Policy+for+Bank%27s+site.pdf/4bbbdfd6-56c7-af57-2d7f-fc8bbcbe30ea?t=1712899096923

Principle 9: Policy on KYC Standards, AML and Combating of Financing of Terrorism CFT Measures (abridged) https://bank.sbi/documents/17826/9529227/250122-KYC+Policy+Abridged+Version+03.01.2021.pdf/f236c452-e54a-9c3c-1227-42be18372ef0?t=1643115443956

Policy on Doorstep Banking for Retail Customers: https://sbi.co.in/

documents/53471/53742/2108201141-POLICY+ON+DOORSTEP+BANKING+SERVICES+FOR+INDIVIDU AL+CUSTOMERS.pdf/84978a6f-9b4b-157f-bb49-e096ce9ca4b4?t=1597990803610

**Principle 9: Customer Rights, Grievance redressal and Compensation Policy**: https://bank.sbi/documents/53471/0/Customer+Rights%2CGrievance+Redressal+and+Compensation+Policy+2023.pdf/520a08ad-fe43-0d28-32a2-b2be315fd7b0?t=1711632949015

Disclosure Questions	P 1	P 2	P 3	P 4	P 5	P 6	P 7	P 8	P 9
2. Whether the entity has translated the policy into procedures. (Yes / No)	Yes	Yes	Yes	Yes	Yes	Yes	Yes	Yes	Yes
3. Do the enlisted policies extend to your value chain partners? (Yes/No)	Yes	Yes	Yes	No	No	Yes	No	No	No
4. Name of the national and international codes/certifications/ labels/ standards (e.g. Forest Stewardship Council, Fairtrade, Rainforest Alliance) (e.g. SA 8000, OHSAS, ISO, BIS) adopted by your entity and mapped to each principle.	<ul> <li>SBI has adopted various national and international codes/certificational labels/ standards aligning to respective NGRBC Principles as follows</li> <li>Principle 1: ISO 9001:2015 (Audit and Compliance function included AML) CFT), Any Time Channel – ISO 9001:2015</li> <li>ISD -ISO 27001:2022</li> <li>Principle 6: ISO 9001:2015 (Risk Department)</li> <li>Principle 9: ISO 22301:2019 (BC &amp; OR Policy)</li> <li>ISO 27001:2013 (Cyber Security)</li> </ul>								ollows:
5. Specific commitments, goals and targets set by the entity with defined timelines, if any.		nas adopt mance aç	_	_					d

6. Performance of the entity against the specific commitments, goals and targets along with reasons in case the same are not met.

#### Governance, leadership and oversight

7. Statement by director responsible for the business responsibility report, highlighting ESG related challenges, targets and achievements (listed entity has flexibility regarding the placement of this disclosure)

Please refer to "Chairman Leadership" Message on Sustainability Report on Page Number 12

8. Details of the highest authority responsible for implementation and oversight of the Business Responsibility policy (ies).

Mr. Rana Ashutosh Kumar Singh

Managing Director

(Risk, Compliance and Stressed Assets Resolution Group)

9. Does the entity have a specified Committee of the Board/ Director responsible for decision-making on sustainability-related issues? (Yes / No). If yes, provide details.

Yes, Bank has specific Committees of the Board responsible for decision-making on sustainability-related issues.

The Corporate Social Responsibility Committee (CSRC) comprising of two Managing Directors of the Bank and four Independent Directors meets quarterly and ensures a transparent monitoring mechanism for the implementation of CSR projects/programmes/activities undertaken by the Bank.

Also, Corporate Centre Sustainability Committee (CCSC) headed by Deputy Managing Director, CCO and Chief Sustainability Officer of Bank is responsible for execution of Bank's environmental and social goals, monitoring of targets set, oversight and overall decision making on sustainability related issues of the Bank. The Committee comprises leaders from various business functions relevant to ESG initiatives of the Bank.

Sustainability Report FY 2024-2

#### 10. Details of Review of NGRBCs by the Company

Subject for Review	Indicate whether review was undertaken by Director / Committee of the Board/ Any other Committee						Frequency (Annually/ Half yearly/ Quarterly/ Any other – please specify)											
	Р	Р	Р	Р	Р	Р	Р	Р	Р	Р	Р	Р	Р	Р	Р	Р	Р	Р
Performance against	1	<b>2</b>	3 noli	4 cies	of the	6 he B	7 ank	8 are	9	1	2	3	4	5	6	7	8	9
above policies and follow up action		All policies of the Bank are approved/reviewed by Bank's Annually Central Board																
Compliance with statutory requirements of relevance to the principles, and rectification of any non-compliances	Ce de v b	All policies of the Bank are approved/reviewed by Bank's Central Board. Bank's Compliance department ensures compliance with all statutory requirements before putting up to the Central Board/Committee of the Board/Any other committee.																
						Р		Р	Р	ا	P	Р	Р	,	Р	Р		Р
						1		2	3		4	5	6	,	7	8		9
11. Has the entity carried out independent assessment/ evaluation of the working of its policies by an external agency? (Yes/No). If yes, provide name of the agency.*			al	No		/es	No	١	10	No	No	0	Yes	No		No		

\*An independent assessment of the ESG Financing Framework in the form of Second Party Opinion (SPO) has been provided by Sustainalytics, Morningstar.

The second party opinion is available at- https://sbi.co.in/documents/17836/26664754/240123-ESG+Financing+Framework+-+Second+Party+Opinion+from+Sustainalytics.pdf/65c08e88-e485-f060-cd57-ed0523c50869?t=1674551948079

Second Party Opinion of Policy on Issuance and Allocation of Green Deposits has been provided by CRISIL

# 12. If answer to question (1) above is "No" i.e. not all Principles are covered by a policy, reasons to be stated:

Questions	Р1	Р2	Р3	Р4	P 5	Р6	Р7	Р8	Р9
The entity does not consider the Principles material to its business (Yes/No)	NA	NA	NA	NA	NA	NA	NA	NA	NA
The entity is not at a stage where it is in a position to formulate and implement the policies on specified principles (Yes/No)	NA	NA	NA	NA	NA	NA	NA	NA	NA
The entity does not have the financial or/ human and technical resources available for the task (Yes/No)	NA	NA	NA	NA	NA	NA	NA	NA	NA
It is planned to be done in the next financial year (Yes/No)	NA	NA	NA	NA	NA	NA	NA	NA	NA
Any other reason (please specify)	NA	NA	NA	NA	NA	NA	NA	NA	NA

# SECTION C: PRINCIPLE WISE PERFORMANCE DISCLOSURE

This section is aimed at demonstrating the Bank's performance in integrating the Principles and Core Elements with key processes and decisions. The information disclosed is in alignment with the expectations prescribed by the SEBI through guidance.

Sustainability Report

PRINCIPLE 1: Businesses should conduct and govern themselves with Integrity, and in a manner that is Ethical, Transparent and Accountable

#### **Essential Indicators**

1. Percentage coverage by training and awareness programmes on any of the principles during the financial year:

une illiancia	. year.		
Segment	Total number of training and awareness programmes held	Topics/principles covered under the training and its impact	% age of persons in respective category covered by the awareness programmes
Board of Directors	4	Principle: 1, 3,5 & 9  Certification Programme on IT and Cyber Security for Board Members, Program on KYC AML, Workshop on climate change risk and sustainability for board member of banks, NBFCs and FIs; Programme for Non-executive chairman and Directors on boards of banks.  Directors Development Program	100
Key Managerial Personnel	91	Advanced Leadership Programme, Authentic Leader Development, Certification Programme in IT and Cyber Security for CXOs, Certification Programme on IT and Cyber Security for Board Members, Conference of Chief Risk Officers, Conference of Heads of Audit, and Inspection Dept, Digital Leadership Programme, Programme on Transforming Customer Experience, Venture Capital & Private Equity programme, extended training programme to understand global trends in various domains, Inner Engineering programme for DMDs, Climate Risk, Leadership Programs, Women Leadership Development Programme, Managing the New Risks in Digital Banking. Top Management Officials in the rank of DMD and above were deputed for external training programmes to understand global trends in various domains and hone their leadership skills.	100

Segment	Total number of training and awareness programmes held	Topics/principles covered under the training and its impact	% age of persons in respective category covered by the awareness programmes
Employees other than BoD and KMPs*	23,015#	Principle 1, 3, 4, 5, 6 & 9:  Program for Vigilance/DPD Officials, Compliance & Ethics, Overview of Banking and SBI's Performance, POSH, KYC/AML/CFT Guidelines, Marketing- Soft Skills, Customer Service & Customer Centricity, Well-being & Positivity Skill upgradation, Customer grievance redressal, Information Security and Cyber Security, Climate Risk, ESG & Climate Finance, Negotiation skills, Leadership Programs, Women leadership development programs.	91.14
Workers	NA	NA	NA

Note: #The data depicts webinar & classroom trainings which are imparted over and above the mandatory trainings to employees. It includes trainings to new recruits like POs, leadership lessons & Specialized Training Programmes to DGMs & above, and electives like e-panel discussions, Webinars on Theme-based Fridays etc.

\*In addition to the total trainings and awareness programmes held under classroom and webinar mode, employees up to Scale V undergo Role Based Certifications (RBCs) under Mandatory Learning during the year. The percentage coverage mentioned in 3<sup>rd</sup> column is inclusive of classroom trainings, webinars, external trainings and RBCs.

 Details of fines/penalties/punishment/award/compounding fees/settlement amount paid in proceedings (by the entity or by directors/KMPs) with regulators/ law enforcement agencies/ judicial institutions, in the financial year, in the following format (Note: the entity shall make disclosures on the basis of materiality as specified in Regulation 30 of SEBI (Listing Obligations and Disclosure Obligations) Regulations, 2015 and as disclosed on the entity's website.

			Monetary		
	NGRBC Principle	Name of the regulatory/ enforcement agencies/ judicial institutions	Amount (In ₹)	Brief of the Case	Has an appeal been preferred? (Y/N)
Penalty/ Fine	Nil	Nil	Nil	Nil	Nil
Settlement	Nil	Nil	Nil	Nil	Nil
Compounding fee	Nil	Nil	Nil	Nil	Nil

Non-Monetary										
	NGRBC Principle	Name of the regulatory/ enforcement agencies/ judicial institutions	Amount (In ₹)	Brief of the Case	Has an appeal been preferred? (Y/N)					
Imprisonment	Nil	Nil	Nil	Nil	Nil					
Punishment	Nil	Nil	Nil	Nil	Nil					

3. Of the instances disclosed in Question 2 above, details of the Appeal/Revision preferred in cases where monetary or non-monetary action has been appealed.

Case Details	Name of the regulatory/ enforcement agencies/ judicial institutions
Nil	NA NA

4. Does the entity have an anti-corruption or anti-bribery policy? If yes, provide details in brief and if available, provide a web-link to the policy.

The Bank has a comprehensive Anti-Bribery & Anti-Corruption Policy in place, explaining the relevant principles and rules for preventing bribery and/or corruption. The policy provides reference for all the employees and helps in safeguarding interest of our stakeholders. The Bank has zero tolerance towards act and conduct constituting bribery and/or corruption and prohibit them in any form both direct/indirect. Bank does not tolerate its employees, or third parties being involved in acts of bribery and/or corruption themselves or someone on their behalf. The policy aims to –

- Clearly articulate the Bank's commitment for prohibiting bribery and/or corruption and to be in compliance with applicable anti bribery & anti-corruption laws.
- Complement the Bank's core values of Transparency and the standards of behaviour expected from the employees.
- Define principles for identifying and preventing bribery and/or corruption in order to protect Bank's integrity & reputation
- Clearly communicate anti-bribery and anti-corruption principles to internal & external stakeholders.

Abridged version of the policy is also available on Bank's official website under the head Corporate Governance – Information section.

Link to the Policy: https://bank.sbi/documents/17826/20624/160323-Abridged+Anti-bribery+and+Anti-corruption+policy-bank.sbi.pdf/32241861-3fc1-69ec-3e23-3962c36c3baf?t=1678966950469

5. Number of Directors/KMPs/employees/workers against whom disciplinary action was taken by any law enforcement agency for the charges of bribery/ corruption:

	FY 2025	FY 2024
Directors	Nil	Nil
KMPs	Nil	Nil
Employees	28*	19*
Workers	NA	NA

Note: \*Data is for the number of employees against whom permission to prosecute was granted by the Bank to various law-enforcement agencies

6. Details of complaints with regard to conflict of interest:

	FY 2025	FY 2024
Number of complaints received in relation to issues of Conflict of Interest of the Directors	Nil	Nil
Number of complaints received in relation to issues of Conflict of Interest of the KMPs	Nil	Nil

7. Provide details of any corrective action taken or underway on issues related to fines / penalties / action taken by regulators/ law enforcement agencies/ judicial institutions, on cases of corruption and conflicts of interest.

Nil

8. Number of days of accounts payables ((Accounts payable \*365) / Cost of goods/services procured) in the following format:

	FY 2025	FY 2024
Number of days of accounts payables	28.85	28

Note: Numerator consists of sundry creditors for purchase of fixed assets and expenses accrued but not paid (expenses payable). Denominator consists of revenue purchases from vendors as per Schedule 16 and capital purchases and additions to fixed assets as per Schedule 10 as per standalone audited financial statements of the Bank.

#### 9. Open-ness of business

Provide details of concentration of purchases and sales with trading houses, dealers, and related parties along-with loans and advances & investments, with related parties, in the following format

Parameter	Metrics	FY 2025	FY 2024
Concentration of Purchases	a. Purchases from trading houses as % of total purchases	-	-
	b. Number of trading houses where purchases are made from	-	-
	c. Purchases from top 10 trading houses as % of total purchases from trading houses	-	-

Parameter	Metrics	FY 2025	FY 2024
Concentration of Sales	a. Sales to dealers / distributors as % of total sales	-	-
	b. Number of dealers / distributors to whom sales are made	-	-
	c. Sales to top 10 dealers / distributors as % of total sales to dealers / distributors	-	-
Share of RPTs in	a. Purchases (Purchases with related parties / Total Purchases)	0.25%	0.50%
	b. Sales (Sales to related parties / Total Sales)	0.07%	0.03%
	c. Loans & advances (Loans & advances given to related parties / Total loans & advances)	0.08%	0.05%
	d. Investments (Investments in related parties / Total Investments made)	0.47%	0.47%

#### **Leadership Indicators**

1. Awareness programmes conducted for value chain partners on any of the Principles during the financial year:

Total no. of awareness programmes held	Topics/principles covered under the training	% age of value chain partners covered (by value of business done with such partners) under the awareness programmes
1046	(i) Training of CSP Kiosk Operators on various FI & Digital Products with special emphasis on social security schemes, viz., Atal Pension Yojana, Pradhan Mantri Jan-Dhan Yojana, etc., and creating awareness on Compliance & Risk and handling Customer Grievances.	55857* (number of value chain partners trained)
	(ii) Feet-on-Street of SBOSS (State Bank Operations Support Subsidiary): The training programme for Feet on Street (FOS) attached to SBOSS Private Ltd. was carried out by SBILDs across all the Circles to equip them on their role.	
	(iii) Two batches of one-day training program for Feet on Street (FOS) of SBI Payments posted at Transaction Banking Hubs were conducted covering 102 participants.	
	(iv) 11 classroom programs on home and related products were conducted by SBILDs for SSL (SBICap Securities Limited) executives/ Home Loan Counsellors	

Note: - \*Percentage figure could not be provided due to vast and comprehensive value chain for the Bank consisting of customers, suppliers, vendors, borrowers, service providers etc.

## 2. Does the entity have processes in place to avoid/manage conflict of interests involving members of the Board? (Yes/No) If yes, provide details of the same.

Yes,

SBI has established processes to prevent and manage conflicts of interest among Board members. In line with the Code of Conduct under Clause 49 of the Listing Agreement and the Deed of Covenants for elected Directors, the bank has implemented a Corporate Governance Code of Conduct for all Central Board Directors, Core Management (Deputy Managing Directors), and Chief General Managers. This Code upholds ethical and transparent conduct, ensuring conflicts between personal and professional interests are properly handled.

Directors on the Central Board follow the SBI Act & Regulations, 1955, signing a Code of Conduct outlining clear guidelines to avoid conflicts of interest. They must disclose any direct or indirect financial interests in firms, companies, or contracts, with these disclosures regularly updated. If a director has any interest in a contract, loan, or proposal, they have to excuse themselves from related discussions and decisions.

SBI has systems in place to verify potential conflicts of interest, strictly adhering to Section 20 of the Banking Regulation Act, 1949, and RBI guidelines to ensure compliance.

Weblink to Code of Conduct https://bank.sbi/documents/17826/20624/1363340757174\_SBI\_CORPORATE\_GOVERNANCE\_COC.pdf

The Bank has a Conflict-of-Interest Policy that serves as a mitigating and sensitizing measure to help manage situations, which may involve serious ethical risks or have legal and regulatory consequences. The objective of this policy is to outline the general expected norms of conduct for employees when they encounter a conflict-of-interest situation.

Weblink to the policy: https://bank.sbi/documents/17826/17948/081223-Abridged+Conflict+of+Interest\_.pdf/82184b9a-4ae3-f3d1-d15b-cc2f46ae96ce?t=1702035921573

Y 2024-25 Sustainability Report

# PRINCIPLE 2: Businesses should provide goods and services in a manner that is sustainable and safe

#### **Essential Indicators**

1. Percentage of R&D and capital expenditure (capex) investments in specific technologies to improve the environmental and social impacts of product and processes to total R&D and capex investments made by the entity, respectively.

	FY 2025	FY 2024	Details of improvements in environmental and social impacts
R&D	Nil	Nil	Nil
Capex	0.77%	1.52%	Capex projects included:
			<ul> <li>Installation of Renewable Energy infrastructure</li> </ul>
			<ul> <li>Installation of rainwater harvesting structures</li> </ul>
			<ul> <li>Installation of sewage treatment plants</li> </ul>
			<ul> <li>Retrofitting of energy efficient equipments</li> </ul>
			Potential impacts of these measures are:
			<ul> <li>Avoidance of GHG emissions</li> </ul>
			· Groundwater recharge
			· Water recycling

Note: The % does not include expenditure on digitalization initiatives and development of innovative products

#### 2. a. Does the entity have procedures in place for sustainable sourcing? (Yes/No)

Yes.

The Bank has a Sustainability and Business Responsibility (BR) Policy, which details its commitment to procure environment-friendly and energy-efficient products in an ethical, transparent and fair manner. The Bank is committed to sourcing products and services in an environmentally and socially sustainable manner.

In compliance with regulatory requirements, SBI has put in place Board approved Policies on Outsourcing for non-Banking activities, IT and non-IT sourcing in confirmation with the business strategy and regulatory expectations. The Policy is in compliance with regulations including General Financial Rules 2017, Central Vigilance Commission guidelines, Government of India's Make in India Policy, the Micro, Small, and Medium Enterprises (MSME) Act, and the Bank's internal guidelines, ensuring transparency, efficiency, and adherence in all procurement activities. Bank's outsourcing policy for non-Banking activities such as usage of Couriers, catering, housekeeping, security etc facilitates monitoring and control without compromising on efficiency & effectiveness of outsourcing arrangement. The service providers have to ensure compliance to legal and regulatory requirements.

Bank's Code of Ethics, also applicable for suppliers, ensures that suppliers and other third-party partners use environment friendly products and are compliant of regulatory guidelines.

#### b. If yes, what percentage of inputs were sourced sustainably?

The Bank is dedicated to sourcing materials and services from environmentally and socially responsible suppliers. However, the percentage of sustainable sourcing has not been aggregated.

3. Describe the processes in place to safely reclaim your products for reusing, recycling and disposing at the end of life, for (a) Plastics (including packaging) (b) E-waste (c) Hazardous waste and (d) other waste.

The Bank does not have physical product offerings in the normal course of operations. As a result, the amount of waste generated after use is not applicable given the nature of the banking business

Category	Disclosure
Plastics	Not Applicable
E-waste	Not Applicable
Hazardous	Not Applicable
Other waste	Not Applicable

4. Whether Extended Producer Responsibility (EPR) is applicable to the entity's activities (Yes / No). If yes, whether the waste collection plan is in line with the Extended Producer Responsibility (EPR) plan submitted to Pollution Control Boards? If not, provide steps taken to address the same

The Bank does not have physical product offerings in the normal course of operations. As a result, Extended Producer Responsibility (EPR) is not applicable given the nature of the banking business

#### **Leadership Indicators**

 Has the entity conducted Life Cycle Perspective / Assessments (LCA) for any of its products (for manufacturing industry) or for its services (for service industry)? If yes, provide details in the following format?

conducted (Yes/No) the web-li
-------------------------------

2. If there are any significant social or environmental concerns and/or risks arising from production or disposal of your products / services, as identified in the Life Cycle Perspective / Assessments (LCA) or through any other means, briefly describe the same along-with action taken to mitigate the same.

Name of the Product/Service	Description of the Risk/ Concern	Action Taken
NA		

3. Percentage of recycled or reused input material to total material (by value) used in production (for manufacturing industry) or providing services (for service industry).

Indianta innut material	Recycled or re-used input material to total material		
Indicate input material	FY 2025	FY 2024	
	Nil	Nil	

- To provide banking services, Bank uses various materials such as paper, stationery, laptops, electronic devices, and other consumables. The bank is dedicated to reducing paper and plastic usage in its daily operations to minimize environmental impact.
- Bank has reduced paper usage through digitalisation in all areas of Banking including loan sanction, appraisal, documentation through end-to-end digital loan products, digital account opening, green initiatives such as green pin, Green Channel Counters(GCC), virtual debit cards end to end digitized deceased claim settlement process, reducing communication by shifting to digital marketing campaigns, personalized WhatsApp outreach, emailers, and SMS messaging. All these initiatives align with the bank's ESG goals by minimizing waste and promoting digital adoption.
- The Bank's flagship application YONO has been a key driver in digital journey contributing significantly to resource conservation and operational sustainability. Through the digitization of existing processes and the development of new digital products, SBI has achieved paper saving of approximately 380.39 lakh pages
- The Bank ensures safe and responsible disposal of electronic waste generated in its operational activities in conformance with its e-waste policy. The Bank encourages disposal of battery waste under a buyback scheme.
- 4. Of the products and packaging reclaimed at end of life of products, amount (in metric tonnes) reused, recycled, and safely disposed, as per the following format:

Bank's services do not result in material post-consumer waste generation hence, no such waste is reclaimed by the Bank.

		FY 2025			FY 2024	
	Re-used	Recycled	Safely Disposed	Re-used	Recycled	Safely Disposed
Plastics (including packaging)	NA	NA	NA	NA	NA	NA
E-waste	NA	NA	NA	NA	NA	NA
Hazardous waste	NA	NA	NA	NA	NA	NA
Other waste	NA	NA	NA	NA	NA	NA

5. Reclaimed products and their packaging materials (as percentage of products sold) for each product category.

Indicate product category	Reclaimed products and their packaging materials as % of total products sold in respective category
Not Applicable	

# PRINCIPLE 3: Businesses should respect and promote the well-being of all employees, including those in their value chains

#### **Essential Indicators**

#### a. Details of measures for the well-being of employees:

	% of employees covered by										
Category	Total (A)	Health Insurance		Accident Insurance		Maternity benefits		Paternity benefits		Day Care facilities	
		Number (B)	% (B/A)	Number (C)	% (C/A)	Number (D)	% (D/A)	Number (E)	% (E/A)	Number (F)	% (F/A)
Permanent E	mployees										
Male	1,68,176	1,68,176	100%	NA	NA	NA	NA	1,68,176	100%	Nil	Nil
Female	64,902	64,902	100%	NA	NA	64,902	100%	NA	NA	Nil	Nil
Total	*2,33,078	2,33,078	100%	NA	NA	64,902	27.85%	1,68,176	72.15%	Nil	Nil
Other than Permanent Employees											
Male	2,509	2,509	100%	Nil	Nil	NA	NA	NA	NA	Nil	Nil
Female	186	186	100%	Nil	Nil	186	100%	NA	NA	Nil	Nil
Total	2,695	2,695	100%	Nil	Nil	186	6.95%	NA	NA	Nil	Nil

- All Permanent employees of the Bank are covered under Bank's Medical Re-imbursement Facility.
- No separate facility of Health Insurance/ Accident Insurance is provided to the Permanent employees or Other than permanent employees.
- The female /male employees can avail maternity/paternity leave as per extant instructions in line with Government of India guidelines.
- Health insurance include medical reimbursement facilities offered to 100% of the employees and their dependent family members
- Bank undertakes various employee engagement initiatives for the well-being of its employees (Refer-Social-HR Section for more details)

#### b. Details of measures for the well-being of workers:

	% of workers covered by										
Category	Total (A)	Health Insurance		Accident Insurance		Maternity benefits		Paternity benefits		Day Care facilities	
		Number (B)	% (B/A)	Number (C)	% (C/A)	Number (D)	% (D/A)	Number (E)	% (E/A)	Number (F)	% (F/A)
Permanent Workers											
Male	NA	NA	NA	NA	NA	NA	NA	NA	NA	NA	NA
Female	NA	NA	NA	NA	NA	NA	NA	NA	NA	NA	NA
Total	NA	NA	NA	NA	NA	NA	NA	NA	NA	NA	NA
				Other th	nan Perma	nent Work	ers				
Male	NA	NA	NA	NA	NA	NA	NA	NA	NA	NA	NA
Female	NA	NA	NA	NA	NA	NA	NA	NA	NA	NA	NA
Total	NA	NA	NA	NA	NA	NA	NA	NA	NA	NA	NA

# c. Spending on measures towards well-being of employees and workers (including permanent and other than permanent) in the following format –

	FY 2025	FY 2024
Cost incurred on well-being measures as a % of total	0.2%	0.22%
revenue of the company		

Note: For the numerator, well-being measures of employees represents expenses towards medical reimbursements claimed by the employees, salary paid during maternity and paternity period, salary paid to doctors on Bank's panel and amount paid for nutritional allowance, glucometer and autism treatment. For the denominator revenue includes interest earned and other income except profit/(loss) on sale of building and other asset (net) as per standalone audited financial statements of the Bank.

#### 2. Details of retirement benefits, for current FY and previous FY:

		FY 2025		FY 2024			
Benefits	No. of employees covered as a % of total employees	No. of workers covered as a % of total workers	Deducted and deposited with the authority (Y/N/N.A.)	No. of employees covered as a % of total employees	No. of workers covered as a % of total workers	Deducted and deposited with the authority (Y/N/N.A.)	
PF	100	NA	Yes	100%	NA	Yes	
Gratuity	100	NA	Yes	100%	NA	Yes	
ESI	_	NA	_	-	NA	_	
Others – NPS	64.76 (NPS)	NA	Yes	61.97 (NPS)	NA	Yes	
Others – Pension	35.24 (Pension)	NA	Yes	38.03 (Pension)	NA	Yes	

#### 3. Accessibility of workplaces

Are the premises / offices of the entity accessible to differently abled employees and workers, as per the requirements of the Rights of Persons with Disabilities Act, 2016? If not, whether any steps are being taken by the entity in this regard.

Yes

The Bank has implemented following facilities for people with special abilities to ensure hassle free access to its premises and services:

- The premises/offices of the entity are accessible to differently abled employees and other stakeholders as per the requirements of the Rights of Persons with Disabilities Act, 2016.
- Currently, 92% of SBI branches have been made accessible to Divyangjan as on 31.3.2025. Among these, 87.86% have direct access via ramps, while 4.15% have alternative accessibility solutions, including portable ramps, ground-floor service provisions, and designated spaces at ATMs.
- To further support Divyangjan customers the Bank has made, wheelchairs available, particularly at branches with registered Divyangjan customers. Currently, around 4,753 branches are equipped with wheelchair facilities, covering approximately 21% of the total branch network.
- The Bank has introduced doorstep Banking Services, allowing Divyangjan customers to conduct up to three free transactions per month as part of the Banks commitment to inclusive banking.

<sup>\*</sup>Domestic employees

- Bank has in place Job Access with Speech (JAWS) software to assist visually impaired employees.
- 4. Does the entity have an equal opportunity policy as per the Rights of Persons with Disabilities Act, 2016? If so, provide a web-link to the policy.

State Bank of India is committed to provide equal opportunities in employment and creating an inclusive workplace in which all employees are treated with respect and dignity. In terms of Regulations framed by the Government of India through "The Rights of Persons with Disabilities Act, 2016 (RPwD Act, 2016)", our Bank formulated and reviewed the "Equal Opportunity Policy for Persons with Disabilities 2024".

The objective of the "Equal Opportunity Policy for Persons with Disabilities" is to ensure that the persons with disabilities enjoy the right to equality, life with dignity and respect equally with others. State Bank of India is a proud Bank managing the largest and most diversified work force including persons with all types of disabilities. The Bank provides equal opportunities to all its employees, without any discrimination on the grounds of age, colour, disability, marital status, nationality, race, religion and sex. The policy is intended to empower the employees with disabilities and enhance their engagement with the organization.

Weblink: https://bank.sbi/documents/16012/25448726/130422Equal+Opportunity+Policy+for+PWD.pdf/0a7ed777-7565-4a4b-b07d-11a56b9ce5ca?t=1649827803872

### 5. Return to work and Retention rates of permanent employees and workers that took parental leave.

	Permanent (	employees	Perman	ent workers
Gender	Return to work rate	Retention rate	Return to work rate	Retention rate
Male	99.66%	99.81%	NA	NA
Female	99.74%	99.82%	NA	NA
Total	99.68%	99.82%	NA	NA

# 6. Is there a mechanism available to receive and redress grievances for the following categories of employees and worker? If yes, give details of the mechanism in brief. Yes/No

	(If yes, then give details of the mechanism in brief)
Permanent Workers	NA
Other than Permanent Workers	NA
Permanent Employees	Yes, through Sanjeevani Portal
Other than Permanent Employees	Yes, through Sanjeevani Portal

- The Bank is committed to promoting a supportive and inclusive work environment by putting in place effective systems to address employee grievances, including those related to human rights. Bank has Sanjeevani, a multimodal and integrated platform to handle all staff grievances which serves as a platform for addressing employee concern efficiently and transparently.
- Counselling services are also provided under the ambit of Sanjeevani, where a dedicated, trained, well-qualified and professional psychologist extends counselling services to the employees and their family members.
- Bank has designated separate General Managers as Chief Liaison Officers (CLO) for SC/ST/PWD/EWS and OBC respectively. The liaison and compliant mechanism under the CLOs have enabled timely resolution of the grievances of the employees belonging to SC/ST/OBC/EWS/PWD categories.

For cases related to sexual harassment, the Bank has a dedicated Garima Policy for implementation of Sexual Harassment of Women at Workplace (Prevention, Prohibition and Redressal), Act 2013. Bank has GARIMA Portal in place wherein female employees can lodge their complaints related to Sexual harassment apart from manual submission.

# 7. Membership of employees and worker in association(s) or Unions recognized by the listed entity:

Category	FY 2025			FY 2024			
	Total employees / workers in respective category (A)	No. of employees / Workers in respective category, who are part of association(s) or Union (B)	% (B/A)	Total employees/ workers in respective category (C)	No. of employees/ workers in respective category, who are part of association(s) or Union (D)	% (D/C)	
Total permanent employees	2,33,078	2,13,380	91.54%	2,28,679	2,17,383	95.06%	
-Male	1,68,176	1,53,366	91.17%	1,66,261	1,59,123	95.71%	
-Female	64,902	60,014	92.46%	62,418	58,260	93.34%	
Total permanent workers	NA	NA	NA	NA	NA	NA	
-Male	NA	NA	NA	NA	NA	NA	
-Female	NA	NA	NA	NA	NA	NA	

#### 8. Details of training given to employees and workers:

		F۱	/ 2025				F	Y 2024		
Category	Total (A)	and	health safety asures		On Skill adation	Total (D)	and	health d safety easures		On Skill adation
		No (B)	% (B/A)	No (C)	% (C/A)		No (E)	%(E/D)	No (F)	%(F/D)
Employees*	2,36,226	26,933	11.40	2,15,291	91.14	2,32,991	49,799	21.37	2,10,315	90
-Male	1,71,078	20,725	12.11	1,54,022	90.03	1,70,192	39,785	23.38	1,52,062	89
-Female	65,148	6,208	9.53	61,269	94.05	62,799	10,014	15.95	58,289	93
Workers	NA	NA	NA	NA	NA	NA	NA	NA	NA	NA
-Male	NA	NA	NA	NA	NA	NA	NA	NA	NA	NA
-Female	NA	NA	NA	NA	NA	NA	NA	NA	NA	NA

<sup>\*</sup> Data includes employees of domestic and foreign locations

Note: The reduction in the percentage trainings on health and safety measures has been mainly due to the conduct of a greater number of sessions on Cardiopulmonary Resuscitation (CPR) during FY 2023-24 as compared to FY 2024-25.

#### 9. Details of performance and career development reviews of employees and worker:

		FY 2025			FY 2024	
Category	Total (A)	No (B)	% (B/A)	Total (C)	No (D)	% (D/C)
Total Employees	2,36,226	1,96,311	83.10%	2,32,980	1,94,076	83.30%
Male	1,71,078	1,37,935	80.63%	1,70,185	1,36,839	80.41%
Female	65,148	58,376	89.61%	62,795	57,237	91.15%
Total Workers	NA	NA	NA	NA	NA	NA
Male	NA	NA	NA	NA	NA	NA
Female	NA	NA	NA	NA	NA	NA

Note: - Data Based on HRMS Dashboard as on 31.03.2025. The data submitted on 31st March may undergo changes due to subsequent uploading of grades in CDS for staff/officials under deputation.

#### 10. Health and safety management system:

## a. Whether an occupational health and safety management system has been implemented by the entity? (Yes/ No). If yes, the coverage such system?

Yes, Bank has occupational health and safety management system which covers 100% of its employees.

The Bank focuses on health and safety standards at the workplace. The Bank conducts several awareness and training programmes for its employees and relevant stakeholders. Safety checks and assessments of the physical infrastructure are carried out periodically. During the year, the 'Workplace Safety & Security Programme' was conducted to bring awareness on safety across the organisation. Awareness campaigns and training on basics of fire and safety is conducted by the Bank. Security & Safety Week- 2024 -25 was observed from 04th to 10th March 2025. During the security week, various security related activities were organised across all Circles.

# b. What are the processes used to identify work-related hazards and assess risks on a routine and non-routine basis by the entity?

- a) Risk Assessment Matrix (RAM) software application has been made available to the Branches/ offices and the branches have been classified as High, Medium and Low Risk based on the marks scored in the matrix based on 16 parameters. The matrix has been modified to cater to the additional risk due to availability of pledged gold and safe deposit lockers in the Branch.
- b) To provide a safe working environment Bank has implemented safety management system. Under this Security, Fire, and Electrical Audits are conducted annually across all branches and offices. Security Audits focus on evaluating the protective measures in place, while Fire and Electrical Audits are aimed at preventing fire-related incidents.
- c) The Annual Physical Security Audit (APSA) has been effectively in place since October 2014. Annual Physical Security Audit (APSA) of all branches is carried out once in a year by Bank's own Security Officers, posted in respective administrative offices. Security Officers also visit 100% branches/offices as per the established guidelines.
- d) The currency Chest Branches and those categorized as High-Risk undergo audits every 9 to 12 months. Medium and Low-Risk branches, along with Specialized branches, are audited every 12 to 15 months. Any issues highlighted in the audit reports are addressed by the branches within a 90-day period.

- e) Bank has developed a Standard Operating Procedure (SOP) to ensure compliance of the instruction regarding Branch security audits by the Security Officers, and compliance by the Branch Manager. These reports are also subject to review by the RFIA auditors to ensure compliance and corrective action.
- c. Whether you have processes for workers to report the work-related hazards and to remove themselves from such risks. (Y/N)
  - Not Applicable

Y 2024-25

# d. Do the employees/workers of the entity have access to non-occupational medical and healthcare services? (Yes/ No)-

Yes, the Bank has a comprehensive medical benefit programme for the employees. In addition to offering a comprehensive 100% medical reimbursement facility to all permanent employees and dependent family members, Bank has introduced counselling services at all 17 Circles. Appointment of qualified psychologists at the circle level address employees' mental health, stress management and personal growth, fostering a culture of well-being and productivity within the organization.

Bank has conducted more than 20 Health Camps (both online & offline mode), in which more than 10,000 employees participated for understanding various lifestyle diseases like – Cardiac Care, Diabetes, Fatty Liver, Cancer etc. and its preventive measures.

Bank ensures assessment and evaluation of Health and Wellness of our employees, through periodic Health Checkup of our employees. The bank covers more than 1.60 Lakh employees under the Executive Health Checkup Scheme.

Other details on Bank's healthcare & wellness practices have been mentioned in Human Capital chapter.

#### 11. Details of safety related incidents, in the following format:

Safety Incident/Number	Category	FY 2025	FY 2024
Lost Time Injury Frequency Rate (LTIFR) (per one million- person hours worked)	Employees	nil	0
Total recordable work-related Injuries	Employees Worker*	3 2	1
No. of fatalities	Employees	nil	1
High consequence work-related injury or ill-health (excluding fatalities)	Employees	nil	0

<sup>\*</sup>Including in the outsourced workforce

#### 12. Describe the measures taken by the entity to ensure a safe and healthy workplace.

The Bank prioritizes the health & safety of its employees by providing them with a healthy & safe work environment.

- The details of the measures implemented by the Bank towards, health, & wellness of the employees have been mentioned in Human Capital chapter.
- Various Security Systems i.e, CCTV system, Security Alarm system with auto dialler & Fire alarm system with auto dialler are installed in all branches. In addition to these, Biometric Access Control system, Time lock, & Hotline are also installed at currency chest branches for additional security.
- Bank provides healthy and safe working environment to its employees. The employees may also register their complaints regarding inadequate sanitation facilities or other infrastructure issues on the Bank's Sanjeevani portal. The Bank's grievance mechanism includes an option for employees to register their complaints pertaining to working conditions, and health and safety.

- The Bank's Security Gadgets Monitoring System (SGMS) portal has been created by Security department during the year. SGMS portal is online portal for daily monitoring of the status of security equipment installed in Branches. The portal enables the Branch Managers to update the working status of security equipment daily. In case of non-functionality, the portal auto generates communication with the vendors and controllers through emails enabling effective monitoring and speedy rectification of faults.
- Banks intend to establish a Central Command Centre & Incident Management System for all the bank branches, wherein all the branches connected through an event based real time pup-up with the central command centre, whenever the pup up open it will directly connect with the event branch.
- An online security audit portal is under development. The process flow of the security audit has been modified to match the current security environment and improve the compliance mechanism of branches.
- Review of Risk Assessment Matrix successfully completed during the year. The Risk Assessment Matrix (RAM) has been revised to cater the changing law and order situation and threat perception in Branches. The format has been modified to cater for the additional risk due to availability of pledged gold and safe deposit lockers in the Branch.
- The Online Security Audit parameters has been reviewed. The portal is under final stages of development. The process flow of the security audit has been modified to match the current security environment and improve the compliance mechanism of branches.
- Up-dation of technical specification of security equipment installed at the branches
- Fire extinguishers are placed at every branch and are checked and refilled periodically. The findings of the audit report are rectified by the respective branch within stipulated time period. All the branches have provisions for First Aid Medical Kit. The contact details of nearby local authorities and medical institutions are displayed in all branches / offices for assistance during emergencies.
- Bank conducts several training and awareness programmes for Trainings on CPR (Cardio-Pulmonary Resuscitation), BLS (Basic Life Support), First Aid and Fire Safety to educate the participants & other staff members about the steps that can be taken in case of emergency. An Online Security & Safety Quiz for spreading awareness has also been conducted before the Security week from 24.02.2025 to 04.03.2025.

#### 13. Number of Complaints on the following made by employees and workers:

		FY 2025		FY 2024			
	Filed during the year	Pending resolution at the end of year	Remarks	Filed during the year	Pending resolution at the end of year	Remarks	
Working Conditions	151	nil	Nil	181	Nil	Nil	
Health & Safety	110	nil	Nil	181	Nil	Nil	

#### 14. Assessments for the year:

	% of your plants and offices that were assessed (by entity or statutory authorities or third parties)
Health and safety practices	100% assessment as part of security and fire audits
Working Conditions	Nil

Regular audits, Security, Fire and Electrical Audits of all the Branches and Offices are conducted annually. Security audits aim at review of the protective arrangements at branches whereas Fire & Electrical safety audit are done to mitigate fire incidents. Annual Physical Security Audit (APSA) of all branches is carried out once in a year by Bank's own Security Officers, posted in respective administrative offices.

- 15. Provide details of any corrective action taken or underway to address safety-related incidents (if any) and on significant risks / concerns arising from assessments of health & safety practices.
- a) The Bank's Online Risk Assessment Matrix (RAM) is a software tool accessible to all branches, controllers, and security officers through the Bank's internal website. The Matrix serves as a scorecard, assessing the physical security risks of each branch. Branches input their responses to various security parameters, which are then reviewed by the respective Zonal Security Officer. Based on the responses, the software assigns a risk score, categorizing the branch as "High Risk," "Normal Risk," or "Low Risk." The branch controller gives final approval after reviewing the results. The RAM has been updated to address changes in the law and order situation, as well as evolving threat perceptions. The format now includes additional factors, such as the risk associated with pledged gold and safe deposit lockers at the branch.
- b) The parameters and workflow for the Online Security Audit have been adjusted to align with the current security landscape.
- c) The COS department is actively working on updating the technical specifications for the security equipment installed at branches.
- d) Arranged visit by security officers on site of burglary for root cause analysis.
- e) Reassessment of Risk Matrix of all Low Risk branches being undertaken at all circles. Revisit value statements of Risk Assessment Matrix.
- f) Initiated process of establishing Centralised Monitoring System Command Station and Incident Management System in the bank.
- g) Revisited instructions on storage of pledged gold as per policy.

#### **Leadership Indicators**

1. Does the entity extend any life insurance or any compensatory package in the event of death of (A) Employees (Y/N) (B) Workers (Y/N).

Yes, the Bank extends compensatory package in the event of death of an employee. Details are provided below:

a. Payment of Ex-Gratia Scheme In lieu of Compassionate Appointment -To provide immediate monetary assistance to the distressed family and financial support and help to recover from the sudden deprivation of the income of the deceased employee, new Ex-gratia Scheme in lieu of Compassionate Appointment and Scheme for Financial Support on Education to the dependent children of employees died in harness was introduced in the Bank since September 2020. The Scheme has the following financial components: -

- Ex-gratia Lumpsum Amount as per Cadre
- Financial assistance equal to last drawn salary of deceased employee for period of 12 months or residual service whichever lower.
- Educational Support for dependent children up to Graduation or 21 years age

#### b. Compassionate Appointment Scheme:

With an objective to provide support to indigent families who are in dire need of financial assistance due to death of employee, Comprehensive Compassionate Appointment Scheme was introduced in the Bank in March 2021 for the dependent family members of permanent employees who died (includes suicide & Covid 19 deaths) while in service or retired on medical ground due to incapacitation before reaching the age of 55 in line with IBA guidelines. Compassionate Appointments are done in Clerical and Sub-ordinate cadre based on the respective educational qualification of the applicant subject to fulfilment of other eligibility criteria.

- c. Bank has also policy for payment of compensation under the following circumstances:
- (i) To Bank Employees in the event of death (including death due to COVID-19) /disability/serious injury while on duty which is known as **Scheme-I** in the Bank.
- (ii) To Bank Employees/Members of Public/ Police Personnel who are killed/injured as a result of dacoities/ robberies/ attack by terrorists on Banks or actively resist them based on guidelines received from Government of India which is known as **Scheme-II** in the Bank.
- (iii) To Watch & Ward staff, Drivers and Electricians under **Workmen Compensation Act, 1923,** who dies or suffers injury/disability while on duty.
- 2. Provide the measures undertaken by the entity to ensure that statutory dues have been deducted and deposited by the value chain partners.

The bank has a Board approved Code of Ethics that applies to all employees as well as third parties engaged in business with the bank. Anyone working with or for the bank is expected to uphold the principles outlined in the Code and align their conduct with its values.

The bank expects its suppliers and third-party partners, including their employees, to adopt environmentally responsible practices and comply with all relevant laws while fulfilling their contractual obligations. The Code also strictly prohibits employees from procuring goods or services from suppliers who fail to meet legal and regulatory requirements.

Outsourcing policies of the Bank lays down the responsibility of compliance of applicable labour laws in particular laws relating to terminal benefits such as pension, gratuity, provident fund or other benefits and laws relating to contract labor, minimum wages etc. on the service providers in service level agreements.

3. Provide the number of employees / workers having suffered high consequence work-related injury / ill-health / fatalities (as reported in Q11 of Essential Indicators above), who have been rehabilitated and placed in suitable employment or whose family members have been placed in suitable employment:

FY 2025 FY 2024 FY 2025 FY 2024			Total no. of affected employees/ workers		No. of employees/workers that are rehabilitated and placed in suitable employment or whose family members have been placed in suitable employment		
Frankrise 7 O Nil		FY 2025	FY 2024	FY 2025	FY 2024		
	Employees	3	2	nil	Nil		
Workers 2 1 nil Nil	Workers	2	1	nil	Nil		

4. Does the entity provide transition assistance programs to facilitate continued employability and the management of career endings resulting from retirement or termination of employment? (Yes/ No)

Yes. Transition to Retirement programme is a flagship programme of the Bank conducted for all officials due for retirement along with their spouse, with the objective to help them manage the paradigm shift in their life after retirement. The contents of the programme have been altered in line with contemporary requirements to incorporate the themes of Post-Retirement Career Prospects, Cyber Security Awareness, Spiritual Well-being, etc. Total 1445 officials have been imparted training during the year.

5. Details on assessment of value chain partners:

	% of value chain partners (by value of business done with such partners) that were assessed
Health and safety practices	NIL
Working Conditions	NIL

Provide details of any corrective actions taken or underway to address significant risks / concerns a rising from assessments of health and safety practices and working conditions of value chain partners.

Not Applicable

# PRINCIPLE 4: Businesses should respect the interests of and be responsive to all its stakeholders

#### **Essential Indicators**

1. Describe the processes for identifying key stakeholder groups of the entity.

SBI is dedicated to delivering outstanding banking services to its stakeholders. The Bank strives to provide value-added customer experiences, generate profitable returns for investors, and foster a supportive work environment for employees. Additionally, it drives positive industry change through strategic partnerships, contributes to communities through meaningful collaborations, adheres to laws and regulations, and maintains strong relationships with vendors. To ensure that its stakeholders' expectations are met, SBI conducts regular comprehensive engagement exercises, actively seeking feedback and integrating it into its operations to create meaningful impact.

The Bank through consultation with the management identified important internal & external stakeholders' basis their influence, representation, dependency, responsibility and potential impact. Stakeholders have been assessed based on how much they affect or are affected by Bank's decisions & activities. The stakeholders identified were prioritized basis their level of influence and interest.

2. List stakeholder groups identified as key for your entity and the frequency of engagement with each stakeholder group.

Stakeholder Group	Whether identified as Vulnerable & Marginalized Group (Y/N)	Channels of communication	Frequency of engagement	Purpose and scope of engagement including key topics and concerns raised during such engagement
Customers	Yes, especially the · following group of customers:     Pensioners     Women     Senior     Citizens     People with     Special     Abilities     Beneficiaries     of social     security     schemes	Online and offline feedback mechanisms Customer satisfaction surveys One on one meeting with corporate customers	Continuous	<ul> <li>Enhanced customer service and reduced turnaround time</li> <li>Proper grievance redressal mechanism with timely redressal of complaints</li> <li>Financial literacy and awareness of products</li> <li>Digital banking and innovative products</li> <li>Secure &amp; reliable digital platforms &amp; transactions</li> <li>Accessibility to banks in rural &amp; unbanked area</li> <li>Enhancing access of products and services for PWD/senior citizens</li> </ul>

Stakeholder Group	Whether identified as Vulnerable & Marginalized Group (Y/N)	Channels of communication	engagement	Purpose and scope of engagement including key topics and concerns raised during such engagement
Employees	Yes, the following group of employees.  • Employees with special abilities	<ul> <li>Regular meetings with management</li> <li>Appraisal process</li> <li>Online surveys</li> </ul>	Annual / continuous	Career progression, professional development, and training Inclusive, safe workplace Effective grievance redressal mechanism Employee welfare Equal opportunities for PWD Gender equality, gender pay parity
Industry Associations	No	<ul> <li>Participation and interaction with the industry association</li> <li>Partnership for industry events</li> </ul>	Need basis	Collaboration of policies advocacy
Investors & Shareholders	No	<ul> <li>Webcasts and audio calls</li> <li>Investor conferences</li> <li>Annual General Meeting</li> </ul>		Declaration of dividend Claim-related concerns Compliance Ethical practices Economic performance
NGOs & Community Members	No	<ul> <li>Community consultations, welfare programmes execution and project assessment</li> </ul>	Monthly	Promoting socioeconomic transformation through new areas of intervention Social upliftment through Bank's CSR activities which include, health care, education, livelihood, sustainable practices etc.
Regulatory bodies	No	<ul> <li>Meetings to discuss mandates or regulations</li> <li>Annual filings with the regulators</li> </ul>	Need basis	<ul> <li>Consultation and feedback for public policy development</li> <li>Compliance and disclosures</li> <li>Social schemes implementation</li> </ul>

Y 2024-25

Stakeholder Group	Whether identified as Vulnerable & Marginalized Group (Y/N)	Channels of communication	Frequency of engagement	Purpose and scope of engagement including key topics and concerns raised during such engagement
Suppliers & Vendors	Yes MSMEs Women- owned organizations	Vendor meets Grievance Redressal Mechanism	Continuous /Annual performance review	ethical practices

#### **Leadership Indicators**

 Provide the processes for consultation between stakeholders and the Board on economic, environmental, and social topics or if consultation is delegated, how is feedback from such consultations provided to the Board.

SBI is dedicated to driving positive change and believes that sustainable growth is key to creating long-term value for all stakeholders. The Bank actively engages with stakeholders through Board-level committees and Annual General Meetings (AGMs) to ensure their concerns are heard. The Stakeholders Relationship Committee (SRC) cum Customer Service Committee of the Board (CSC) address issues raised by shareholders and investors,, while the Corporate Social Responsibility (CSR) Committee gathers stakeholder feedback and communicates key concerns to the Board. Additionally, the Corporate Centre Sustainability Committee (CCSC), led by the Chief Sustainability Officer, oversees the Bank's environmental and social performance, ensuring alignment with its sustainability vision through regular stakeholder interactions and materiality assessments.

Whether stakeholder consultation is used to support the identification and management
of environmental, and social topics (Yes / No). If so, provide details of instances as to how
the inputs received from stakeholders on these topics were incorporated into policies and
activities of the entity.

Bank's Sustainability and Business Responsibility Policy has identified core Environmental, Social and Governance areas based on the National Guidelines for Responsible Business Conduct (NGRBC). Bank engages with its key stakeholders on an ongoing basis to identify the most relevant environmental and social topics of interest and addresses them through various policies and programs.

Stakeholder consultation forms basis of identification of material topics for the Bank. In FY 2023, feedback from both internal and external stakeholders were collated through customised questionnaires. After analysing responses, material topics were identified for each stakeholder group, aligning with organisational aspirations, strategic priorities, and business risks and key material topics crucial to the stakeholders & business were identified.

Materiality matrix serves as a vital tool for SBI in identifying and prioritizing the environmental, social, and governance (ESG) issues that are most relevant to its stakeholders and business operations. By analysing these material topics, SBI integrates sustainability into its strategic decision-making, ensuring that it addresses key concerns while fostering long-term value creation and promoting responsible business practices.

(Refer to stakeholder engagement & materiality assessment process)

3. Provide details of instances of engagement with, and actions taken to, address the concerns of vulnerable/ marginalized stakeholder groups.

The Bank has identified women employees, people with special abilities, pensioners, and local communities as vulnerable and marginalized stakeholder. Details of engagement with them and actions taken are described below:

- The Bank's new "HRMS Portal" has integrated all staff needs and relevant business processes into one app, offering enhanced web and mobile versions for employees and pensioners.
- The Bank is committed towards nurturing an inclusive, secure, and safe environment for its women employees to unleash their full potential. The Bank has a dedicated 'Garima' Policy for implementation of Sexual Harassment of Women at Workplace (Prevention, Prohibition and Redressal), Act 2013.
- **6** Bank extends Doorstep Banking facility for senior citizens and differently abled customers.
- SBI promotes inclusive banking with 92 % of the branches been made accessible to Divyangjans. The Bank also provides wheelchair facilities at approximately 4,753 branches, prioritizing branches with registered Divyangjan customers.
- Bank promotes financial inclusion with specialized products for marginalised & weaker section of the society.
- Bank dedicatedly uses CSR funds for addressing the concerns and to support the vulnerable and marginalized groups of the community, the bank has engaged in activities such as distributing wheelchairs to persons with disabilities, upgrading old age homes and orphanages, distributing sewing machines for women's empowerment, providing reusable sanitary pads to underprivileged girls, transforming Anganwadis, upgrading primary health centers with medical equipment, and enhancing schools with smart classrooms and computer labs for underprivileged children.
- The bank conducts materiality assessments and stakeholder consultations to identify key concerns, ensuring inclusive and sustainable decision-making

#### PRINCIPLE 5: BUSINESSES SHOULD RESPECT AND PROMOTE HUMAN RIGHTS

#### **Essential Indicators**

1. Employees and workers who have been provided training on human rights issues and policy(ies) of the entity, in the following format:

		FY2025			FY2024	
Category	Total (A)	No. of employees/ workers covered (B)	% (B/A)	Total (C)	No. of employees/ workers covered (D)	% (D/C)
		Emp	oloyees			
Permanent	2,33,531	22,126	9.47	2,32,991	39,650	17%
Other than Permanent						
Total Employees	*2,33,531	22,126		2,32,991	39,650	17%
		Wo	orkers			
Permanent	NA	NA	NA	NA	NA	NA
Other than Permanent	NA	NA	NA	NA	NA	NA
Total Workers	NA	NA	NA	NA	NA	NA

<sup>\*</sup> Total employees inluding employees posted at foreign offices

#### 2. Details of minimum wages paid to employees and workers, in the following format:

		FY2025					FY2024				
Category	Total (A)		qual to nimum Wage		e than imum Wage	Total (D)		qual to nimum Wage	Min	e than imum Wage	
		No. (B)	% (B/A)	No. (C)	% (C/A)		No. (E)	% (E/D)	No. (F)	% (F/D)	
				Employ	ees						
Permanent	*2,33,078	Nil	NA	2,33,078	100	2,28,679	Nil	NA	2,28,679	100	
Male	1,68,176	Nil	NA	1,68,176	100	1,66,261	Nil	NA	1,66,261	100	
Female	64,902	Nil	NA	64,902	100	62,418	Nil	NA	62,418	100	
Other than Permanent	2,695	Nil	NA	2,695	100	3,175	Nil	NA	3,175	100	
Male	2,509	Nil	NA	2,509	100	2,970	Nil	NA	2,970	100	
Female	186	Nil	NA	186	100	205	Nil	NA	205	100	

<sup>\*</sup> Total employees not inluding employees posted at foreign offices

	FY2025					FY2024				
Category	Total (A)		qual to nimum Wage		e than imum Wage	Total (D)		qual to nimum Wage	Min	e than imum Wage
		No. (B)	% (B/A)	No. (C)	% (C/A)		No. (E)	% (E/D)	No. (F)	% (F/D)
				Wo	orkers					
Permanent	NA	NA	NA	NA	NA	NA	NA	NA	NA	NA
Male	NA	NA	NA	NA	NA	NA	NA	NA	NA	NA
Female	NA	NA	NA	NA	NA	NA	NA	NA	NA	NA
Other than Permanent	NA	NA	NA	NA	NA	NA	NA	NA	NA	NA
Male	NA	NA	NA	NA	NA	NA	NA	NA	NA	NA
Female	NA	NA	NA	NA	NA	NA	NA	NA	NA	NA

#### 3. Details of remuneration/salary/wages, in the following format:

#### a. Median remuneration / wages:

		Male		Female
	No.	Median remuneration/ salary/ wages of respective category	No.	Median remuneration/ salary/ wages of respective category
Board of Directors (BoD)*	5	40,96,686	-	-
Key Managerial Personnel <sup>#</sup>	19	61,37,099	3	68,66,782
Employees other than BoD and KMP	1,70,661	13,90,223	65,085	12,82,962
Workers	NA	NA	NA	NA

<sup>\*</sup> Details of Renumeration submitted include that of only Chairman & Whole Time Directors

#### b. Gross wages paid to females as % of total wages paid by the entity, in the following format:

	FY 2025	FY 2024
Gross wages paid to females as % of total wages	25.20%	24.66%

# 4. Do you have a focal point (Individual/ Committee) responsible for addressing human rights impacts or issues caused or contributed to by the business? (Yes/No)

Yes the Bank has different committees to address human rights impact and to address to the grievances raised by individuals..

<sup>#</sup> Details of Renumeration submitted include that of only KMP (Key Managerial Personnel) other than Chairman and Whole Time Directors (WTD)

### 5. Describe the internal mechanisms in place to redress grievances related to human rights issues.

State Bank of India (SBI) is actively committed to upholding human rights across its operations and has taken meaningful steps to address related grievances. Bank's Sustainability & Business Responsibility Policy promotes Human Rights through prohibition of human trafficking, forced labour, and child labour throughout all Bank's operations safeguarding rights of freedom of association, equal remuneration, and collective bargaining, applying to all employees, permanent and contractual, implementing processes, and remediation plans to address and mitigate human rights risks, among all stakeholders. To strengthen its human rights commitment, SBI has put in place specific processes to redress identify, address, and resolve risks affecting its stakeholders.

- Bank has Sanjeevani, a multimodal and integrated platform to handle all staff grievances including human rights issues with a well-defined escalation matrix, which serves as a platform for addressing employee concern efficiently and transparently.
- Bank has designated separate General Managers as Chief Liaison Officers (CLO) for SC/ST/PWD/EWS and OBC respectively. The liaison and compliant mechanism under the CLOs have enabled timely resolution of the grievances of the employees belonging to SC/ST/OBC/EWS/PWD categories. An Internal Grievances Redressal Committee (IGRC) for SCs and STs employees has been formed at the Corporate Centre for the resolution of cases that remain unresolved at the circle-level.
- For cases related to sexual harassment, the Bank has a dedicated Garima Policy for implementation of Sexual Harassment of Women at Workplace (Prevention, Prohibition and Redressal), Act 2013. Bank has GARIMA Portal in place wherein female employees can lodge their complaints related to Sexual harassment apart from manual submission.

#### 6. Number of Complaints on the following made by employees and workers:

		FY 2025			FY 2024	
Category	Filed during the year	Pending resolution at the end of year	Remarks	Filed during the year	Pending resolution at the end of year	Remarks
Sexual Harassment	36	9	All pending cases will be closed in the first quarter of FY 2025-26	45	8	Nil
Discrimination at workplace	302	0	Nil	342	0	Nil
Child Labour	0	0	Nil	0	0	Nil
Forced Labour/ Involuntary Labour	Ο	0	Nil	0	0	Nil
Wages	432	0	Nil	685	0	Nil

### 7. Complaints filed under the Sexual Harassment of Women at Workplace (Prevention, Prohibition and Redressal) Act, 2013, in the following format:

	FY 2025	FY 2024
Total Complaints reported under Sexual Harassment on of Women at Workplace (Prevention, Prohibition and Redressal) Act, 2013 (POSH)	36	45
Complaints on POSH as a % of female employees / workers	0.056	0.07
Complaints on POSH upheld	14	20

# 8. Mechanisms to prevent adverse consequences to the complainant in discrimination and harassment cases.

SBI's GARIMA Policy on sexual harassment of women at workplace (prevention, prohibition, and redressal) commits to ensuring that no woman who brings forward a harassment concern is subject to any form of reprisal. Any reprisal is subject to disciplinary action. Bank also ensures that the aggrieved woman or witnesses are not victimized or discriminated against while dealing with the complaints of sexual harassment. GARIMA portal has been specifically implemented for POSH related complaints. Strict confidentiality is maintained, and the details of the complaints are only available to the Internal Committee (IC), which takes appropriate steps for redressal of the complaints.

Further, the Bank's Whistle Blower Policy has in place distinct clauses for protection of the whistle blower, which ensures confidentiality and no adverse penal action against employees in retaliation to their disclosure of any wrongful conduct. Identity of the whistle-blower will not be disclosed to the investigating official.

### Do human rights requirements form part of your business agreements and contracts? (Yes/No)

Yes

Bank has in place Board approved Code of Ethics which expects all the employees to recognise and respect human rights and strive to promote it across the entire value chain comprising of customers, suppliers, and communities. Bank policies prohibit procuring goods & services from suppliers who do not respect human rights. Employees should also not indulge in abuse of human rights in any form- obvious or subtle. The Bank vendors and suppliers are expected to comply with all statutory regulations and adherence to laws addressing child, forced or trafficked labour.

Outsourcing policies of the Bank lays down the responsibility of compliance of applicable labour laws in particular laws relating to terminal benefits such as pension, gratuity, provident fund or other benefits and laws relating to contract labor, minimum wages etc. on the service providers in service level agreements.

#### 10. Assessments for the year:

	% of offices that were assessed (by entity or statutory authorities or third parties)
Child labor	NIL
Forced/involuntary labor	NIL
Sexual harassment	NIL
Discrimination at workplace	NIL
Wages	NIL

11. Provide details of any corrective actions taken or underway to address significant risks / concerns arising from the assessments at Question 10 above.

Not Applicable

#### **Leadership Indicators**

- 1. Details of a business process being modified / introduced as a result of addressing human rights grievances/complaints.
- During the reporting year, Bank conducted an internal 'Ethical Audit'. The audit focused on employee awareness of Bank's various policies such as the Code of Ethics, Anti-Bribery & Anti-Corruption Policy, Conflict of Interest Policy, Whistle Blower Policy, Garima Policy and their perception of the Bank's culture and their commitment to Bank's vision, mission, and values.
- Reinforcing Garima is an initiative focused on strengthening workplace dignity and zero tolerance for discrimination or harassment. Awareness programs on gender sensitivity, unconscious bias and respectful workplace conduct. Situational case study named as "GARIMA: How Aware are You" has been launched on International Women's Day. Through Reinforcing Garima, Bank is reinforcing its commitment to a workplace where every employee, regardless of gender is treated with dignity and respect.
- Training on the Government of India's reservation policies aids in its effective implementation. Bank conducted 13 training workshops on these policies, training 731 employees in FY 2024-25
- During the reporting year, the Bank conducted "Abhyuday 2.0" an annual employee engagement survey to gauge the engagement level of its employees and assess employee metrics related to job satisfaction, stress levels, purpose, and happiness of employees reaffirming our commitment to fostering on inclusive, supportive and high-performance work environment.
- 2. Details of the scope and coverage of any Human rights due diligence conducted.
- The Bank has put in place a system to rate borrowers on Environmental, Social, and Governance (ESG) criteria. The holistic view of ESG rating and CRA rating is taken into consideration at the sanction level. The ESG ratings consists of detailed value statements covering E, S and G concerns as per regulatory disclosure requirements also including number of complaints made by employees and workers on Working Condition (sexual harassment, discrimination at workplace, Child Labour, Forced Labour/Involuntary Labour, Wages, or other human rights related issues complaints) and health & safety which are pending resolution at the end of the year. The framework is applicable to existing/prospective borrowers with total exposure of over ₹ 100 crore for listed borrowers and over ₹ 250 crore for unlisted borrowers.
- During FY 2024-25, the National Commission for Scheduled Tribes and the National Commission for Backward Classes reviewed Bank's implementation of the Government of India's reservation policies. Additionally, the Parliamentary Committee on Welfare of SC/ST and the Parliamentary Committee on Welfare of Other Backward Classes conducted study visits to examine the representation of SC/ST and OBCs, respectively. All these statutory bodies appreciated Bank's meticulous compliance with GOI policies and expressed satisfaction with the welfare measures taken for the benefit of SC/ST/OBC/EWS/PWD.
- 3. Is the premise/office of the entity accessible to differently abled visitors, as per the requirements of the Rights of Persons with Disabilities Act, 2016?
- (i) SBI promotes inclusive banking with 92 % of the branches been made accessible to Divyangjans covering about 21% of total number of branches. The Bank also provides wheelchair facilities at approximately 4,753 branches, prioritizing branches with registered Divyangjan customers out of which 87.86% of the branches are accessible through ramp whereas 4.15% of the branches have been made accessible through alternate solutions such as portable ramp, provision of services on the ground floor as well as space at ATM.
- (ii) Bank also offers doorstep banking services for senior citizens and differently abled customers. Doorstep banking services with three free transactions in a month is offered to Divyangjans as an additional measure.

#### 4. Details on assessment of value chain partners:

	% of value chain partners (by value of business done with such partners) that were assessed
Sexual Harassment	NIL
Discrimination at workplace	NIL
Child Labour	NIL
Forced Labour/Involuntary Labour	NIL
Wages	NIL

5. Provide details of any corrective actions taken or underway to address significant risks / concerns arising from the assessments at Question 4 above.

Not Applicable

### PRINCIPLE 6: BUSINESSES SHOULD RESPECT AND MAKE EFFORTS TO PROTECT AND RESTORE THE ENVIRONMENT

#### **Essential Indicators**

1. Details of total energy consumption (in Joules or multiples) and energy intensity, in the following format:

Parameter	FY 2025 (GJ)	FY 2024 (GJ)
From renewable sources		
Total electricity consumption (A)	3,04,044	2,68,462
Total fuel consumption (B)	-	-
Energy consumption through other sources (C)	-	-
Total energy consumed from renewable sources (A+B+C)	3,04,044	2,68,462
From non-renewable source	es	
Total electricity consumption (D)	29,11,585	28,88,100
Total fuel consumption (E)	10,10,160	8,08,655
Energy consumption through other sources (F)	-	_
Total energy consumed from non- renewable sources (D+E+F)	39,21,745	36,96,755
Total energy consumed (A+B+C+D+E+F)	42,25,789	39,65,217
Energy intensity per rupee of turnover (Total energy consumed / Revenue from domestic operations in crores)	8.78	9.28
Energy intensity per rupee of turnover adjusted for Purchasing Power Parity (PPP)	18.14	17.35
(Total energy consumed / Revenue from domestic operations adjusted for PPP) (Revenue in USD Mn)		
Energy intensity in terms of physical output	-	-
Energy intensity (optional) – Total energy consumed/Full time employees	17.92	17.10

Note: Energy consumed from fuels include energy from consumption of petrol and diesel in company-owned vehicles and Bank owned/rented DG sets

- Calculation methodology for electricity and diesel consumption is given in Natural capital chapter
- Energy intensity has been computed based on revenue from domestic operations which includes Interest Earned under Schedule 13 and Other Income, excluding profit/(loss) on sale of buildings & other assets (net) earned under Schedule 14 of the Audited Standalone Financial Statements of the Bank.
- Energy intensity per rupee of turnover adjusted for Purchasing Power Parity (PPP) has been recalculated for FY 2024. Last year it was reported without adjusting for conversion factor. For the purpose of calculation of intensity adjusted Purchasing Power parity (PPP), conversion factor@ INR 20.66 per USD for FY 2025 and INR 20.43 per USD for FY 2024 as per IMF has been considered.
- PPP rate for India available at: https://www.imf.org/external/datamapper/PPPEX@WEO/OEMDC has been used.

Note: Indicate if any independent assessment/ evaluation/assurance has been carried out by an external agency? (Y/N) If yes, name of the external agency.

Yes, Reasonable Assurance has been carried out by Bank's Statutory Central Auditor - Rama K Gupta & Co. for BRSR Core as per SEBI guidelines.

2. Does the entity have any sites / facilities identified as designated consumers (DCs) under the Performance, Achieve and Trade (PAT) Scheme of the Government of India? (Y/N) If yes, disclose whether targets set under the PAT scheme have been achieved. In case targets have not been achieved, provide the remedial action taken, if any.

Y 2024-25

3. Provide details of the following disclosures related to water, in the following format:

Parameter	FY 2025	FY 2024
Water withdrawal by source (in kilolitres)		
(i) Surface water	-	-
(ii) Groundwater	-	1,62,324
(iii) Third party water	28,22,203	26,33,835
(iv) Seawater / desalinated water	-	NIL
(v) Others	-	NIL
Total volume of water withdrawal (in kilolitres) (i + ii + iii + iv + v)	28,22,203	27,96,159
Total volume of water consumption (in kilolitres)	15,67,890	27,96,159
Water intensity per rupee of turnover (Water consumed / turnover)	3.26	6.55
Total volume of Water consumption / Revenue from domestic operations in crores		
Water intensity per rupee of turnover adjusted for Purchasing Power Parity (PPP)	6.73	12.24
(Total water consumption / Revenue from domestic operations adjusted for PPP) (Revenue in USD Mn)		
Water intensity in terms of physical output		
Water intensity (optional) –Total volume of Water consumption / Full time employees	6.65	12.06

#### Note:

- Water withdrawal is estimated based on the document by the Central Ground Water Authority (CGWA) which specifies estimated consumptions to be 45 Litres per head per working day for offices. This amount is recorded as Water withdrawn from third party sources.
- Thus, Water withdrawal has been calculated by multiplying the number of employees by the stipulated 45 litres per head per working day.
- Based on the Central Ground Water Authority (CGWA) 2016 document, "Estimation of water requirement for drinking and domestic use" - water consumption of offices for domestic usage is 25 and flushing usage is 20 liters per head per day. Hence the total water consumption has been calculated by multiplying the number of employees by the stipulated 25 litres per head per working day.
- Last year's Water consumption was taken as equivalent to withdrawal calculated by considering 45 litres per head per working day.
- Water intensity per rupee of turnover adjusted for Purchasing Power Parity (PPP) has been recalculated for FY 2024. Last year it was reported without adjusting for conversion factor. For the purpose of calculation of intensity adjusted Purchasing Power parity (PPP), conversion factor@ INR 20.66 per USD for FY 2025 and INR 20.43 per USD for FY 2024 as per IMF has been considered.

• PPP rate for India available at: https://www.imf.org/external/datamapper/PPPEX@WEO/OEMDC has been used.

Note: Indicate if any independent assessment/ evaluation/assurance has been carried out by an external agency? (Y/N) If yes, name of the external agency.

Yes, Reasonable Assurance has been carried out by Bank's Statutory Central Auditor – Rama K Gupta & Co. for BRSR Core as per SEBI guidelines..

#### 4. Provide details of the following disclosures related to water, in the following format:

Parameter	FY 2025	FY 2024					
Water discharge by destination and level of treatme	Water discharge by destination and level of treatment (in kilolitres)						
(i) To Surface water	Nil	Nil					
- No treatment	_	-					
- With treatment – please specify level of treatment	-	-					
(ii) To Groundwater	Nil	Nil					
- No treatment	-	-					
- With treatment – please specify level of treatment	-	-					
(iii) To Seawater	Nil	Nil					
- No treatment		_					
- With treatment – please specify level of treatment		-					
(iv) Sent to third parties	Nil	Nil					
- No treatment	-	-					
- With treatment – please specify level of treatment		<del>-</del>					
(v) Others	12,54,312	12,42,737					
- No treatment	11,35,544.06	12,42,737					
- With treatment – primary level of treatment	1,18,768.3	-					
Total water discharged (in kiloliters)	12,54,312	12,42,737					

#### Note:

- Total water discharged has been calculated by multiplying the number of employees by the stipulated 20 litres per head per working day.
- Water treatment with Primary level figures of water treatment through 30 STPs installed at major establishments/offices during FY2024-25.

Note: Indicate if any independent assessment/ evaluation/assurance has been carried out by an external agency? (Y/N) If yes, name of the external agency.

Yes, Reasonable Assurance has been carried out by Bank's Statutory Central Auditor – Rama K Gupta & Co for BRSR Core as per SEBI guidelines.

5. Has the entity implemented a mechanism for Zero Liquid Discharge? If yes, provide details of its coverage and implementation.

No.

The Bank's operations do not result in generation of industrial wastewater. However, to treat domiciliary wastewater the Bank has installed Sewage Treatment Plants (STPs) at 30 of our larger premises.

# 6. Please provide details of air emissions (other than GHG emissions) by the entity, in the following format:

Given our sector details of air emissions other than GHG is not material to us.

Parameter	Please specify unit	FY 2025	FY 2024
NOx	-	NA	
SOx	-	NA	-
Particulate matter (PM)	-	NA	-
Persistent organic pollutants (POP)	-	NA	-
Volatile organic compounds (VOC)	-	NA	-
Hazardous air pollutants (HAP)	-	NA	-
Others – please specify	-	NA	-

Note Given the nature of Bank's operations, emissions other than GHG is not material to the Bank.

Note: Indicate if any independent assessment/ evaluation/assurance has been carried out by an external agency? (Y/N) If yes, name of the external agency.

# 7. Provide details of greenhouse gas emissions (Scope 1 and Scope 2 emissions) & its intensity, in the following format:

Parameter	Unit	FY 2025	FY 2024
Total Scope 1 emissions (Break-up of the GHG into ${\rm CO_2}$ , CH4, N2O, HFCs, PFCs, SF6, NF3, if available)	Metric tonnes of CO <sub>2</sub> equivalent	49,583	1,47,241
Total Scope 2 emissions (Break-up of the GHG into CO2, CH4, N2O, HFCs, PFCs, SF6, NF3, if available)	Metric tonnes of CO <sub>2</sub> equivalent	6,56,819	6,22,670
Total Scope 1 and Scope 2 emissions per rupee of turnover	MtCO <sub>2</sub> e/₹ crore	1.47	1.80
(Total Scope 1 and Scope 2 GHG emissions / Revenue from domestic operations in crores)			
Total Scope 1 and Scope 2 emission intensity per rupee of turnover adjusted for Purchasing Power Parity (PPP)	MtCO <sub>2</sub> e/ Revenue from operations	3.03	3.37
(Total Scope 1 and Scope 2 GHG emissions / Revenue from domestic operations adjusted for PPP) (Revenue in USD Mn)	adjusted for PPP)		
Total Scope 1 and Scope 2 emission intensity (optional) – Total Scope 1 and 2 Emissions / Full time employees	MtCO <sub>2</sub> e/FTE	3.00	3.32

Note: Scope 1 emissions include emissions from Bank-owned cars, Bank-owned diesel gensets, fugitive emissions from air conditioners and fire extinguishers. Calculation methodology for which is given in Natural capital chapter. Further the emission factors as per Intergovernmental Panel on Climate Change (IPCC) guidelines 2006 have been applied to the calculated quantities for calculating emissions.

• Fugitive emissions for fire extinguishers on leakage from USEPA's guidance, with Global Warming Potential (GWP) values derived from the IPCC Sixth Assessment Report (AR 6).

- For air conditioners (ACs), refrigerant leakage as considered from Council on Energy, Environment and Water (CEEW) and GWP derived factors from IPCC AR 6.
- For Scope 2 emissions grid emission factor from Version 19 of the Central Electrical Authority's CO2 database.
- Scope 1 & 2 emission intensity has been computed based on revenue from domestic operations which includes Interest Earned under Schedule 13 and Other Income, excluding profit/(loss) on sale of buildings & other assets (net) under Schedule 14 of the Audited Standalone Financial Statements of the Bank.
- Scope 1 and Scope 2 emission intensity per rupee of turnover adjusted for Purchasing Power Parity has been recalculated for FY 2024. Last year it was reported with out adjusting for conversion factor. For the purpose of calculation of intensity adjusted Purchasing Power parity (PPP), conversion factor@ INR 20.66 per USD for FY 2025 and INR 20.43 per USD for FY 2024 as per IMF has been considered.
- PPP rate for India available at: https://www.imf.org/external/datamapper/PPPEX@WEO/OEMDC has been used.

Note: Indicate if any independent assessment/ evaluation/assurance has been carried out by an external agency? (Y/N) If yes, name of the external agency.

Yes, Reasonable Assurance has been carried out by Bank's Statutory Central Auditor – Rama K Gupta & Co for BRSR Core as per SEBI guidelines.

## 8. Does the entity have any project related to reducing Green House Gas emission? If Yes, then provide details.

Yes, the Bank has undertaken projects for reduction for greenhouse gas emissions. Below mentioned are the initiatives:

Saving paper through YONO	Digitisation of Bank's products and processes through YONO plays a vital role in reducing paper usage at the Bank.	Through the digitilisation of existing processes and the development of new digital products, SBI has achieved paper savings of approx 380.3 lakh pages
Green Power through DISCOM	SBI procures green power through DISCOMs at 59 of its large establishments.	15,690 MtCO <sub>2</sub> e of emissions avoided by procuring 2.16 crore units of green power.
Power through wind	The Bank owns 10 windmills with an installed capacity of 15 MW	7,687 MtCO <sub>2</sub> e emissions avoided by procuring wind power through open access
e-waste recycling	Bank ensures safe and responsible disposal of electronic waste generated through its operational activities in conformance with its e-waste policy. Bank encourages disposal of battery waste under buyback scheme.	168.7 MT of e-waste was given to authorised e-waste vendors. 846 MT of battery waste disposed under buy back
Solar Installations	As on 31.03.2025, 1,013 buildings and 3,534 ATMs have solar roof top installations with total >31 MW	38,024 MtCO <sub>2</sub> e emissions avoided through solar installations

In FY 2025 Bank has shifted 41 more buildings to green power totalling 59 buildings now operating on renewable energy. This transition offsets approximately 2.16 crore units of conventional grid electricity with green energy annually, equivalent to around 22 MWp of solar capacity, resulting in an emission avoidance of 15,690 tonnes of  $CO_2e$  emissions. Bank has also achieved IGBC Green Building Certifications under different ratings Platinum, Gold, Silver and Net Zero operations for 16 additional buildings in FY 2024-25 taking the total to 61 certified buildings across the country reflecting the Bank's commitment to sustainable infrastructure.

#### 9. Provide details related to waste management by the entity, in the following format:

Parameter	FY 2025	FY 2024
Total Waste Generated (in metric to	onnes)	
Plastic waste (A)	683.42	594.00
E-waste (B)	215.90	197.78
Bio-medical waste (C)	-	-
Construction and demolition waste (D)	-	-
Battery waste (E)	879.16	704.88
Radioactive waste (F)	_	-
Other Hazardous waste. Please specify, if any. (G)	_	-
Paper Waste (H)	1657.04	3042.68
Other Non-hazardous waste generated (I). Food Waste (Break-up by composition i.e. by materials relevant to the sector)	1490.78	2179.18
Total (A+B + C + D + E + F + G + H+I)	4926.30	6718.52
Waste intensity per rupee of turnover. (Total waste generated / Revenue from domestic operations in crores)	0.010	0.016
Waste intensity per rupee of turnover adjusted for Purchasing Power Parity (PPP) (Total waste generated / Revenue from domestic operations adjusted for PPP) (Revenue in USD Mn)	0.021	0.029
Waste intensity in terms of physical output	-	-
<b>Waste intensity (optional)</b> – Total waste generated/ Full time employees	0.021	0.029
For each category of waste generated, total waste recovered other recovery operations (in metric		e-using or
Category of waste	Plastic	
(i) Recycled	84.00	153.08
(ii) Re-used	-	-
(iii) Other recovery operations	-	-
Total	84.00	153.08
Category of waste	Paper	
(i) Recycled	487.09	675.13
(ii) Re-used	-	-

Parameter	FY 2025	FY 2024
	otal waste recovered through recycling, re perations (in metric tonnes)	e-using or
Total	487.09	675.13
Category of waste	E-waste	
(i) Recycled	9.27	12.09
(ii) Re-used	1.00	2.00
(iii) Other recovery operations	-	21.98
Total	10.27	36.0
Category of waste	Other Non-hazardous waste (f	ood waste
(i) Recycled	262.67	869.58
(ii) Re-used	-	
(iii) Other recovery operations	-	
Total	262.67	869.58
Category of waste	Battery	
(i) Recycled	-	23.00
(ii) Re-used	-	(
(iii) Other recovery operations	-	497.44
Total	-	520.44
For each category of waste generated, to	tal waste disposed by nature of disposal etric tonnes)	method (in
Category of waste	Plastic	
(i) Incineration	-	
(ii) Landfilling	599.29	440.9
(iii) Other disposal operations	-	
Total	599.29	440.9
Category of waste	Paper	
(i) Incineration	-	
(ii) Landfilling	1,169.78	2,367.5
(iii) Other disposal operations	-	
Total	1,169.78	2,367.5
Category of waste	E Waste	
(i) Incineration	0.75	2.00
(ii) Landfilling	-	5.00
(iii) Other disposal operations	204.85	154.7
Total	205.60	161.7

Parameter	FY 2025	FY 2024			
For each category of waste generated, total waste disposed by nature of disposal method (in metric tonnes)					
Category of waste Other Non-hazardous (food waste)					
(i) Incineration	-	-			
(ii) Landfilling	1,227.78	1,309.60			
(iii) Other disposal operations	-	-			
Total	1,277.78	1,309.60			
Category of waste	Battery				
(i) Incineration	33.24	0			
(ii) Landfilling	0	0			
(iii) Other disposal operations (buyback by vendors)	845.92	184.44			
Total	879.16	184.44			

- The Bank ensures safe and responsible disposal of electronic waste generated in its operational activities in conformance with its e-waste policy. The Bank encourages disposal of battery waste under a buyback scheme. Plastic Waste crushers are installed at various offices.
- Calculation methodology has been mentioned under waste in Natural Capital chapter.
- E waste and battery waste under buy back has been considered under other disposal operations.
- Waste intensity per rupee of turnover adjusted for Purchasing Power Parity (PPP) has been recalculated for FY 24.Last year, it was reported with out adjusting for conversion factor. For the purpose of calculation of intensity adjusted Purchasing Power parity (PPP), conversion factor@ INR 20.66 per USD for FY 2025 and INR 20.43 per USD for FY 2024 as per IMF has been considered.
- PPP rate for India available at: https://www.imf.org/external/datamapper/PPPEX@WEO/OEMDC has been used.

Note: Indicate if any independent assessment/ evaluation/assurance has been carried out by an external agency? (Y/N) If yes, name of the external agency.

Yes, Reasonable Assurance has been carried out by Bank's Statutory Central Auditor – Rama K Gupta & Co. for BRSR Core as per SEBI guidelines.

10. Briefly describe the waste management practices adopted in your establishments. Describe the strategy adopted by your company to reduce usage of hazardous and toxic chemicals in your products and processes and the practices adopted to manage such wastes.

SBI follows a comprehensive waste management approach based on the Reduce, Reuse, Recycle (3R) principle, ensuring efficient waste segregation, recycling, and disposal. The Bank continuously refines its policies to uphold environmental responsibility. Among various waste categories, e-waste is a key focus area due to its environmental impact. To address this, SBI has implemented a dedicated e-waste policy to ensure the safe and responsible disposal, proper recording, and transparent reporting of electronic waste. The Bank encourages disposal of battery waste under buy back scheme. Plastic bottle crushers are also installed at various offices. 168.7 tonnes of e-waste and 846 tonnes of battery waste have been disposed through authorised vendors.

Bank is also promoting & expanding digital solutions for A/c opening, end to end loan journeys, documentation, internal operations to reduce paper usage. Bank's YONO platform offers digitized products and services reducing paper usage and need for Branch visit. Bank also promotes Green Banking initiatives such as Green Pin, Green remit card, Green channel counter, cheque deposit kiosk, virtual debit card. To reduce dependency on physical plastic debit card, Bank has enabled cardless cash withdrawals through Bank's ATMs/ADWMs using Bank's YONO app and other UPI apps. The Bank has also reduced paper-based communication by shifting to digital marketing campaigns,

personalized WhatsApp outreach, emailers, and SMS messaging. All these measures have reduced paper usage in the Bank substantially, saving 380.39 lakh pages of paper.

Additionally, Natural Resource Management, including responsible waste disposal (both hazardous and non-hazardous), is a key focus under SBI's Sustainability and Business Responsibility Policy, reinforcing its commitment to environmental stewardship.

11. If the entity has operations/offices in/around ecologically sensitive areas (such as national parks, wildlife sanctuaries, biosphere reserves, wetlands, biodiversity hotspots, forests, coastal regulation zones etc.) where environmental approvals/clearances are required, please specify details in the following format:

SBI has operations or offices across the country. Bank's branches are opened at all types of centers with proper licence for conducting business and all clearances/approvals are complied.

S. No.	Location of operations/offices	Type of operations	Whether the conditions of environmental approval / clearance are being complied with? (Y/N) If no, the reasons thereof and corrective action taken, if any.
	Nil	Not Available	Not Available

12. Details of environmental impact assessments of projects undertaken by the entity based on applicable laws, in the current financial year:

Name and brief details of project	EIA Notification No.	Date	Whether conducted by independent external agency (Yes / No)	Results communicated in public domain (Yes/No)	Relevant Web link
Nil	NA	NA	NA	NA	NA

13. Is the entity compliant with the applicable environmental law/ regulations/ guidelines in India, such as the Water (Prevention and Control of Pollution) Act, Air (Prevention and Control of Pollution) Act, Environment protection act and rules thereunder (Y/N). If not, provide details of all such non-compliances, in the following format:

Yes, the Bank complies with all the applicable environmental law/ regulations/ guidelines in India, such as the Water (Prevention and Control of Pollution) Act, Air (Prevention and Control of Pollution) Act, Environment protection act and rules thereunder.

S. No.	Specify the law / regulation / guidelines which was not complied with	Provide details of the non- compliance	Any fines / penalties / action taken by regulatory agencies such as pollution control boards or by courts	Corrective action taken, if any
-----------	-----------------------------------------------------------------------------------	-------------------------------------------------	-----------------------------------------------------------------------------------------------------------------------	------------------------------------

The Bank complies with all applicable laws. There has been no instances of non-compliances with respect to above mentioned regulations.

#### **Leadership Indicators**

1. Water withdrawal, consumption, and discharge in areas of water stress (in kilolitres):

For each facility / plant located in areas of water stress, provide the following information:

- (i) Name of the area
- (ii) Nature of operations
- (iii) Water withdrawal, consumption, and discharge in the following format:

Parameter	FY 2025	FY 2024
Water withdrawal by source (	(in kilolitres)	
(i) Surface water	-	-
(ii) Groundwater	_	_
(iii) Third party water	_	_
(iv) Seawater / desalinated water	-	-
(v) Others	-	-
Total volume of water withdrawal (in kilolitres)	_	-
Total volume of water consumption (in kilolitres)	_	-
Water intensity per rupee of turnover (Water consumed / turnover)	-	-
Water intensity (optional) – the relevant metric may be selected by the entity	-	-
Water discharge by destination and level o	of treatment (in kild	litres)
(i) Into Surface water	-	-
- No treatment	-	-
- With treatment – please specify level of treatment	-	-
(ii) Into Groundwater	-	-
- No treatment	-	-
- With treatment – please specify level of treatment	-	-
(iii) Into Seawater	-	-
- No treatment	-	-
- With treatment – please specify level of treatment	-	-
(iv) Sent to third parties	-	-
- No treatment	_	_
- With treatment – please specify level of treatment	-	-
(v) Others	-	_
- No treatment	_	_
- With treatment – please specify level of treatment	_	_
Total water discharged (in kilolitres)	_	_

Note: Indicate if any independent assessment/ evaluation/assurance has been carried out by an external agency? (Y/N) If yes, name of the external agency.

#### 2. Please provide details of total Scope 3 emissions & its intensity, in the following format:

Parameter	Unit	FY 2025	FY 2024
Total Scope 3 emissions (Break-up of the GHG into CO2, CH4, N2O, HFCs, PFCs, SF6, NF3, if available)	Metric tonnes of CO <sub>2</sub> equivalent	48,494	41,500.63
Total Scope 3 emissions per rupee of turnover	MtCO₂e/₹ crore	0.10	0.09
Total Scope 3 emission intensity (optional) – (Total Scope 3 emissions/Full time employees)	MtCO <sub>2</sub> e/FTE	0.20	0.18

#### Note:

- Scope 3 includes Waste generated in operations (Category-5) and Business Travel (Category-6)
- The methodology for calculation of Emissions under Scope 3 is reported in the Natural Capital chapter.

Indicate if any independent assessment/ evaluation/assurance has been carried out by an external agency? (Y/N) If yes, name of the external agency.

Yes, Bank has obtained limited assurance of its scope-3 GHG emissions by Bank's Statutory Central Auditor RGN Price & Co.

3. With respect to the ecologically sensitive areas reported at Question 11 of Essential Indicators above, provide details of significant direct & indirect impact of the entity on biodiversity in such areas along-with prevention and remediation activities.

Given the nature of our business, we do not have significant direct impact on biodiversity. However, to ensure that Bank's large borrowers are in compliance with environmental guidelines, the Bank has put in place a system to rate borrowers on Environmental, Social, and Governance (ESG) criteria. The holistic view of ESG rating and CRA rating is taken into consideration at the sanction level. The ESG ratings consists of detailed value statements covering environment related parameters as per regulatory disclosure requirements.

4. If the entity has undertaken any specific initiatives or used innovative technology or solutions to improve resource efficiency, or reduce impact due to emissions / effluent discharge / waste generated, please provide details of the same as well as outcome of such initiatives, as per the following format:

S. No	Initiative undertaken	Details of the initiative (Web- link, if any, may be provided along with summary)	Outcome of the Initiative
1	Digitalization and automation of Banking Processes	Bank's flagship initiative YONO for extensive digitalisation of products and services across segments	The initiative is promoting digital products & services thereby reducing paper usage and branch visits thus leading to resource efficiency through paper saving.
2	Green Building Certification	As on 31.03.25, 61 of bank's buildings has been certified green by Indian green Building council (IGBC).	The initiative has led to optimisation in use of natural resources and increase in green cover at the premises.
3.	Installation of Plastic Crushing machines	Bank has installed around 20 PET Bottle crushing machines across India for reducing plastic waste	Safe and responsible disposal of plastic waste is ensured.

S. No	Initiative undertaken	Details of the initiative (Web-link, if any, may be provided along with summary)	Outcome of the Initiative
4.	Installation of Electric Vehicle Chargers	Bank has installed 48 EV chargers at its large establishments to maximise use of electric vehicles by staff.	Increase in use of electric vehicles by staff
5.	Rainwater Harvesting	Bank has installed rainwater harvesting measures at 542 locations	The initiative has led to water efficiency and use of recycle water for internal use.
6.	Sewage Treatment Plant (STP)	The Bank's STPs across India manage waste generated by large establishments	30 STPs, help in treatment of wastewater for internal use.
7.	Solar installations in Bank buildings	4,534 of Bank's buildings have solar roof top installations	Aggregate capacity of solar installations over 31 MW saved 38,024 MtCO2e emissions
8.	Green tariff Procurement	Procured Green energy for 59 buildings to reduce emissions due to grid electricity	This offsets approx. 2.16 cr units of conventional grid electricity with green energy annually equivalent to around 22 MwP of solar capacity.

Some other important initiatives of the bank are:

- ATM Upgradation: SBI has replaced 11,663 ATMs with energy-efficient models in FY 2024-25 and plans to upgrade 43,000+ machines by FY 2025-26.
- Paperless Transactions: SBI has eliminated most paper-based ATM slips, replacing them with SMS alerts and introduced the "Green PIN" for debit cards.
- Energy Conservation: Solar power systems are being installed in ATM lobbies, and low-usage machines are powered down at night to save electricity.
- Digital Signage Boards: SBI plans to install digital signage screens at select ATM lobbies to showcase banking products, reducing the use of printed materials.
- End to end digitisation of loan products

More details in Natural capital chapter

# 5. Does the entity have a business continuity and disaster management plan? Give details in 100 words/ web link.

Bank has in place Board approved Business Continuity and Operational resilience Policy which brings out a (i) Comprehensive framework: Objective, Approach, Key Terms and Concepts;, (ii) Reporting Structure: Incident Command Structure and Communication Plan; and (iii) Roles and Responsibilities of different stakeholders. To ensure that the Bank's operations can continue without any disruptions, even in the face of natural calamities the Business Continuity and Operational Resilience (BC & OR) Policy and Manual has been implemented. By adhering to industry-leading best practices, complying with ISO 22301:2012, and regularly reviewing and evaluating the Business Continuity Plan, the Bank is well-prepared to navigate any potential disruptions and maintain its operational resilience. Individual business and operational units at the Bank have developed and implemented contingency plans, BC&OR strategies, and DRPs in alignment with these policies, with regular testing conducted to maintain preparedness for potential disruptions.

Besides the Bank-wide BC&OR Policy, a comprehensive Business Continuity Management (BCM) Policy is also in place in the Bank to deal with IT Applications & Operations. Bank's Outsourcing Policy also incorporates the provisions of Business Continuity Planning in respect of outsourced activities.

These measures highlight SBI's proactive approach to risk management, ensuring the interest of its stakeholders and the continuity of critical functions.

6. Disclose any significant adverse impact to the environment, arising from the value chain of the entity. What mitigation or adaptation measures have been taken by the entity in this regard?

Bank recognizes the pivotal role the banking sector plays in promoting climate resilience, transitioning towards a carbon-neutral economy, to address potential environmental impacts from its diverse financing portfolio, including emission-intensive sectors, SBI has implemented an Environmental, Social, and Governance (ESG) rating system. This system evaluates borrowers on ESG criteria, integrating these ratings with Credit Risk Assessment (CRA) during the sanctioning process. The framework applies to existing or prospective borrowers with total exposures exceeding  $\frac{1}{2}$  100 crore for listed entities and  $\frac{1}{2}$  250 crore for unlisted ones. Additionally, SBI is actively working to calculate emissions from its financed portfolio to develop a roadmap towards achieving net-zero emissions.

In its commitment to sustainable investments, SBI has invested in initiatives like the Neev Fund, targeting companies that generate economic, social, and environmental benefits in India, focusing on sectors such as renewable energy, agricultural supply chains, education, healthcare, and waste management.

7. Percentage of value chain partners (by value of business done with such partners) that were assessed for environmental impacts.

The Bank has planned to assess its value chain partners on the environment impacts in the subsequent years based on regulatory guidelines and shall take appropriate corrective and mitigation measures.

- 8. How many Green Credits have been generated or procured:
- a. By the listed entity Nil
- b. By the top ten (in terms of value of purchases and sales, respectively) value chain partners Nil

# PRINCIPLE 7 BUSINESSES, WHEN ENGAGING IN INFLUENCING PUBLIC AND REGULATORY POLICY, SHOULD DO SO IN A MANNER THAT IS RESPONSIBLE AND TRANSPARENT

#### **Essential Indicators**

1.a. Number of affiliations with trade and industry chambers/associations.

The Bank has affiliation with eight (8) national industry associations/chambers.

b. List the top 10 trade and industry chambers/ associations (determined based on the total members of such body) the entity is a member of/ affiliated to

S. No.	Name of the trade and industry chambers/ associations	Reach of trade and industry chambers/associations (State/National)
1.	Indian Banks' Association (IBA)	National
2.	Indian Institute of Banking and Finance (IIBF)	National
3.	Federation of Indian Chambers of Commerce and Industry (FICCI)	National
4.	Confederation of Indian Industry (CII)	National
5.	The Associated Chambers of Commerce and Industry of India (ASSOCHAM)	National
6.	Progress, Harmony and Development Chamber of Commerce and Industry (PHDCCI)	National
7.	Secondary Loan Market Association (SLMA)	National
8.	United Nations Global Compact Network India (UNGCNI)	International

2. Provide details of corrective action taken or underway on any issues related to anti-competitive conduct by the entity, based on adverse orders from regulatory authorities.

·
Nil

#### **Leadership Indicators**

1. Details of public policy positions advocated by the entity:

S. No.	Public Policy Advocated	Method resorted for such advocacy	Whether information available in public domain (Y/N)?	Frequency of Review by Board (Annually/ Half yearly/ Quarterly / Others – please specify)	Web Link, if available
1.	Nil	Nil	Nil	Nil	

247

# PRINCIPLE 8 BUSINESSES SHOULD PROMOTE INCLUSIVE GROWTH AND EQUITABLE DEVELOPMENT

#### **Essential Indicators**

1. Details of Social Impact Assessments (SIA) of projects undertaken by the entity based on applicable laws, in the current financial year.

The Bank has not conducted any social impact assessments of projects as per the applicable laws. Given the nature of business of the Bank this is not applicable.

Name and brief of the project	SIA Notification No.	Date of Notification	Whether conducted by independent in external agency (Y/N)	Results communicated in public domain (Y/N)	Relevant web link
-------------------------------------	----------------------------	-------------------------	--------------------------------------------------------------------	------------------------------------------------------	----------------------

Nil

2. Provide information on project(s) for which ongoing Rehabilitation and Resettlement (R&R) is being undertaken by your entity, in the following format:

Not applicable to the Bank.

|--|

Not Applicable

3. Describe the mechanisms to receive and redress grievances of the community.

The SBI Foundation, the CSR arm of the Bank, is committed to uplifting economically and socially disadvantaged communities while effectively addressing their grievances. The Bank's operations are designed to avoid adverse impacts on nearby communities. For grievance redressal, customers and communities have multiple channels to voice concerns, provide feedback or offer suggestions regarding the Bank's services and products. This includes a 24/7/365 Contact Centre with IVR, toll-free numbers and other accessible options.

4. Percentage of input material (inputs to total inputs by value) sourced from suppliers:

	FY 2025	FY 2024
Directly sourced from MSMEs/small producers*	0.10%	0.11%
Directly from within India	97.23%	97.23%

\*Represents procurement through MSME as a percentage of total purchases which consists of revenue purchases (excluding depreciation, insurance and such other items), capital expenditure plus assets under construction.

5. Job creation in smaller towns – Disclose wages paid to persons employed (including employees or workers employed on a permanent or non-permanent / on contract basis) in the following locations, as % of total wage cost

Location	FY 2025	FY 2024
Rural	14.12	14.13
Semi-urban	23.84	24.43
Urban	28.46	28.47
Metropolitan	33.57	32.98

(Place to be categorized as per RBI Classification System - rural/semi-urban/urban/metropolitan)

#### **Leadership Indicators**

1. Provide details of actions taken to mitigate any negative social impacts identified in the Social Impact Assessments (Reference: Question 1 of Essential Indicators above):

Not Applicable to the Bank

Details of negative social impact identified	Corrective action taken
Not Applicable	

2. Provide the following information on CSR projects undertaken by your entity in designated aspirational districts as identified by government bodies:

S.No.	State	Aspirational District	CSR Expenditure (₹)
		Alluri Sitharamaraju	37,24,804.00
1	Andhra Pradesh	Parvatipuram Manyam	13,87,140.00
		YSR Kadapa	16,11,131.00
2	Arunachal Pradesh	Namsai	4,80,000.00
3	Assam	Goalpara	60,49,706.00
		Araria	6,30,900.00
		Aurangabad	4,68,460.00
		Begusarai	1,55,000.00
,	Dile	Gaya	25,72,578.00
4	Bihar	Katihar	3,13,400.00
		Muzaffarpur	1,20,40,058.00
		Nawada	2,98,650.00
		Sitamarhi	17,86,460.00
		Bastar	4,93,000.00
		Bijapur	2,97,000.00
		Dantewada	3,00,000.00
	Chhattisgarh	Kanker	2,97,000.00
_		Kondagaon	5,96,000.00
5		Korba	12,75,607.14
		Mahasamund	51,23,622.00
		Narayanpur	7,96,000.00
		Rajnandgaon	7,93,000.00
		Sukma	9,93,000.00
	Cairant	Narmada	8,82,769.78
6	Gujarat	Dahod	9,03,900.00

S.No.	State	Aspirational District	Amount spent (In ₹)
7	Himachal Pradesh	Chamba	4,00,000.00
		Baramula	1,66,600.00
8	Jammu & Kashmir	Kupwara	3,07,000.00
		Bokaro	3,99,948.00
		Chatra	2,01,544.00
		Dumka	1,72,752.00
		Garhwa	3,59,900.00
		Giridih	2,59,128.00
		Godda	1,58,356.00
		Gumla	1,58,356.00
		Hazaribagh	7,97,321.00
		Khunti	1,00,772.00
9	Jharkhand	Latehar	43,188.00
		Lohardaga	25,29,168.00
		Pakur	1,43,960.00
		Palamu	3,45,504.00
		Pashchimi Singhbhum	2,15,940.00
		Purbi Singhbhum	2,87,920.00
		Ramgarh	4,13,968.00
		Ranchi	50,81,490.00
		Sahibganj	18,75,684.16
		Simdega	1,58,356.00
10	Varnataka	Yadgir	5,25,000.00
10	Karnataka	Raichur	5,23,635.00
11	Kerala	Wayanad	2,08,63,419.00
	Madhya Pradesh	Barwani	5,75,000.00
		Chhatarpur	10,31,161.50
		Damoh	5,00,000.00
10		Guna	12,45,000.00
12		Khandwa	54,48,007.34
		Rajgarh	15,70,000.00
		Singrauli	10,85,000.00
		Vidisha	6,30,000.00

S.No.	State	Aspirational District	Amount spent (In ₹)
13	Maharashtra	Osmanabad	10,19,400.00
14	Manipur	Chandel	4,00,000.00
15	Mizoram	Mamit	6,00,000.00
		Bolangir	6,56,550.00
		Nuapada	42,000.00
		Dhenkanal	2,00,000.00
		Gajapati	1,00,000.00
		Kalahandi	2,70,000.00
16	Odisha	Kandhamal	26,60,000.00
		Koraput	23,46,322.00
		Malkangiri	18,80,942.00
		Nabarangpur	16,80,942.00
		Rayagada	24,09,923.00
		Ferozepur	10,60,257.00
17	Punjab	Moga	20,130.00
		Dholpur	4,93,400.00
		Karauli	1,21,000.00
18	Rajasthan	Jaisalmer	27,27,550.00
		Sirohi	30,62,724.00
		Baran	94,620.00
19	Sikkim	Soreng	10,52,380.00
		Ramanathapuram	12,35,640.00
20	Tamil Nadu	Virudhunagar	11,15,640.00
		Asifabad	8,44,300.00
21	Telangana	Bhupalapally	8,60,820.00
		Bhadradri-Kothagudem	13,80,490.00

S.No.	State	Aspirational District	Amount spent (In ₹)
		Bahraich	2,35,10,228.11
		Balrampur	14,11,000.00
		Shrawasti	8,50,000.00
		Chitrkoot	15,93,000.00
22	Uttar Pradesh	Fatehpur	2,00,000.00
		Sonbhadra	7,19,000.00
		Chandauli	1,70,000.00
		Siddharthnagar	6,00,000.00
		Haridwar	18,92,352.00
23	Uttarakhand	Udham Singh Nagar	1,28,99,805.03
	Total		16,50,22,679.05

# 3. (a) Do you have a preferential procurement policy where you give preference to purchase from suppliers comprising marginalized /vulnerable groups? (Yes/No)

No, the Bank does not have a preferential procurement policy. However, it is committed to procure materials and services from suppliers belonging to the marginalised or vulnerable groups. The Bank promotes the use of the GeM Portal for the procurement of services from MSME and small-scale suppliers.

#### (b) From which marginalized /vulnerable groups do you procure?

The Bank does not have a preferential procurement process. However, it encourages procurement from MSME and marginalised/vulnerable groups.

#### (c) What percentage of total procurement (by value) does it constitute?

Not Applicable

4. Details of the benefits derived and shared from the intellectual properties owned or acquired by your entity (in the current financial year), based on traditional knowledge:

S. No.	Intellectual Property based on traditional knowledge	Owned/ Acquired (Y/N)	Benefit shared (Y/N)	Basis of calculating benefit share
Not Appli	cable			

5. Details of corrective actions taken or underway, based on any adverse order in intellectual property related disputes wherein usage of traditional knowledge is involved.

Name of authority	Brief of the case	Corrective action taken
Not Applicable		

#### 6. Details of beneficiaries of CSR Projects

Sr No	CSR Projects	No. of persons benefitted from CSR Projects	% of beneficiaries from vulnerable and marginalized groups
1	Disaster Management	1,64,000	75
2	Education	23,48,068	85
3	Empowerment of Women and Senior Citizens	1,15,980	90
4	Environment	6,38,500	85
5	Health Care & Sanitation	25,87,863	90
6	Other Miscellaneous Areas	1,92,571	85
7	Protection of National Heritage	56,350	90
8	Rural Area Development	3,88,100	95
9	Sports	19,100	75
10	War Veterans	82,550	60
	Grand Total	65,93,082*	87.09

<sup>\*</sup>Total Number of Beneficiaries

# PRINCIPLE 9: BUSINESSES SHOULD ENGAGE WITH AND PROVIDE VALUE TO THEIR CONSUMERS IN A RESPONSIBLE MANNER

#### **Essential Indicators**

- 1. Describe the mechanisms in place to receive and respond to consumer complaints and feedback.
- State Bank of India (SBI) has established a comprehensive framework to ensure seamless handling of customer complaints and feedback, guided by its Customer Rights, Grievance Redressal and Compensation Policy. This policy, aligned with Reserve Bank of India (RBI) regulations, outlines customer rights and the Bank's responsibilities across all branches and offices in India. It covers all products and services, whether delivered in-person, over the phone, by post, via electronic devices, online or through any other channel.
- SBI offers multiple avenues for customers to raise grievances, provide feedback or offer suggestions, ensuring accessibility and convenience. Customers can reach out through the 24/7/365 Contact Centre, which is equipped with IVR, toll-free numbers and support in Hindi, English and 13 regional languages. Complaints and feedback can also be lodged online via the Bank's website through the Customer Request and Complaint Form (CRCF), Internet Banking (INB), mobile banking apps or designated email IDs published on the website.
- For those preferring in-person options, customers can submit written complaints at any branch, office or the Customer Experience Enhancement Department (CEED) at the Corporate Office, with complaint books available at all branches for registering grievances or feedback.
- Additionally, an innovative QR code-based system at branches allows customers and noncustomers to instantly share feedback on services, independent of transactions. All complaints and feedback are systematically captured in the bank's CRM portal, ensuring efficient tracking and resolution.
- The Bank adheres to a Standard Operating Procedure under the Banking Ombudsman Scheme, escalating partially or fully rejected complaints to the Internal Ombudsman, as mandated by the RBI. Customers are informed of resolutions via SMS or email and can rate the quality of grievance redressal through the CRCF page, Contact Centre or feedback surveys such as NPS, CSAT and CES sent post-resolution.
- To enhance customer engagement, SBI has introduced centralised calling through its Contact Centre, reaching out to customers who provide poor feedback via the Net Promoter Score (NPS) system to address pain points. Detailed CRM reports help analyse low ratings and initiate corrective actions. The Bank is committed to continuously improving customer experience and has engaged an external agency to conduct incognito visits across 3,100+ branches to assess service quality, with the report expected to provide actionable insights for further enhancement.
- 2. Turnover of products and/ services as a percentage of turnover from all products/service that carry information about:

	As a percentage to total turnover
Environmental and social parameters relevant to the product	NA
Safe and responsible usage	NA
Recycling and/or safe disposal	NA

#### 3. Number of consumer complaints in respect of the following:

		FY 2025			FY 2024	
	Received during the year	Pending resolution at the end of the year	Remarks	Received during the year	Pending resolution at the end of the year	Remarks
Data privacy	Nil	Nil	-	Nil	Nil	-
Advertising	Nil	Nil	_	Nil	Nil	_
Cyber- security	6,87,591	1,05,196		8,24,254	1,03,649	Unauthorised electronic debit transactions complaints have been classified as complaints under cyber security
Delivery of essential services	12,502	Nil		7,223	-	Complaints received under delay in sanction of loans have been grouped under this category
Restrictive Trade Practices	Nil	Nil		-	-	
Unfair Trade Practices	Nil	Nil		-	-	
Other	21,50,385	14,923		24,02,083	27,774	All other categories of complaints other than cyber security and delivery of essential services

#### 4. Details of instances of product recalls on account of safety issues:

	Number	Reasons for recall
Voluntary recalls	NA	NA
Forced recalls	NA	NA

Sustainability Report FY 2024

# 5. Does the entity have a framework/ policy on cyber security and risks related to data privacy? (Yes/No) If available, provide a web-link of the policy.

The Bank has adopted a comprehensive set of policies and plans to strengthen its cybersecurity framework, including the Board-approved Cyber Security Policy & Standards v6.0, the Cyber Security Audit Policy, the Group Cyber Security Policy and the Cyber Crisis Management Plan. To ensure effective data governance, an Apex-Level Data Governance Council (ADGC), supported by the Data Governance Council (DGC), oversees the entire framework.

- SBI has a robust governance structure in place for data privacy covering EU-GDPR compliance requirements, as well as strong frameworks for data security.
- A comprehensive privacy policy, that extends to suppliers, has been put in place as part of the Bank's Privacy Framework and compliance to DPDP Act 2023. Along with the privacy policy, relevant SOP and guidelines has also been operationalized to achieve the Bank's privacy objectives. Furthermore, swift corrective actions are taken in the event of any data breaches or leaks of personally identifiable information.
- Provide details of any corrective actions taken or underway on issues relating to advertising, and delivery of essential services; cyber security and data privacy of customers; re-occurrence of instances of product recalls; penalty / action taken by regulatory authorities on safety of products / services.

The Bank is dedicated to delivering superior customer service and, to this end, has implemented several initiatives to raise customer awareness about cyber risks:

- · Customers are updated with cyber risk and reporting mechanism during customer onboarding
- · Circulation of flyers on cybercrime awareness with the Bank's helpline number and NCRP helpline number
- · Circulation of leaflets of Do's and Don'ts on cyber security
- Leveraging media campaign on TV / Radio (AIR/FM) on cyber financial frauds
- Operational guidelines and process of reporting cyber incidents on National Cyber Crime Reporting Portal Helpline no 1930and https://cybercrime.gov.in are in place
- An awareness programme on "Fight Against Cyber Frauds" was conducted to educate the customers and employees. In this awareness programme, a list of 10 common tricks used by scammers to defraud the customers/public along with a list of Do's and Don'ts for safety against the prevalent Cyber frauds are being displayed through standees, preferably in local language, at all branches and customer facing outfits for the benefit of customers and staff. In addition to, videos on Cyber Security were also displayed on Digital Displays located at Public Places as well as inside branch premises across India.
- Special Townhall Meeting at 158 identified cyber fraud propensity branches were conducted on 10.05.2024. The Meetings revolved around "Creation of Awareness on Cyber Security to prevent digital frauds.
- 7. Provide the following information relating to data breaches:
- a. Number of instances of data breaches

NIil

b. Percentage of data breaches involving personally identifiable information of customers

Nil

c. Impact, if any, of the data breaches

Nil

FY 2024-25 Sustainability Report

#### **Leadership Indicators**

1. Channels / platforms where information on products and services of the entity can be accessed (provide web link, if available).

The information related to products and services of the entity can be found on the Bank's website

Link to Bank's Webpage - https://bank.sbi/web/customer-care/contact-us

The Bank's website provides comprehensive contact information, including the details, email IDs and postal address of the Principal Nodal Officer for Customer Service, toll-free numbers and email IDs of the Contact Centre, as well as contact details of Circle-level nodal officers for customer service.

2. Steps taken to inform and educate consumers about safe and responsible usage of products and/or services.

The Bank ensures to keep its customers updated about the usage of its products and services in a transparent manner. The steps undertaken are provided below:

- · Educating customer through the expression of consent / self-registration
- · Customers are updated with cyber risk and reporting mechanism during customer onboarding
- · Updating customers on the features of the Bank's products and services during product offering
- Customers are frequently informed and educated on Cyber Frauds and Cyber Security in Townhall meetings and customer service committee meetings at various levels
- · Leveraging social media posts for customer awareness and sensitization
- 3. Mechanisms in place to inform consumers of any risk of disruption/discontinuation of essential services.

The Bank proactively informs customers about disruptions or potential risks through its official website, social media channels, and internet banking platforms. It also conducts awareness campaigns, utilising broadcast SMS and social media, to educate customers. To ensure uninterrupted operations during disruptions or disasters, the Bank has implemented a Business Continuity & Operational Resilience (BC&OR) Policy, aimed at minimising both direct and indirect losses. Additionally, a Business Continuity Management Systems (BCMS) Policy is in place to support Disaster Recovery Planning (DRP) and maintain the continuity of IT applications and critical banking operations. Individual business and operating units develop contingency arrangements, BC&OR plans, and DRPs in line with these policies, with periodic testing conducted to ensure preparedness for any disruptions.

4. Does the entity display product information on the product over and above what is mandated as per local laws? (Yes/No/Not Applicable)

If yes, provide details in brief. Did your entity carry out any survey with regard to consumer satisfaction relating to the major products / services of the entity, significant locations of operation of the entity or the entity as a whole? (Yes/No)

Yes. The Bank provides product information through concise Most Important Terms and Conditions (MITCs) for customers, while also aligning products with Sustainable Development Goals (SDGs), which are highlighted alongside product details in print and social media. Additionally, the Bank actively seeks customer feedback following selected branch and digital transactions, including ATM, RINB, UPI, Mobile Banking and YONO, as well as after resolving grievances on the CRM platform. Further details on these efforts are available in the Customer Experience chapter.

### ASSURANCE STATEMENT OF BRSR CORE

RAMA K. GUPTA & CO.

**Chartered Accountants** 



**Office**: 201, Block 3A, Ganesh Galaxy City Ayodhya Bypass Road

Bhopal 462022,

Email: ramakant gupta@yahoo.com

Mobile: 9425112778

#### Independent Practitioner's Reasonable Assurance Report

#### 1. To the Board of Directors of State Bank of India,

Reasonable Assurance Report on the Sustainability disclosures in the Business Responsibility and Sustainability Report (BRSR) Core Format (as per SEBI vide circular number SEBI/HO/CFD-PoD-2/CIR/P/0155 dated 11th November, 2024 and changes made vide SEBI circular number SEBI/HO/CFD-PoD-1/D/CIR/2024/177 dated 20th December, 2024 and circular number SEBI/HO/CFD-PoD-1/CIR/2025/42 dated 28th March, 2025 (called 'Identified Sustainability Information' of State Bank Of India (SBI) for the period from 1st April 2024 to 31st March 2025 in accordance with the reporting criteria (Refer table below)

We have undertaken to perform a Reasonable Assurance engagement for State Bank of India (the "Bank") vide agreement dated April 19th, 2025, in respect of agreed Sustainability disclosures listed below (the "Identified Sustainability Information"), pertaining to the BRSR Core (Annexure 1) as notified by SEBI vide circular dated 11th November 2024 and 28<sup>th</sup> March 2025. The Sustainability information is as included in the Business Responsibility and Sustainability Report ("BRSR") of the Bank for the period from 1st April 2024 to 31st March 2025. This engagement was conducted by a multidisciplinary team including assurance practitioners, and environmental and social professionals.

Identified sustainability information subject to assurance	Period subject to assurance	Reporting Criteria
BRSR Core (Annexure 1) notified by SEBI Circular No. SEBI/HO/CFD/PoD2/CIR/P/0155 dated November 11, 2024, and SEBI/HO/CFD-PoD-1/CIR/2025/42 dated 28th March, 2025	From 1 <sup>st</sup> April 2024 to 31 <sup>st</sup> March 2025	<ul> <li>a. Regulation 34(2)(f) of the Securities and Exchange Board of India (SEBI) (Listing Obligations and Disclosure Requirements), Regulations, 2015 as amended.</li> <li>b. Guidance Note for BRSR Format issued by the SEBI.</li> <li>c. Industry Standards on Reporting of BRSR Core vide SEBI circular no. SEBI/HO/CFD-PoD-1/D/CIR/2024/177 dated 20th December 2024.</li> </ul>



#### RAMA K. GUPTA & CO.

**Chartered Accountants** 



Office: 201, Block 3A, Ganesh Galaxy City Ayodhya Bypass Road Bhopal 462022, Email: ramakantgupta@yahoo.com

Mobile: 9425112778

	d.	Greenhouse Gas Protocol:
		A Corporate Accounting
		& Reporting Standard.
	e.	Emission factors as per
		standard.
	f.	World Resource Institute
		{WRI} / World Business
		Council for Sustainable
		Development {WBCSD}/
		Greenhouse Gas (GHG)
		Protocol (A corporate
		accounting and reporting standard)
	g.	Standard on Sustainability
		Assurance Engagement
		(SSAE) 3000, "Assurance
		Engagement on
		Sustainability
		Information" issued by the
		Sustainability Reporting
		Standards Boards of the
		Institute of Chartered
		Accountants of India.

Our reasonable assurance engagement was with respect to the year ended March 31, 2025 information only unless otherwise stated and we have not performed any procedures with. respect to earlier periods or any other elements included in the BRSR and do not express. any conclusion thereon.

#### 2. Management's Responsibilities

The Bank's Management is responsible for selecting or establishing suitable criteria for preparing the Sustainability Information, taking into account applicable laws and regulations, if any, related to reporting on the Sustainability Information, Identification of key aspects, engagement with stakeholders, content, preparation, and presentation of the Identified Sustainability Information in accordance with the Criteria. This responsibility includes design, implementation, and maintenance of internal control relevant to the preparation of the BRSR and measurement of the identified Sustainability information, which is free from material misstatement, whether due to fraud or error.

#### 3. Inherent Limitations

The absence of a significant body of established practice on which to draw to evaluate and measure non-financial information allows for different, but acceptable, measures and measurement techniques and can affect comparability between entities.



#### RAMA K. GUPTA & CO.

**Chartered Accountants** 



**Office**: 201, Block 3A, Ganesh Galaxy City Ayodhya Bypass Road Bhopal 462022,

Email: ramakantgupta@yahoo.com

Mobile: 9425112778

#### 4. Our Independence and Quality Control

We have maintained our independence and confirm that we have met the requirements of the Code of Ethics issued by the Institute of Chartered Accountants of India and have the required competencies and experience to conduct this assurance engagement.

The firm applies Standard on Quality Control (SQC) 1, "Quality Control for Firms that Perform Audits and Reviews of Historical Financial Information, and Other Assurance and Related Services Engagements", and accordingly maintains a comprehensive system. of quality control including documented policies and procedures regarding compliance with ethical requirements, professional standards, and applicable legal and regulatory requirements.

#### 5. Our Responsibility

Our responsibility is to express a reasonable assurance conclusion on the Identified Sustainability Information based on the procedures we have performed and evidence we have obtained.

We conducted our engagement in accordance with the Standard on Sustainability Assurance Engagements (SSAE) 3000, "Assurance Engagements on Sustainability Information", issued by the Sustainability Reporting Standards Board of the Institute of Chartered Accountants of India. This standard require that we plan and perform our engagement to obtain reasonable assurance about whether the Identified Sustainability Information are prepared, in all material respects, in accordance with the Reporting Criteria. A reasonable assurance engagement involves assessing the risks of material misstatement of the identified Sustainability Information whether due to fraud or error, responding to the assessed risks as necessary in the circumstances.

The procedures we performed were based on our professional judgment and included inquiries, observation of processes performed, inspection of documents, evaluating the appropriateness of quantification methods and reporting policies, analytical procedures and agreeing or reconciling with underlying records.

# Given the circumstances of the engagement, in performing the procedures listed above, we have:

- a. Interviewed relevant personnel of Bank's management responsible for Sustainability, Environmental Social Governance (ESG) and the bank's consultant and their team for understanding the process of collecting, collating, and reporting the subject matter as per Global Reporting Initiative (GRI) Standards and SEBI Circular for BRSR Core.
- b. Checked the consolidation for various branches, offices, and other locations (excluding international operations) to ensure the completeness of data being reported.



#### RAMA K. GUPTA & CO.

**Chartered Accountants** 



**Office**: 201, Block 3A, Ganesh Galaxy City Ayodhya Bypass Road Bhopal 462022,

Email: ramakantgupta@yahoo.com Mobile: 9425112778

- c. Relied on the total income from the published audited financial statements for turnover based intensity indicators.
- d. Performed substantive testing on a sample basis of the Identified sustainability indicators at sample branches, offices and other locations covered, to verify that. data had been appropriately measured with the underlying documents recorded, collated and reported. This included assessing records and performing testing including recalculation of sample data.
- e. Assessed the appropriateness of basis used for selecting sample branches for extrapolation.
- f. Assessed the appropriateness of calculations used for extrapolation of data for sample branches to arrive at estimated annual data.
- g. Assessed the appropriateness of various assumptions, estimations and materiality thresholds used by the bank a n d its consultant for data analysis.
- h. Performed analytical procedures to analyze trends in the historical data and accordingly ascertain the reasonableness of the data reported in the current year.

#### 6. Exclusions

Our reasonable assurance engagement scope excludes the following and therefore, we do not express a conclusion on the same:

- a. Operations of the Bank other than those mentioned in the "Scope of Assurance".
- b. Aspects of the BRSR and the data/ information (qualitative or quantitative) other than the Identified Sustainability Information.
- c. Data and Information outside the defined reporting period, i.e., the Financial Year from 1st April 2024 to 31st March 2025.
- d. Data and Information relating to the International Branches, Locations and Operations of the Bank.
- e. The statements that describe expression of opinion, belief, aspiration, expectation, aim, or future intentions provided by the Bank.

#### 7. Reasonable Assurance Opinion

Based on the procedures we have performed and the evidence we have obtained, the Identified Sustainability Information for the financial year ended 31<sup>st</sup> March 2025 are prepared, in all material respects, in accordance with the criteria as stated under reporting criteria above.

#### 8. Restriction on use

Our Reasonable Assurance report has been prepared and addressed to the Board of Directors of the Bank at the request of the Bank solely, to assist the Bank in reporting on Bank's sustainability performance and activities. Accordingly, we accept no liability to anyone, other than the Bank. Our Reasonable Assurance report should not be used for any other purpose or by any person other than the addressees of our report.

### RAMA K. GUPTA & CO.

**Chartered Accountants** 



**Office**: 201, Block 3A, Ganesh Galaxy City Ayodhya Bypass Road Bhopal 462022,

Email: ramakantgupta@yahoo.com

Mobile: 9425112778

We neither accept nor assume any duty of care or liability for any other purpose or to any other party to whom our report is shown or into whose hands it may come without our prior consent in writing.

For Rama K. Gupta & Co. Chartered Accountants (Firm's Registration No. 005005C)

AU CA STANDARD

Place: Bhopal Date: 21.05.2025

CA Amit Singhal Partner Membership No. 434384 UDIN:25434384BMNWMX5758

### **Annexure I**

### **BRSR Core Attributes**

BRSR Indicator	Type of Assurance
Principle 6: Businesses should respect and make efforts to protect and restore	the environment
Attribute 1: Green-house gas (GHG) footprint	
Question 7: Details of greenhouse gas emissions (Scope 1 and Scope 2 emissions) &	
its intensity owned or controlled sources.	
Total Scope I emissions	
Total Scope 2 emissions	
Total Scope I and Scope 2 emission intensity per rupee crore of turnover	Reasonable
Total Scope 1 and Scope 2 emission intensity per rupee crore of turnover adjusted for Purchasing Power Parity (PPP)	
Total Scope 1 and Scope 2 emission intensity in terms of physical output/ any other relevant metric	
Attribute 2: Water footprint	
Question 3: Details of the following disclosures related to water:	
Water withdrawal by source (in kiloliters)	
Total volume of water withdrawal (in kiloliters)	
Total volume of water consumption (in kiloliters)	
Water intensity per rupee crore of turnover (Total water consumption / Revenue from	
operations)	Reasonable
Water intensity per rupee crore of turnover adjusted for Purchasing Power Parity(PPP)	
Water intensity in terms of physical output/ any other relevant metric	
Question 4: Details related to water discharged:	
Water discharge by destination and level of treatment (in kiloliters)	
Total water discharged (in kiloliters)	
Attribute 3: Energy footprint	
Question 1: Details of total energy consumption (in Joules or multiples) and energy intensity:	
Total energy consumed from renewable sources	
Total energy consumed from non-renewable sources	
Energy intensity per rupee crore of turnover (Total energy consumed / Revenue from operations)	Reasonable
Energy intensity per rupee crore of turnover adjusted for Purchasing Power Parity (PPP)	
Energy intensity in terms of physical output/ any other relevant metric	
Attribute 4: Embracing circularity - details related to waste management	by the entity
Question 9: Provide details related to waste management by the entity:	
Total Waste generated for each category of waste (in metric tonnes)	
Waste intensity per rupee crore of turnover (Total waste generated/Revenue from	
Operations)	Reasonable
Waste intensity per crore of turnover adjusted for Purchasing Power Parity (PPP)	
Waste intensity in terms of physical output/ any other relevant metric	
For each category of waste generated, total waste recovered through recycling, reusing	
or other recovery operations (in metric tonnes)	Gupla
For each Category of waste generated, total waste disposed by nature of disposal method (in metric tonnes)	

their value chains Attribute 5: Enhancing Employee Wellbeing and Safety	
Question 1(C): Spending on measures towards well-being of employees and workers	
including permanent and other than permanent):	
Cost incurred on well-being measures as a % of total revenue of the company	
Question 11: Details of safety related incidents for Employees and Workers:	1
Lost Time Injury Frequency Rate (LTIFR) (per one million-person hours worked)	Reasonable
Fotal recordable work-related injuries	-
No. Of fatalities	1
High consequence work-related injury or ill-health (excluding fatalities)	
Principle 5: Businesses should respect and promote human	1
Attribute 6: Enabling Gender Diversity in Business	
Question 3(b): Gross wages paid to females as % of total wages paid by the entity	
Question 7: Complaints filed under the Sexual Harassment of Women at Workplace	_
Prevention, Prohibition and Redressal) Act, 2013:	
Total Complaints reported under Sexual Harassment of Women at Workplace	Reasonable
Prevention, Prohibition and Redressal) Act. 2013 (POSH)	
Complaints on POSH as a % of female employees /workers	
Complaints on POSH upheld	
Principle 8: Businesses should promote inclusive growth and equitable dev	elopment
Attribute 7: Enabling Inclusive Development	
Question 4: Percentage of input material (inputs to total inputs by value) sourced from	
suppliers:	
a. Directly sourced from MSMEs/ small producers	
b. Directly from within India	Reasonable
Question 5: Job creation in smaller towns — Disclose wages paid to persons employed	
including employees or workers employed on a permanent or non-permanent/on	
contract basis) in smaller towns, as % of total wage cost.	
Principle 9: Businesses should engage with and provide value to their customer i	n a responsible
manner	n a responsible
manner Attribute 8: Fairness in Engaging with Customers and Suppliers	n a responsible
manner	n a responsible
manner Attribute 8: Fairness in Engaging with Customers and Suppliers Question 7: Provide the following information relating to data breaches:	n a responsible
manner  Attribute 8: Fairness in Engaging with Customers and Suppliers  Question 7: Provide the following information relating to data breaches:  a. Number of instances of data breaches  b. Percentage of data breaches involving personally identifiable information of customers	n a responsible  Reasonable
manner  Attribute 8: Fairness in Engaging with Customers and Suppliers  Question 7: Provide the following information relating to data breaches:  a. Number of instances of data breaches  b. Percentage of data breaches involving personally identifiable information of	-
manner  Attribute 8: Fairness in Engaging with Customers and Suppliers  Question 7: Provide the following information relating to data breaches:  a. Number of instances of data breaches  b. Percentage of data breaches involving personally identifiable information of customers  c. Impact, if any, of the data breaches	-
manner  Attribute 8: Fairness in Engaging with Customers and Suppliers  Question 7: Provide the following information relating to data breaches:  a. Number of instances of data breaches  b. Percentage of data breaches involving personally identifiable information of customers	-
manner  Attribute 8: Fairness in Engaging with Customers and Suppliers  Question 7: Provide the following information relating to data breaches:  a. Number of instances of data breaches  b. Percentage of data breaches involving personally identifiable information of customers  c. Impact, if any, of the data breaches  Question 8: Number of days of accounts payable ((Accounts payable*365) / Cost of	Reasonable
manner  Attribute 8: Fairness in Engaging with Customers and Suppliers  Question 7: Provide the following information relating to data breaches:  a. Number of instances of data breaches  b. Percentage of data breaches involving personally identifiable information of customers  c. Impact, if any, of the data breaches  Question 8: Number of days of accounts payable ((Accounts payable*365) / Cost of goods/services procured)	Reasonable
manner  Attribute 8: Fairness in Engaging with Customers and Suppliers Question 7: Provide the following information relating to data breaches:  Number of instances of data breaches  Percentage of data breaches involving personally identifiable information of customers  Impact, if any, of the data breaches  Question 8: Number of days of accounts payable ((Accounts payable*365) / Cost of goods/services procured)  Principle 1: Businesses should conduct and govern themselves with Integrity, and in Ethical, Transparent and Accountable.  Attribute 9: Open-ness of business	Reasonable
manner  Attribute 8: Fairness in Engaging with Customers and Suppliers  Question 7: Provide the following information relating to data breaches:  a. Number of instances of data breaches  b. Percentage of data breaches involving personally identifiable information of customers  c. Impact, if any, of the data breaches  Question 8: Number of days of accounts payable ((Accounts payable*365) / Cost of goods/services procured)  Principle 1: Businesses should conduct and govern themselves with Integrity, and in Ethical, Transparent and Accountable.  Attribute 9: Open-ness of business  Question 9: Details of concentration of purchases and sales with trading houses, dealers,	Reasonable
Manner  Attribute 8: Fairness in Engaging with Customers and Suppliers  Question 7: Provide the following information relating to data breaches:  a. Number of instances of data breaches  b. Percentage of data breaches involving personally identifiable information of customers  c. Impact, if any, of the data breaches  Question 8: Number of days of accounts payable ((Accounts payable*365) / Cost of goods/services procured)  Principle 1: Businesses should conduct and govern themselves with Integrity, and in Ethical, Transparent and Accountable.  Attribute 9: Open-ness of business  Question 9: Details of concentration of purchases and sales with trading houses, dealers, and related parties along-with loans and advances & investments, with related parties:	Reasonable
Manner  Attribute 8: Fairness in Engaging with Customers and Suppliers  Question 7: Provide the following information relating to data breaches:  a. Number of instances of data breaches  b. Percentage of data breaches involving personally identifiable information of customers  c. Impact, if any, of the data breaches  Question 8: Number of days of accounts payable ((Accounts payable*365) / Cost of goods/services procured)  Principle 1: Businesses should conduct and govern themselves with Integrity, and in Ethical, Transparent and Accountable.  Attribute 9: Open-ness of business  Question 9: Details of concentration of purchases and sales with trading houses, dealers, and related parties along-with loans and advances & investments, with related parties:  Concentration of Purchases	Reasonable
Manner  Attribute 8: Fairness in Engaging with Customers and Suppliers Question 7: Provide the following information relating to data breaches:  A. Number of instances of data breaches  D. Percentage of data breaches involving personally identifiable information of customers  E. Impact, if any, of the data breaches  Question 8: Number of days of accounts payable ((Accounts payable*365) / Cost of goods/services procured)  Principle 1: Businesses should conduct and govern themselves with Integrity, and in Ethical, Transparent and Accountable.  Attribute 9: Open-ness of business  Question 9: Details of concentration of purchases and sales with trading houses, dealers, and related parties along-with loans and advances & investments, with related parties:  Concentration of Purchases  Concentration Of Sales	Reasonable
Manner  Attribute 8: Fairness in Engaging with Customers and Suppliers Question 7: Provide the following information relating to data breaches:  Number of instances of data breaches  Percentage of data breaches involving personally identifiable information of customers  Impact, if any, of the data breaches  Question 8: Number of days of accounts payable ((Accounts payable*365) / Cost of goods/services procured)  Principle 1: Businesses should conduct and govern themselves with Integrity, and in Ethical, Transparent and Accountable.  Attribute 9: Open-ness of business  Question 9: Details of concentration of purchases and sales with trading houses, dealers, and related parties along-with loans and advances & investments, with related parties:  Concentration of Purchases  Concentration Of Sales  Share of RPTs in	Reasonable
Manner  Attribute 8: Fairness in Engaging with Customers and Suppliers Question 7: Provide the following information relating to data breaches:  a. Number of instances of data breaches b. Percentage of data breaches involving personally identifiable information of customers c. Impact, if any, of the data breaches Question 8: Number of days of accounts payable ((Accounts payable*365) / Cost of goods/services procured)  Principle 1: Businesses should conduct and govern themselves with Integrity, and in Ethical, Transparent and Accountable.  Attribute 9: Open-ness of business Question 9: Details of concentration of purchases and sales with trading houses, dealers, and related parties along-with loans and advances & investments, with related parties: Concentration of Purchases Concentration Of Sales Share of RPTs in a. Purchases (Purchases With related parties / Total purchases)	Reasonable  a manner that
Manner  Attribute 8: Fairness in Engaging with Customers and Suppliers Question 7: Provide the following information relating to data breaches:  a. Number of instances of data breaches b. Percentage of data breaches involving personally identifiable information of customers c. Impact, if any, of the data breaches Question 8: Number of days of accounts payable ((Accounts payable*365) / Cost of goods/services procured)  Principle 1: Businesses should conduct and govern themselves with Integrity, and in  Ethical, Transparent and Accountable.  Attribute 9: Open-ness of business  Question 9: Details of concentration of purchases and sales with trading houses, dealers, and related parties along-with loans and advances & investments, with related parties:  Concentration of Purchases  Concentration Of Sales  Share of RPTs in a. Purchases (Purchases With related parties / Total purchases) b. Sales (Sales to related parties / Total Sales)	Reasonable
Manner  Attribute 8: Fairness in Engaging with Customers and Suppliers Question 7: Provide the following information relating to data breaches:  a. Number of instances of data breaches b. Percentage of data breaches involving personally identifiable information of customers c. Impact, if any, of the data breaches Question 8: Number of days of accounts payable ((Accounts payable*365) / Cost of goods/services procured)  Principle 1: Businesses should conduct and govern themselves with Integrity, and in Ethical, Transparent and Accountable.  Attribute 9: Open-ness of business Question 9: Details of concentration of purchases and sales with trading houses, dealers, and related parties along-with loans and advances & investments, with related parties: Concentration of Purchases Concentration Of Sales Share of RPTs in a. Purchases (Purchases With related parties / Total purchases)	Reasonable  a manner that

# ASSURANCE STATEMENT OF GRI AND DJSI DISCLOSURES

### R.G.N. PRICE & CO CHARTERED ACCOUNTANTS

Phone : 2312960, 2316538 G 234, Panampally Nagar,

Email : priceco@rgnprice.com Cochin - 682 036.

Offices at : Chennai, Mumbai, Bengaluru, Quilon, Calicut

Ref : Date: 21<sup>st</sup> May 2025

### <u>Independent Practitioner's Limited Assurance Report to State Bank of India on select</u> non-financial sustainability disclosures for Financial Year 2024-2025

#### To the Board of Directors of State Bank of India

We, R.G.N Price & Co. have been engaged by State Bank of India ('the Company'/'the Bank') for the purpose of providing an independent assurance on the select non-financial sustainability disclosures presented in the Sustainability Report 2024-2025 of the Company for the period covering 1<sup>st</sup> April 2024 to 31<sup>st</sup> March 2025 as described in the 'Scope, Boundary, Characteristics and Limitations' in Annexure 1.

We have undertaken to perform Limited Assurance engagement, for State Bank of India vide engagement letter dated 6<sup>th</sup> May 2025 in respect of the agreed sustainability disclosures listed below (the "Identified Sustainability Information"), in accordance with the criteria stated below. The Sustainability Information is as included in the Sustainability Report of the Bank for the year from 1<sup>st</sup> April 2024 to 31<sup>st</sup> March 2025. This engagement was conducted by a multidisciplinary team including assurance practitioners, and environmental and social professionals.

Identified Sustainability	Period subject to assurance	Reporting criteria
Information (ISI) subject		
to assurance		
Limited Assurance as per	From 1st April 2024 to 31st	- GRI Standard 2021
Scope, boundary and	March 2025	
limitation (refer to		- Gender pay Gap assessment as per Dow Jones
Annexure 1)		Sustainability Index (DJSI) guidance and GRI.
		- World Resource Institute (WRI) / World
		Business Council for Sustainable Development
		(WBCSD) Greenhouse Gas (GHG) Protocol (A
		Corporate Accounting and Reporting Standards)
		-Standard on Sustainability Assurance
		Engagements (SSAE) 3000, "Assurance
		Engagements on Sustainability Information,
		"issued by the Sustainability Reporting
		Standards Board of the Institute of Chartered
		Accountants of India.

HEAD OFFICE: CHENNAI BRANCHES: MUMBAI I KOCHI I KOLLAM I KOZHIKODE

Our Limited Assurance engagement was with respect to the year ended 31<sup>st</sup> March, 2025 information only unless otherwise stated and we have not performed any procedures with respect to earlier periods or any other elements included in the Sustainability Report and, therefore, do not express any conclusion thereon.

#### Management's Responsibilities for the identified non-financial sustainability disclosures

The Bank's Management is responsible for preparing the report that is free from any material misstatement in accordance with the reporting criteria (GRI Standards 2021 as well as DJSI Guidance) for disclosures under identified sustainability information.

The Bank's Management responsibilities include designing, implementing and maintaining internal controls relevant to the preparation and presentation of the report that is free from any material misstatement, whether due to fraud or error. The Company ensures that it complies with the GRI Standards 2021 and all local regulations. It designs, implements and effectively operates controls to achieve the stated control objectives; selects and applies policies; makes judgements and estimates that are reasonable in the circumstances; and maintains adequate records in relation to the Report.

The Bank's Management is also responsible for preventing and detecting fraud and for identifying and ensuring that the Company complies with laws and regulations applicable to its activities. The Bank's Management is responsible for ensuring that the Company's staff involved with the preparation of the report are properly trained, systems are properly updated and that any changes in reporting encompass all significant operational sites.

#### **Inherent limitations**

The absence of a significant body of established practice on which to draw to evaluate and measure non-financial information allows for different, but acceptable, measures and measurement techniques and can affect comparability between entities.

#### **Our Independence and Quality Control**

We have maintained our independence and confirm that we have met the requirements of the Code of Ethics issued by the Institute of Chartered Accountants of India and have the required competencies and experience to conduct this assurance engagement.

The firm applies Standard on Quality Control (SQC) 1, "Quality Control for Firms that Perform Audits and Reviews of Historical Financial Information, and Other Assurance and Related Services Engagements", and accordingly maintains a comprehensive system of quality control including documented policies and procedures regarding compliance with ethical requirements, professional standards, and applicable legal and regulatory requirements.

#### **Our Responsibilities**

Our responsibility is to examine the Report prepared by the Company and to report on the select non-financial sustainability disclosures in the form of an Independent Limited Assurance conclusion based on the evidences obtained. We conducted our Limited Assurance engagement in accordance with the Standard on Sustainability Assurance Engagements (SSAE) 3000, "Assurance Engagements on Sustainability Information", issued by the Sustainability Reporting Standards Board of the Institute of Chartered Accountants of India. That standard requires that we plan and perform our procedures to obtain a meaningful level of assurance about whether the select non-financial sustainability disclosures in the Report comply with the GRI standards 2021 in all material respects, as the basis for our Limited Assurance conclusion.

A Limited Assurance engagement involves assessing the suitability in the circumstances of the Company's use of the Criteria as the basis for the preparation of the Identified Sustainability Information, assessing the risks of material misstatement of the Identified Sustainability Information whether due to fraud or error, responding to the assessed risks as necessary in the circumstances, and evaluating the overall presentation of the Identified Sustainability Information.

A Limited Assurance engagement is substantially less in scope than a reasonable assurance engagement in relation to both the risk assessment procedures, including an understanding of internal control, and the procedures performed in response to the assessed risks.

ADITYA KUMAR Digitally signed by ADITYA KUMAR SRINIVAS

SRINIVAS

Date: 2025.05.21 17:02:03 +05'30'

2

The procedures we performed were based on our professional judgment and included inquiries, observation of processes performed, inspection of documents, evaluating the appropriateness of quantification methods, calculations and reporting policies, analytical procedures and agreeing or reconciling with underlying records.

Given the circumstances of the engagement, in performing the procedures listed above, we had:

- Interaction with the Bank's relevant officials to understand the entity's sustainability vision.
- Conducted virtual/physical interviews with key personnel responsible for data management.
- Obtained an understanding of the working of the concerned departments that are relevant for disclosure of the GRI Standards in the Sustainability Report.
- Assessment of the disclosures for identified sustainability information that it was prepared in accordance with the sustainability reporting standards that is GRI and DJSI.
- Assessed the suitability of the quantification techniques to determine the identified sustainability disclosures outlined in the report as well as evaluation of systems and procedures used for compilation and examination of identified sustainability disclosures incorporated in the report.
- Evaluation of the suitability of different assumptions, estimations, and materiality thresholds employed by bank for data analysis.
- Assessed the appropriateness of calculations used for extrapolation of data for Sample Branches to arrive at the estimated GHG Emission calculations.
- Evaluation of the bank's reporting protocol in relation to their alignment with the implementation of sustainability standards.
- Checking the compliance of absentee rate disclosure in accordance with the DJSI's specific requirements.

The procedures performed in a Limited Assurance engagement vary in nature and timing from, and are less in extent than for, a reasonable assurance engagement. Consequently, the level of assurance obtained in a Limited Assurance engagement is substantially lower than the assurance that would have been obtained had we performed a reasonable assurance engagement. Accordingly, we do not express a reasonable assurance opinion about whether the Identified Sustainability Information have been prepared, in all material respects, in accordance with the Criteria.

#### **Exclusions**

- Information related to Company's financial performance.
- Strategy and other related linkages expressed in the Report.
- Mapping of the Report with reporting frameworks other than those mentioned specifically.
- Review of legal compliance.
- The reliability of the assured data is subject to inherent uncertainties, given both the available methods for determining, calculating or estimating the underlying information.
- We did not undertake source data verification in-person at any operated facilities.
- Operations of the Bank other than those mentioned in the "Scope of Assurance".
- Aspects of the BRSR and the data/information (qualitative or quantitative) other than Identified Sustainability Information.
- Data and information outside the defined reporting period i.e. 1st April 2024 to 31st March 2025.
- Data and information relating to domestic branches, locations and operations of the Bank.
- The statements that describe expression of opinion, belief, aspiration, expectation, aim or future intentions provided by the Bank.





#### **Limited Assurance Conclusion**

Based on our limited review and procedures performed, nothing has come to our attention that causes us to believe that the select non-financial sustainability disclosures in the Company's Report are not properly prepared, in all material aspects, based on the GRI Standards 2021 and DJSI Guidance.

#### Restrictions on use

Our Limited assurance report has been prepared and addressed to the Board of Directors of the Company at the request of the Company solely to assist the Company in reporting on the Company's Sustainability performance and activities. Accordingly, we accept no liability to anyone, other than the Company. Our deliverables should not be used for any other purpose or by any person other than the addressees of our deliverables. The Firm neither accepts nor assumes any duty of care or liability for any other purpose or to any other party to whom our deliverables are shown or into whose hands it may come without our prior consent in writing.

For R.G.N Price & Co. Chartered Accountants FRN: 002785S

ADITYA KUMAR Digitally signed by ADITYA KUMAR SRINIVAS

SRINIVAS

Date: 2025.05.21 17:02:28

Aditya Kumar S +05'

Partner

Membership Number: 232444

Place: Chennai Date: 21st May 2025.

UDIN: 25232444BMOVTW7151

4

#### **Annexure 1: Scope, Boundary and Limitations**

The assurance scope encompasses the chosen non-financial sustainability data pertaining to the disclosures, which are aligned with the reference reporting criteria outlined in the table below.

### Reference reporting criteria - The GRI Standards 2021

Universal Standards

- GRI 3- Material Topics 2021
  - o 3-1 Process to determine material topics
  - o 3-2 List of Material Topics

#### Topic Standards

- GRI 302- Energy (2016)
  - o 302-4 Reduction of energy consumption
- GRI 305- Emissions (2016)
  - o 305-3 Other Indirect (Scope 3) GHG emissions
  - o 305-5 Reduction of GHG emissions
- GRI 404- Training and Education (2016)
  - o 404-1 Average hours of training per year per employee
  - o 404-2 Programs for upgrading employee skills and transition assistance programs
  - o 404-3 Percentage of employees receiving regular performance and career development reviews
- GRI 405- Diversity and Equal Opportunities (2016)
  - o 405-1- Diversity of governance bodies and employees
- GRI 406- Non-Discrimination (2016)
  - o 406-1 Incidents of discrimination and corrective actions taken
- GRI 413- Local Communities (2016)
  - o GRI 413-1 Operations with local community engagement, impact assessments, and development programs
- Gender pays Gap assessment as per DJSI guidance and GRI 405-2 (Ratio of Basic Salary and remuneration of women to men)

#### DJSI guidance (3.5.3 as per DJSI FY 2023)

• Absentee Rate as per DJSI guidance

The boundary of the assurance covers operations of State Bank of India across India covering only offices and 22,937 Branches.

The review of sustainability performance data was limited to the above locations only.

ADITYA KUMAR SRINIVAS Digitally signed by ADITYA KUMAR SRINIVAS Date: 2025.05.21 17:02:39 +05'30'

### GRI CONTENT INDEX



2025

FY 2024-25

For the Content Index – Essentials Service, GRI Services reviewed that the GRI content index has been presented in a way consistent with the requirements for reporting in accordance with the GRI Standards, and that the information in the index is clearly presented and accessible to the stakeholders.

				son for omission any)
GRI Standard	Disclosures	Page No.	Reason for omission	Explanation
	General di	isclosures		
	2-1 Organizational details	21, 22, 23	-	-
	2-2 Entities included in the organization's sustainability reporting	6	-	-
	2-3 Reporting period, frequency and contact point	6, 7, Back cover of the report	-	-
	2-4 Restatements of information	6	-	-
	2-5 External assurance	256-269	-	-
	2-6 Activities, value chain and other business relationships	22	-	-
	2-7 Employees	125		
	2-8 Workers who are not employees	125, 190, 191	-	-
GRI 2: General Disclosures	2-9 Governance structure and composition	43, 45-46	-	-
2021	2-10 Nomination and selection of the highest governance body	43	-	-
	2-11 Chair of the highest governance body	43	-	-
	2-12 Role of the highest governance body in overseeing the management of impacts	47-48	-	-
	2-13 Delegation of responsibility for managing impacts	47-48	-	-
	2-14 Role of the highest governance body in sustainability reporting	6	-	-
	2-15 Conflicts of interest	49, 208	-	-
	2-16 Communication of critical concerns	48, 64, 76, 77	-	-
	2-17 Collective knowledge of the highest governance body	138-140	-	-

				son for omission any)
GRI Standard	Disclosures	Page No.	Reason for omission	Explanation
	2-18 Evaluation of the performance of the highest governance body	44	-	-
	2-19 Remuneration policies	155, 196	-	-
	2-20 Process to determine remuneration	44		
	2-21 Annual total compensation ratio	227	-	-
	2-22 Statement on sustainable development strategy	12-19	-	-
	2-23 Policy commitments	50	-	-
	2-24 Embedding policy commitments	50	-	-
	2-25 Processes to remediate negative impacts	133, 155, 194- 196, 228, 252	-	-
	2-26 Mechanisms for seeking advice and raising concerns	133, 155, 194- 196, 228, 252	-	-
	2-27 Compliance with laws and regulations	48, 49	-	-
	2-28 Membership associations	245	-	-
	2-29 Approach to stakeholder engagement	62-68	-	-
	2-30 Collective bargaining agreements	127	-	-
	Materia	l topics		
GRI 3: Material	3-1 Process to determine material topics	68-69	-	-
Topics 2021	3-2 List of material topics	70-72		
	Brand Image an	ıd Managemer	nt	
	3-3 Management of material topics	74-87	-	-
GRI 417: Marketing and Labeling 2016	417-1 Requirements for product and service information and labeling	200	-	-
	417-2 Incidents of non- compliance concerning product and service information and labeling	252-254	-	-
	417-3 Incidents of non- compliance concerning marketing communications	252-254	-	-

271

				son for omission any)
GRI Standard	Disclosures	Page No.	Reason for omission	Explanation
	Economic Pe	erformance		
GRI 3: Material Topics 2021	3-3 Management of material topics	74-87	-	-
GRI 201:	201-1 Direct economic value generated and distributed	91	-	-
Economic Performance 2016	201-3 Defined benefit plan obligations and other retirement plans	128	-	-
	201-4 Financial assistance received from government	92	-	-
	Climate	Action		
GRI 3: Material Topics 2021	3-3 Management of material topics	74-87	-	-
GRI 201: Economic Performance 2016	201-2 Financial implications and other risks and opportunities due to climate change	58, 59	-	-
	305-1 Direct (Scope 1) GHG emissions	116-118	-	-
	305-2 Energy indirect (Scope 2) GHG emissions	116-118	-	-
	305-3 Other indirect (Scope 3) GHG emissions	117, 118	-	-
001705	305-4 GHG emissions intensity	116, 235	-	-
GRI 305: Emissions 2016	305-5 Reduction of GHG emissions	115, 118	-	-
	305-6 Emissions of ozone- depleting substances (ODS)	-	Not applicable	SBI's operations does not have significant material emissions due to the nature of the industry
	305-7 Nitrogen oxides (NOx), sulfur oxides (SOx), and other significant air emissions	-	Not applicable	SBI's operations does not have significant material emissions due to the nature of the industry

				son for omission any)
GRI Standard	Disclosures	Page No.	Reason for omission	Explanation
	Corporate Govern	nance and Eth	ics	
GRI 3: Material Topics 2021	3-3 Management of material topics	74-87	-	-
GRI 206: Anti- competitive Behavior 2016	206-1 Legal actions for anti- competitive behavior, anti- trust, and monopoly practices	245	-	-
GRI 406: Non- discrimination 2016	406-1 Incidents of discrimination and corrective actions taken	228	-	-
GRI 407: Freedom of Association and Collective Bargaining 2016	407-1 Operations and suppliers in which the right to freedom of association and collective bargaining may be at risk	127	-	-
GRI 408: Child Labor 2016	408-1 Operations and suppliers at significant risk for incidents of child labor	127, 230, 231	-	-
GRI 409: Forced or Compulsory Labor 2016	409-1 Operations and suppliers at significant risk for incidents of forced or compulsory labor	127, 230, 231	-	-
GRI 415: Public Policy 2016	415-1 Political contributions	53	-	-
	Customer Satisfact	ion and Exper	ience	
GRI 3: Material Topics 2021	3-3 Management of material topics	74-87	-	-
GRI 416: Customer Health and Safety 2016	416-1 Assessment of the health and safety impacts of product and service categories	-	Not applicable	SBI's operations does not have significant material emissions due to the nature of the industry
33.33	416-2 Incidents of non- compliance concerning the health and safety impacts of products and services	252, 253	-	-
	Data Security and	Customer Pri	vacy	
GRI 3: Material Topics 2021	3-3 Management of material topics	74-87	-	-
GRI 418: Customer Privacy 2016	418-1 Substantiated complaints concerning breaches of customer privacy and losses of customer data	154, 253	-	-

FY 2024-25

				son for omission any)
GRI Standard	Disclosures	Page No.	Reason for omission	Explanation
	Digital Le	eadership		
GRI 3: Material Topics 2021	3-3 Management of material topics	74-87	-	-
	Employee E	ngagement		
GRI 3: Material Topics 2021	3-3 Management of material topics	74-87	-	-
GBI 202 <sup>.</sup>	202-1 Ratios of standard entry level wage by gender compared to local minimum wage	226, 227	-	-
GRI 202: Market Presence 2016	202-2 Proportion of senior management hired from the local community	-	Not applicable	Most of our senior management i hired from the country of operations
	403-1 Occupational health and safety management system	132, 133	-	-
	403-2 Hazard identification, risk assessment, and incident investigation	132, 133	-	-
GRI 403:	403-3 Occupational health services	132, 133	-	-
Occupational Health and Safety 2018	403-4 Worker participation, consultation, and communication on occupational health and safety	-	Not applicable	SBI does not employ workers in its organisation
	403-5 Worker training on occupational health and safety	132, 133	-	-
	403-6 Promotion of worker health	-	Not applicable	SBI does not employ workers in its organisation
	403-7 Prevention and mitigation of occupational health and safety impacts directly linked by business relationships	132, 133	-	-
	403-8 Workers covered by an occupational health and safety management system	132, 133	-	-
	403-9 Work-related injuries	217	-	-
	403-10 Work-related ill health	217	-	_

		Remarks or reason for omis (if any)		
GRI Standard	Disclosures	Page No.	Reason for omission	Explanation
GRI 404: Training and Education 2016	404-1 Average hours of training per year per employee	136	-	-
	404-2 Programs for upgrading employee skills and transition assistance programs	134, 135	-	-
	404-3 Percentage of employees receiving regular performance and career development reviews	216	-	-
GRI 405: Diversity and Equal Opportunity 2016	405-1 Diversity of governance bodies and employees	125-127	-	-
	405-2 Ratio of basic salary and remuneration of women to men	227	-	-
	Financial Inclusion and Co	ommunity dev	velopment	
GRI 3: Material Topics 2021	3-3 Management of material topics	74-87	-	-
GRI 413: Local Communities 2016	413-1 Operations with local community engagement, impact assessments, and development programs	170-186	-	-
	413-2 Operations with significant actual and potential negative impacts on local communities	167-171, 186	-	-
	Natural Resource	e Managemer	nt	
GRI 3: Material Topics 2021	3-3 Management of material topics	74-87	-	-

				son for omission any)
GRI Standard	Disclosures	Page No.	Reason for omission	Explanation
	302-1 Energy consumption within the organization	113-115	-	-
	302-2 Energy consumption outside of the organization	113-115	-	-
	302-3 Energy intensity	113-115	-	-
GRI 302: Energy 2016	302-4 Reduction of energy consumption	113-115	-	-
Energy Zoro	302-5 Reductions in energy requirements of products and services	-	Not applicable	SBI's products and services do not result in energy consumption during use phase
	303-1 Interactions with water as a shared resource	-	Not applicable	SBI's operations do not have significant impact on water resources
GRI 303: Water and Effluents 2018	303-2 Management of water discharge-related impacts	-	Not applicable	SBI's operations do not have significant water-discharge and related impact
	303-3 Water withdrawal	122	-	-
	303-4 Water discharge	233, 234	-	-
	303-5 Water consumption	122	-	-
GRI 304: Biodiversity, 2016	304-1 Operational sites owned, leased, managed in, or adjacent to, protected areas and areas of high biodiversity value outside protected areas	123	-	-
	304-2 Significant impacts of activities, products and services on biodiversity	123	-	-
	304-3 Habitats protected or restored	123	-	-
	304-4 IUCN Red List species and national conservation list species with habitats in areas affected by operations	123	-	-

				son for omission any)
GRI Standard	Disclosures	Page No.	Reason for omission	Explanation
GRI 306: Waste 2020	306-1 Waste generation and significant waste-related impacts	122, 123	-	-
	306-2 Management of significant waste-related impacts	122, 123	-	-
	306-3 Waste generated	122, 123	-	-
	306-4 Waste diverted from disposal	122, 123	-	-
	306-5 Waste directed to disposal	122, 123	-	-
	Product Innovation	with ESG Im	oact	
GRI 3: Material Topics 2021	3-3 Management of material topics	74-87	-	-
	Regulatory (	Compliance		
GRI 3: Material Topics 2021	3-3 Management of material topics	74-87	-	-
GRI 205: Anti- corruption 2016	205-1 Operations assessed for risks related to corruption	48-50	-	-
	205-2 Communication and training about anti-corruption policies and procedures	135	-	-
	205-3 Confirmed incidents of corruption and actions taken	206	-	-
	Sustainable Bus	siness Strateg	у	
GRI 3: Material Topics 2021	3-3 Management of material topics	74-87	-	-
GRI 203: Indirect Economic Impacts 2016	203-1 Infrastructure investments and services supported	166, 171-175	-	-
	203-2 Significant indirect economic impacts	170-171	-	-
GRI 2: General Disclosures 2021	2-12 Role of the highest governance body in overseeing the management of impacts	47, 48	-	-
-	2-22 Statement on sustainable development strategy	12-19	-	-
		d Succession	DI:-	

FY 2024-25

				son for omissio any)
GRI Standard	Disclosures	Page No.	Reason for omission	Explanation
GRI 3: Material Topics 2021	3-3 Management of material topics	74-87	-	-
GRI 401: Employment 2016	401-1 New employee hires and employee turnover	126	-	-
	401-2 Benefits provided to full- time employees that are not provided to temporary or part- time employees	128, 213	-	-
	401-3 Parental leave	128, 212	-	-
	404-1 Average hours of training per year per employee	136, 137	-	-
GRI 404: Training and	404-2 Programs for upgrading employee skills and transition assistance programs	134, 135	-	-
Education 2016	404-3 Percentage of employees receiving regular performance and career development reviews	216	-	-
GRI 405: Diversity	405-1 Diversity of governance bodies and employees	125, 127	-	-
and Equal Opportunity 2016	405-2 Ratio of basic salary and remuneration of women to men	227	-	-
	Training, Leadership an	d Succession	Planning	
GRI 3: Material Topics 2021	3-3 Management of material topics	74-87	-	-
	401-1 New employee hires and employee turnover	125	-	-
GRI 401: Employment 2016	401-2 Benefits provided to full- time employees that are not provided to temporary or part- time employees	128	-	-
	401-3 Parental leave	213	-	-
GRI 404: Training and Education 2016	404-1 Average hours of training per year per employee	136, 137	-	-
	404-2 Programs for upgrading employee skills and transition assistance programs	134, 135	-	-

				son for omission any)
GRI Standard	Disclosures	Page No.	Reason for omission	Explanation
	404-3 Percentage of employees receiving regular performance and career development reviews	216	-	-
GRI 405: Diversity and Equal Opportunity 2016	405-1 Diversity of governance bodies and employees	125, 126	-	-
	405-2 Ratio of basic salary and remuneration of women to men	227	-	-
	Value Chain M	lanagement		
GRI 3: Material Topics 2021	3-3 Management of material topics	74-87		
GRI 204: Procurement Practices 2016	204-1 Proportion of spending on local suppliers	246		
GRI 308: Supplier	308-1 New suppliers that were screened using environmental criteria	209		
Environmental Assessment 2016	308-2 Negative environmental impacts in the supply chain and actions taken	-	Not applicable	No concerns identified in the supply chain
GRI 414:	414-1 New suppliers that were screened using social criteria	209		
Supplier Social Assessment 2016	414-2 Negative social impacts in the supply chain and actions taken	-	Not applicable	No concerns identified in the supply chain

Sustainability Report FY 2024-7

# TCFD CONTENT INDEX

TCFD Recommendations	Recommended Disclosures	Page No
Governance		
Disclose the organization's governance	a) Describe the organization's governance around climate related risks and opportunities.	47
around climate-related risks and opportunities.	b) Describe management's role in assessing and managing climate-related risks and opportunities.	47, 48
Strategy		
Disclose the actual and potential impacts of climate related risks and	a) Describe the climate-related risks and opportunities the organization has identified over the short, medium, and long term.	58-59
opportunities on the organization's businesses, strategy, and financial planning where such information is material	b) Describe the impact of climate-related risks and opportunities on the organization's businesses, strategy, and financial planning.	58, 59, 111, 121
Risk Management		
	a) Describe the organization's processes for identifying and assessing climate-related risks.	
Disclose how the organization identifies, assesses, and manages	b) Describe the organization's processes for managing climate related risks.	58, 59
climate-related risks.	c) Describe how processes for identifying, assessing, and managing climate-related risks are integrated into the organization's overall risk management.	
Metrics and Targets		
Disclose the metrics and targets used to assess	a) Disclose Scope 1, Scope 2 and, if appropriate, Scope 3 greenhouse gas (GHG) emissions and the related risks	116-121
and manage relevant climate related risks and opportunities where such information is material	b) Describe the targets used by the organization to manage climate-related risks and opportunities and performance against targets.	58, 59, 74, 75, 111

Y 2024-25 Sustainability Report

# SASB CONTENT INDEX

Disclosure	Disclosure No.	Metric	Page No
	FN-CB-230a.1.	1) Number of data breaches,	254
Data Security		2) percentage involving personally identifiable information (PII),	254
Data Security		3) number of account holders affected	254
	FN-CB-230a.2.	Description of approach to identifying and addressing data security risks	101, 102
	FN-CB-240a.1.	(1) (1) Number and (2) amount of loans outstanding qualified to programs designed to promote small business and community development	162, 166, 167
Financial Inclusion and Capacity	FN-CB-240a.2.	(1) Number and (2) amount of past due and nonaccrual loans qualified to programs designed to promote small business and community development	162, 166, 167
building	FN-CB-240a.3.	Number of no-cost retail checking accounts provided to previously unbanked or underbanked customers	163-166
	FN-CB-240a.4.	Number of participants in financial literacy initiatives for unbanked, underbanked, or underserved customers	168
Incorporation of Environment, Social and Governance factors in Credit Analysis	FN-CB-410a.2.	Description of approach to incorporation of environmental, social and governance (ESG) factors in credit analysis	30
	FN-CB-410b.1.	Absolute gross financed emissions, disaggregated by (1) Scope 1, (2) Scope 2 and (3) Scope 3	Not estimated
Financed Emissions	FN-CB-410b.2.	Gross exposure for each industry by asset class	Not estimated
EIIIISSIOIIS	FN-CB-410b.3.	Percentage of gross exposure included in the financed emissions calculation	Not estimated
	FN-CB-410b.4.	Description of the methodology used to calculate financed emissions	Not estimated
Business Ethics	FN-CB-510a.2.	Description of whistleblower policies and procedures	199
Systematic Risk Management	FN-CB-550a.2.	Description of approach to incorporation of results of mandatory and voluntary stress tests into capital adequacy planning, long-term corporate strategy, and other business activities	57, 58

# GLOSSARY OF ABBREVIATIONS

ACB	Audit Committee of the Board
ACE	Achievement, Celebration and
	Empowerment
ADB	Asian Development Bank
ADP	Aspirational District Programme
ADWM	Automated Deposit cum Withdrawal Machine
AFC	Automated Fare Collection
AFFDF	Armed Forces Flag Day Fund
AGL	Agri Gold Loan
ALIMCO	Artificial Limbs Manufacturing Corporation of India
AML	Anti-Money Laundering
AO	Application/Asset Owner
AOF	Account Opening Form
APLMA	Asia Pacific Loan Market Association
APMAS	Andhra Pradesh Mahila Abhivruddhi Society
APY	Atal Pension Yojna
ATI	Apex Training Institute
ATI	Administrative Training Institute
ATM	Automated Teller Machine
ВС	Business Correspondent
BC&OR	Business Continuity and Operational Resilience
BCMS	Business Continuity Management System
BCSBI	The Banking Codes and Standards Board of India
BLS	Basic Life Support
BRE	Business Rule Engine
BRSR	Business Responsibility and
	Sustainability Reporting
BSBD	Basic Saving Bank Deposit
BSE	Bombay Stock Exchange
CAG	Corporate Accounts Group
CAM	Compliance Awareness Meeting
CCG	Commercial Clients Group
CCL	Centre for Creative Leadership
CCO	Chief Credit Officer
CCRC	Customer Communication and Response Committee
CCRMC	Climate Change Risk Management Committee
CCSC	Corporate Centre Sustainability Committee
CDK	Cheque Deposit Kiosk

10110	
CDMS	Centralized Dispensary Managemen System
CDS	Career Development System
CEET	Centre for Excellence in Energy and
	Telecommunication
CEP	Cash Efficiency Project
CERT-SBI	Computer Emergency Response Team – SBI
CES	Customer Effort Score
CFCFRMS	Citizens Financial Cyber Fraud Reporting and Management System
CFL	Centres for Financial Literacy
CFU	Climate Finance Unit
CIC	Credit Information Companies
CISO	Chief Information Security Officer
CLO	Chief Liaison Officer
CMP	Cash Management Products
CMSTEI	Chief Minister's Programme for Schedule Tribes under
	Entrepreneurship Innovation
CoE	Centre of Excellence
CPC	Centralized Processing Cell
CPR	Cardio-Pulmonary Resuscitation
CRCF	Customer Request Complaint Form
CRFC	Customer Request and Complaint Form
CRM	Customer Relationship Managemen
CRMC	Credit Risk Management Committee
CRO	Chief Risk Officer
CSAT	Customer Satisfaction Score
CSAT	Customer Satisfaction Score
CSC	Circle Sustainability Committee
CSCB	Customer Service Committee of the Board
CSDB	Case Study Discussion Board
CSIRT	Computer Security Incident Response Team
CSO	Chief Sustainability Officer
CSP	Customer Service Point
CSP	Corporate Salary Package
CSR	Corporate Social Responsibility
CSRM	Corporate Salary Relationship Manager
CTC	Cost to Company
CVC	Central Vigilance Commission
CVO	Chief Vigilance Officer
DA	Dearness Allowance
DBT	Direct Benefits Transfer
	···

DEI	Diversity, Equity and Inclusion	
DFIs	Development Financial Institutions	
DGM	Deputy General Manager	
DICCI	Dalit Indian Chamber of Commerce and Industry	
DISCOM	Distribution Company	
DLT	Distributed Ledger Technology	
DMD	Deputy Managing Director	
DNV	Det Norske Veritas	
DPDA	Digital Personal Data Protection Act	
DPMS	Disciplinary Proceedings Management System	
DQI	Data Quality Index	
DRP	Disaster Recovery Planning	
D-SIB	Domestic-Systematically Important Bank	
EASE	Enhanced Access and Services Excellence	
eBG	Electronic Bank Guarantee	
EBITDA	Earnings Before Interest, Taxes,	
	Depreciation, and Amortization	
ECB	External Commercial Borrowing	
ECCB	Executive Committee of the Central Board	
ECCB	Executive Committee of the Central Board	
ECCCs	Establishment of Early Childhood Care Centres	
EGRMC	Enterprise and Group Risk Management Committee	
EGV	E-gift Voucher	
ERM	Enterprise Risk Management	
ERMC	Enterprise & Group Risk	
	Management Committee	
ESG	Environmental, Social and Governance	
ETB	Existing to Bank	
EWS	Economically Weaker Sections	
FCDO	Foreign Common Development Office	
FEMA	Foreign Exchange Management Act	
FIRST	Foundation for Innovation & Research in Science & Technology	
FO	Foreign Office	
FOS	Feet-on-Street	
FPO	Farmer Producer Organisation	
GBU	Government Business Unit	
GCC	Green Channel Counter	
GDR	Global Depository Receipt	
GHG	Greenhouse Gas	
	5.5511110430 045	

GM	Global Markets
GM	General Manager
GMB	Google My Business
Gol	Government of India
GPAI	Group Personal Accident Insurance
GRI	Global Reporting Initiative
GWP	Global Warming Potential
HRMS	Human Resource Management System
IAD	Internal Audit Department
IBA	Indian Banking Association
IBG	International Banking Group
ICAAP	Internal Capital Adequacy Assessment Process
ICE	Internal Combustion Engine
ICMA	International Capital Market
	Association
IEHRT	Internal Ethical & Hacking Red Team
IFRS	International Financial Reporting Standards
IFSCA	International Financial Services
IGBC	Centres Authority
	Indian Green Building Council
IIA	Institute of Internal Auditors
IRRBB	Interest Rate Risk in the Banking Book
IS	Information Security
ISD	Information Security Department
ISMS	Information Security Management System
iTRAMS	Intranet-based Training Management System
IUCN	International Union for Conservation of Nature
JAWS	Job Access with Speech
JV	Joint Venture
KaaS	KYC as a Service
KCC	Kisan Credit Card
KPIs	Key Performance Indicators
KRA	Key Result Area
KYC	Know Your Customer
LCF	Lighthouse Communities
LCI	Foundation
LEAD	Leveraging Efficient Administrative Design
LEAP	Leveraging Engagement & Achieving Persistently
LeMS	Learning Management System
LHOS	Local Head Offices
LMA	Loan Market Association
	Zour market Abbotiation

LoCs	Lines of Credit
LOD	Line of Defence
LSTA	Loan Syndications and Trading Association
MDBs	Multilateral Development Banks
MHA	Ministry of Home Affairs
ML	Machine Learning
MoU	Memorandum of Understanding
MRMC	Market Risk Management
	Committee
MSEDCL	Mumbai State Electricity Distribution Company Ltd.
MSME	Micro, Small, and Medium Enterprises
MVDA	Mathura Vrindavan Development Authority
NCRP	National Crime Reporting Portal
NGRBC	National Guidelines on Responsible Business Conduct
NIMHANS	National Institute of Mental Health and Neuro Sciences
NOC	Network Operations Centre
NPS	Net Promoter Score
NPS	New Pension Scheme
NRC	Nomination and Remuneration
	Committee
NRI	Non-Residential Indian
NRLM	National Rural Livelihood Mission
NSE	National Stock Exchange
NSRCEL	Nadathur S Raghavan Centre for
	Entrepreneurial Learning
NTB	New to Bank
NTFP	Non-Timber Forest Products
OBC	Other Backward Class
OCB	Overseas Corporate Body
ORMC	Operational Risk Management Committee
OTP	One-Time Password
PABL	Pre-Approved Business Loans
PABL	Pre-approved Business Loan
PAC	Precision Air Conditioning
PAT	Profit after Tax
PCAF	Partnership for Carbon Accounting Financials
PCI DSS	Payment Card Industry Data Security Standard
PF	Provident Fund
PF&S	Project Finance and Structuring
PF&SSBU	Project Finance and Structuring
	Strategic Business Unit

PFRDA	Pension Fund Regulatory and Development Authority
PHC	Primary Health Center
PLI	Performance-linked Incentive
PM	Pradhan Mantri Street Vendor's
SVANidhi	Atma Nirbhar Nidhi
PMJJBY	Pradhan Mantri Jeevan Jyoti Bima Yojana
PMMY	Pradhan Mantri Mudra Yojana
PMSBY	Pradhan Mantri Suraksha Bima Yojana
PMSBY	Pradhan Mantri Suraksha Bima Yojana
POD	Proof of Delivery
POSH	Prevention of Sexual Harassment
PPA	Power Purchase Agreement
PV	Photovoltaic
PwBD	Persons with Benchmark Disabilities
PwD	People with Disabilities
QMS	Queue Management System
RACC	Retail Asset Credit Centre
RACPC	Retail Asset Central Processing Centre
RAROC	Risk-Adjusted Return on Capital
RB&O	Retail Business and Operations
RBI	Reserve Bank of India
RCSE	Rajasthan Council for School Education
REC	Renewable Energy Certificate
REPP	Renewable Energy-based Power Plant
RESTI	Rural Self-employment Training Institute
RFIA	Risk Focused Internal Audit
RMCB	Risk Management Committee of the Board
RoA	Return on Asset
ROC	Resiliency Operations Centre
RoE	Return on Equity
RTA	Registrar & Transfer Agent
RUSU	Rural and Semi-urban
SASB	Sustainability Accounting Standards Board
SATAT	Sustainable Alternative Towards Affordable Transportation
SBIIT	State Bank Institute of Innovation & Technology
SBILD	State Bank Institute of Learning and Development
SBSOC	State Bank Security Operations

SC	Scheduled Caste
SCBMF	Special Committee of the Board for Monitoring of Large Value Frauds
SEBI	The Securities and Exchange Board of India
SEED	Society for Socio Economic & Ecological Development
SEO	Search Engine Optimisation
SHG	Self Help Group
SLB	Sustainability-Linked Bond
SLL	Sustainability-Linked Loan
SMEs	Small and Medium Enterprises
SOC	Security Operations Centre
SPT	Sustainability Performance Target
SRC	Stakeholders Relationship Committee
SSAIT	Sanjeeva Singh Archery Institute Trust
STEPS	Service, Transparency, Ethics, Politeness & Sustainability
	<u> </u>

STP	Specialized Training Programme
STP	Sewage Treatment Plant
SVICCAR	Sri Venkateswara Institute of Cancer Care & Advanced Research
TCFD	Task Force on Climate-related Financial Disclosures
TMG	Treasury Management Group
TTR	Transition to Retirement
UEDT	Unauthorized Electronic Debit Transaction
UN SDGs	United Nations Sustainable Development Goals
UPSs	Uninterrupted Power Supply
VAW	Vigilance Awareness Week
V-CIP	Video-based Customer Identification Process
VMS	Voluntary Medicare Society
VPS	Vendor Portal System
WASH	Water, Sanitation & Hygiene
YSSACT	Yugrishi Shriram Sharma Acharya Charitable Trust

NOTES NOTES

# NOTES



#### **State Bank Bhavan**

Madam Cama Road Mumbai 400021

Contact person: Ms. Shalini Srivastava +91-022-69940106

This Report is printed on environment-friendly paper

#### Annexure A

### List of Changes in Submitted BRSR XBRL Format for FY 2025

### 1.General Disclosures: Data on Differently Abled Employees

### Reported Data for FY 2024-25

S.	Particulars	Total	Male	)	Female		
No		(A)	No. (B)	% (B / A)	No. (C)	% (C / A)	
DIFFERENTLY ABLED EMPLOYEES							
1.	Permanent (D)	10331	5806	56.20%	4525	43.80%	
2.	Other than Permanent (E)	50	25	50.00%	25	50.00%	
3.	Total differently abled employees (D + E)	10381	5831	56.17%	4550	43.83%	

### Revised Data for FY 2024-25

S.	Particulars	Total	Male			
No		(A)			Female	
			No. (B)	% (B / A)	No. (C)	% (C /
					1	A)
	DIFFE	RENTLY	ABLED EMP	LOYEES		
1.	Permanent (D)	5806	4525	77.93%	1281	22.06%
2.	Other than	25	25	100.00%	0	0.00%
	Permanent (E)					
3.	Total differently	5831	4550	78.03%	1281	21.96%
	abled employees		-			
(D + E)						

### 2. Transparency and Disclosures Compliances

### Reported Data for FY 2024-25

Stakeh older nce group from ssal (If Yes, then provide web-link for grievance redress policy)	Numb er of compl aints	er of	Rem	Numb er of compl aints	er of	Rem	
-----------------------------------------------------------------------------------------------	---------------------------------	-------	-----	---------------------------------	-------	-----	--





whom compl aint is receiv ed	Mecha nism in Place (Yes/N o/NA)		filed durin g the year (FY 2024- 25)	pendi ng resolu tion at close of the year (FY 2024- 25)		filed durin g the year (FY 2023- 24)	pendi ng resolu tion at close of the year (FY 2023- 24)	
Shareh olders	Yes	https://bank.sbi/web/i nvestorrelations/ share-holder-bond- holder information investor.seva@sbi.co .in	314	0	nil	0	0	nil

Revised Data for FY 2024-25

Stakeh older group from whom compl aint is receiv ed	Grieva nce Redre ssal Mecha nism in Place (Yes/N o/NA)	(If Yes, then provide web-link for grievance redress policy)	Numb er of compl aints filed durin g the year (FY 2024- 25)	Numb er of compl aints pendi ng resolu tion at close of the year (FY 2024- 25)	Rem	Numb er of compl aints filed durin g the year (FY 2023- 24)	Numb er of compl aints pendi ng resolu tion at close of the year (FY 2023- 24)	Rem
Shareh olders	Yes	https://bank.sbi/web/i nvestorrelations/ share-holder-bond- holder information	314	0	nil	349	O GOLDEN	nil

investor.seva@sbi.co			
.in			

### 3.Details of safety related incidents

### Reported Data for FY 2023-24

No. of fatalities	Employees	0	0
	Workers	0	0

#### Revised Data for FY 2023-24

o. of fatalities	Employees	0	1
	Workers	0	0

# 4.PRINCIPLE 6: Businesses should respect and make efforts to protect and restore the environment

### Reported Data for FY 2024-25 and FY 2023-24

	Units	FY 2024-25	FY 2023-24
Energy intensity per rupee of turnover adjusted for Purchasing Power Parity (PPP) (Total energy consumed / Revenue from operations adjusted for PPP)	Gigajoule (GJ) / Rs.	18.14	17.35
Water intensity per rupee of turnover adjusted for Purchasing Power Parity (PPP) (Total water consumption / Revenue from operations adjusted for PPP)	KI/Rs	6.73	12.24





Total Scope 1 and Scope 2 emission intensity per rupee of turnover adjusted for Purchasing Power Parity (PPP) (Total Scope 1 and Scope 2 GHG emissions / Revenue from operations adjusted for PPP)	tCO2e / Rs.	3.03	3.37
Waste intensity per rupee of turnover adjusted for Purchasing Power Parity (PPP) (Total waste generated / Revenue from operations adjusted for PPP)	Kg/Rs	0.021	0.016

### Revised Data for FY 2024-25 and FY 2023-24

	Units	FY 2024-25	FY 2023-24
Energy intensity per rupee of turnover adjusted for Purchasing Power Parity (PPP) (Total energy consumed / Revenue from operations adjusted for PPP)	Gigajoule (GJ) / Rs.	0.00001814	0.00001735
Water intensity per rupee of turnover adjusted for Purchasing Power Parity (PPP) (Total water consumption / Revenue from operations adjusted for PPP)	KL/Rs	0.00000673	0.00001223
Total Scope 1 and Scope 2 emission intensity per rupee of turnover adjusted for Purchasing Power Parity (PPP) (Total Scope 1 and Scope 2 GHG emissions / Revenue from operations adjusted for PPP)	tCO2e / Rs.	0.00000303	0.00000337

Waste intensity per rupee	Kg/Rs	0.000000021	0.000000029
of turnover adjusted for			
Purchasing Power Parity			
(PPP) (Total waste			
generated / Revenue			
from operations adjusted		*	
for PPP)			

# 5. For each category of waste generated, total waste disposed by nature of disposal method (in metric tonnes)

### Category of waste (in Kgs)

### Reported Data

	FY 2023-24	
Incineration	2.00	
Landfilling	2813.47	
Other disposal operations	154.71	<u> </u>
Total	2970.18	

#### **Revised Data**

	FY 2023-24	
Incineration	2.00	2
Landfilling	4123.07	
Other disposal operations	339.15	
Total	4464.22	

### 6. Total Scope 3 emissions per rupee of turnover

### Reported data

	Unit	FY (2024-25)	PY (2023-24)
Total Scope 3 emissions per rupee of turnover	tCO2e / Rs.	0.10	0.09

#### Revised Data

	Unit	FY (2024-25)	PY (2023-24)
Total Scope 3	tCO2e / Rs.	0.00000010	0.000000009
emissions per rupee			
of turnover		6	



			The state of the s	ANNEXURE B
S.No.	Page Number (Spread View has been considered	Section in Report	Sub Section before making the changes	Sub Section after making the changes
1	5	Table of Contents	Assurance Statement of GRI and DJSI Indicators	Assurance Statement of GRI and DJSI Disclosures
2	6	About the Report	Global Reporting Initiative (GRI) Universal Standards 2021	GRI Sustainability Reporting Standards
3	12	Leadership Insights	Global Reporting Initiative (GRI)	GRI Sustainability Reporting Standards
4	68	Approach & methodology of materiality assessment conducted by the Bank	GRI Universal Standards, 2021.	GRI Sustainability Reporting Standards
5	70	Table below materiality matrix	Linkage with GRI Standards	Linkage with GRI Standards and disclosures
6	70	Table below materiality matrix	GRI 201: Economic Performance	GRI 201: Economic Performance, 2016
7	70	Table below materiality matrix	Customer Satisfaction	Customer Satisfaction and Experience
8	71	Table below materiality matrix - Sustainable Business Strategy	GRI 2-12: Role of the Highest Governance Body in Overseeing the Management Impacts GRI 2-22: Statement on Sustainable Development Strategy	GRI 2: General Disclosures 2021  - GRI 2-12: Role of the Highest Governance Body in Overseeing the Management Impacts - GRI 2-22: Statement on Sustainable Development Strategy
9	71	Table below materiality matrix	Linkage with GRI Standards	Linkage with GRI Standards and disclosures
10	72	Table below materiality matrix Training, Leadership Development, and Succession Planning	Training, Leadership Development, and Succession Planning	Training, Leadership, and Succession Planning
11	263	Assurance Statement	ASSURANCE STATEMENT OF GRI AND DJSI INDICATORS	ASSURANCE STATEMENT OF GRI AND DJSI DISCLOSURES
12	268	GRI Content Index	-	GRI Logo has been added on the top right corner of the GRI Content Index Table
13	268	GRI Content Index	-	Below mentioned text has been added at the start of the GRI CONTENT INDEX TABLE  For the Content Index — Essentials Service, GRI Services reviewed that the GRI content index has been presented in a way consistent with the requirements for reporting in accordance with the GRI Standards, and that the information in the index is clearly presented and accessible to the stakeholders.
14	272	GRI Content Index - Digital Leadership	-	Below mentioned text has been removed :  Non GRI - Material Topic Digital Products and Offerings
15	274	GRI Content Index	GRI 304: Biodiversity	GRI 304: Biodiversity, 2016
16	275	GRI Content Index - Product Innovation and ESG Impact	-	Below mentioned text has been removed :  Non-Material Topic Responsible Banking

